We are IntechOpen, the world's leading publisher of Open Access books Built by scientists, for scientists



186,000

200M



Our authors are among the

TOP 1% most cited scientists





WEB OF SCIENCE

Selection of our books indexed in the Book Citation Index in Web of Science™ Core Collection (BKCI)

# Interested in publishing with us? Contact book.department@intechopen.com

Numbers displayed above are based on latest data collected. For more information visit www.intechopen.com



## **Ionic Liquids in Separation Techniques**

Jolanta Flieger and Anna Czajkowska-Żelazko Medical University of Lublin Poland

## 1. Introduction

Recently, ionic liquids (ILs) have gained in popularity as unique solvents in different areas of separation techniques. Owing to tunable properties which can be selected by choosing appropriate cationic or anionic constituents, they can be applied in chromatographic and electro-chromatographic methods as mobile phase or stationary phase modifiers or in sample preparations processes as new extraction solvents. Their advantageous properties, from the point of view of separation mechanisms, such as good thermal stability, good extractability for various organic and inorganic ions and the possibility of choosing the optimal viscosity and miscibility with either water or organic solvents make this class of compounds an attractive alternative to classical organic solvents. Furthermore, replacing organic solvents with ILs appears to be much safer for environment regarding the nonflammable and non-volatile nature of these compounds.

This review focuses on applications of ILs in separation techniques: extraction, capillary electrophoresis (CE) and liquid chromatography (LC). So far many studies have been published on the applications of ILs in different separation processes and their number is still growing and attracting great attention. With no doubt, this is connected with huge number of ILs consisting of numerous combinations of various bulky, nonsymmetrical organic cations and inorganic or organic anions. It seems to be obvious that new possibilities of ILs applications will also be discovered in future.

ILs in the form of molten stearates of transition metals were applied firstly in gas chromatography as new liquid stationary phases by Baber et al. (Barber et al., 1959), but since alkylimidazolium-based ILs were introduced for modification of silica capillaries, GC systems have been achieving satisfactory efficiency (Armstrong et al., 1999; Berthod et al., 2001; Anderson & Armstrong, 2003).

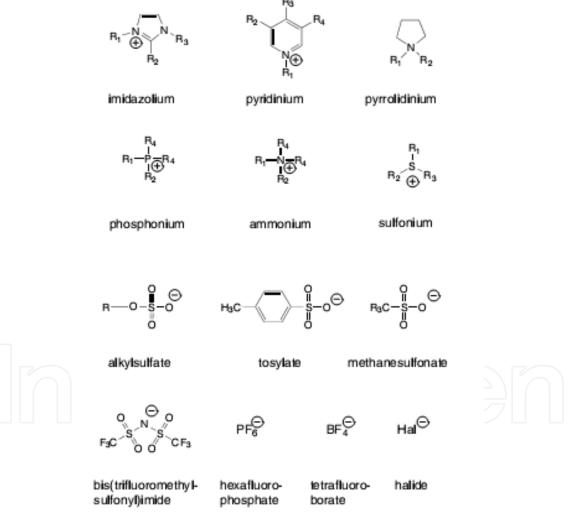
In liquid chromatography: either thin layer chromatography (TLC) or high performance liquid chromatography (HPLC), ILs are applied as mobile phase additives as they seem too viscous and non-transparent to UV light to be used as pure solvents. In diluted form, mixed with other low viscosity solvents, they revealed their dual nature responsible for unusual selectivity towards ionic and nonionic analytes. Among the whole group only pyridinium and imidazolium hexafluorophosphates or tetrafluoroborates in reversed-phase chromatographic systems are the most commonly applied for this purpose.

ILs have been used also in capillary electrophoresis (CE) for modification of running buffer and for dynamic coating or covalent attachment to the capillary walls. The main aim of this modification is reverse the electroosmotic flow (EOF) provoked by silanol groups on the inner surface of silica capillaries. It's worth noting that many reviews devoted to application of ILs in separation techniques systematically appear in the scientific literature (Buszewski & Studzińska, 2008; Marszałł & Kaliszan, 2007; Berthod et al., 2008; Sun & Armstrong, 2010; Han & Row, 2010).

This review focuses on experiments conducted by our group (Flieger, 2006; Flieger, 2009; Flieger & Czajkowska-Żelazko 2011a; Flieger & Czajkowska-Żelazko 2011b; Flieger & Czajkowska-Żelazko 2011c) and described in the literature by others.

## 2. Physicochemical properties

Physicochemical properties and solvation characteristics are useful for choosing appropriate ILs as solvents for extraction or chromatographic methods. Examples for typical cations and anions of ILs used in separation techniques are presented below (sigma-aldrich.com / chemicalsynthesis):



ILs belong to salt-like materials which are liquid below 100°C and even below room temperature (RTIL-room temperature ionic liquids). The most characteristic properties of ILs cover good termal stability over the wide range of temperatures 300-400°C, good electric conductivity enabling their application in electro-migration techniques and low vapor pressure; owing to this they are less air-polluting than common organic solvents. The solvent properties of ionic liquids are also interesting. The densities and viscosities of ILs are

generally greater than those of conventional solvents indicating their usefulness in gas chromatography as stationary phase modifiers. On the other hand, they have an extended range of solubility either in polar or non polar solvents, so they could be used in separation techniques including different extraction techniques and as mobile and stationary phase modifiers in liquid chromatography and capillary electrophoresis.

#### 2.1 Solvatochromic parameters

The polarity of ILs can be compared by the use of empirical scales. The most widely applied scale has been based on changes in the charge transfer  $\pi$ - $\pi$ \* absorption band for the betaine dye, 2,6-diphenyl-4-(2,4,6-t triphenylpyridinium-1-yl) phenolate also known as Reichardt's dye (Dimroth et al., 1963). The E<sub>T</sub>(30) value describing solvent polarity is calculated on the basis of the following equation:

$$E_{\rm T}(30)(\rm kcalmol^{-1} = \frac{28591}{\lambda_{\rm max}^{\rm abs}(\rm nm)}$$
 (1)

Fletcher et al. (Flechter et al., 2001) compared the polarity of BMIM  $PF_6$  with other solvents using  $E_T(30)$ . Obtained  $E_T(30)$  value for Reichardt's betaine dye dissolved in BMIM  $PF_6$  and other solvents reveal that polarity for BMIM  $PF_6$  is similar to that of ethanol.

Poole et al. (Poole & Poole, 2010; Poole, 2004) collected other solvatochromic parameters introduced by Kamlet which have been determined for numerous RTILs. According to this approach solvents could be characterized by their polarity/polarizability ( $\pi^*$ ) as well as acidity of hydrogen bond expressed as  $\alpha$  value and  $\beta$  value reflecting basicity of the hydrogen-bond. As could be seen in Table 1, presented parameters are clearly related to the structure of ILs. To compare the collected parameters with solvents commonly used in analytical chemistry, methanol, water and acetonitrile have been added at the end of the above-mentioned Table 1.

Wakai and coworkers (Wakai et al., 2005) determined the static dielectric constants of 1alkyl-3-methylimidazolium ionic liquids by microwave dielectric spectroscopy in the megahertz/gigahertz regime. The obtained results classify the ILs as moderately polar solvents. The observed  $\epsilon$ -values at 298.15 K fall between 15.2 and 8.8 and decrease with increasing chain length of the alkyl residue of the cation. The anion sequence is trifluoromethylsulfonate > tetrafluoroborate  $\approx$  tetrafluorophosphate. The results indicate markedly lower polarities than the ones found by spectroscopy with polarity-sensitive solvatochromic dyes (Wakai et al., 2005).

## 2.2 Lipophilicity parameters

Lipophilicity of a molecule is measured by its distribution behavior in a biphasic system either liquid-liquid (partition coefficient in 1-octanol-water) or solid-liquid (retention in RP-TLC or RP-HPLC) systems. According to definition suggested by IUPAC lipophilicity expresses the affinity of a molecule for a lipophilic environment. A reference scale representing lipophilicity appears to be the solute distribution between octanol and water. Berthod & Carda-Broch (Berthod & Carda-Broch) proposed another lipophilicity scale measuring ionic liquid: BMIM PF<sub>6</sub>-water distribution constants. Relationship between the obtained values and respective octanol-water coefficients for a series of aromatic compounds differing in acid-base properties revealed that only the neutral compounds or ionizable ones with zwitterionic properties showed similar distribution behavior in the

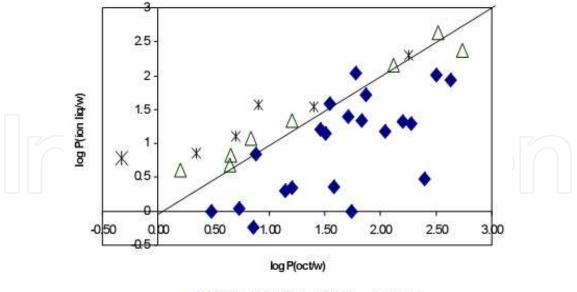
Ionic liquid		Reichardt's dye		Kamlet-Taft		
1	E <sub>T(30)</sub>	ETN	п*	α	β	
Ethylammonium nitrate	61.6	0.95	1.24	0.85	0.46	
n -Propylammonium nitrate	60.6	0.92	1.17	0.88	0.52	
Di-n -propylammonium thiocyanate		1.01	1.16	0.97	0.39	
1-Butyl-3-methylimidazolium Hexafluorophosphate		0.67	1.03	0.63	0.21	
1-Butyl-3-methylimidazolium Tetrafluoroborate	52.5	0.67	1.05	0.63	0.38	
1-Butyl-3-methylimidazolium Trifluoroacetate	51.1	0.63				
1-Butyl-3- methylimidazolium Trifluoromethanesulfonate	52.3	0.67	1.01	0.63	0.46	
1-Butyl-3- methylimidazolium Bis(trifluoromethylsulfonyl)imide	51.5	0.64	0.98	0.62	0.24	
1-Butyl-2,3- dimethylimidazolium Bis(trifluoromethylsulfonyl)imide	49.3	0.57	0.99	0.45	0.26	
1-Butyl-2,3-dimethylimidazolium Tetrafluoroborate	49.4	0.58	1.08	0.40	0.36	
1-Ethyl-3-	52 (	0.68				
methylimidazolium Bis(trifluoromethylsulfonyl)imide	52.6	0.68				
1-Ethyl-3-methylimidazolium Tetrafluoroborate	53.7	0.71				
1-Hexyl-3- methylimidazolium Bis(trifluoromethylsulfonyl)imide	51.9	0.65	0.98	0.65	0.25	
1-Hexyl-3-methylimidazolium Tetrafluoroborate	53.6	0.71				
1-Hexyl-3- methylimidazolium Trifluoromethanesulfonate	52.5	0.67	0.98	0.67	0.52	
1-Octyl-3- methylimidazolium Bis(trifluoromethylsulfonyl)imide	51.0	0.63	0.97	0.60	0.28	
1-Octyl-3-methylimidazolium Tetrafluoroborate	52.4	0.67				
1-Octyl-3-methylimidazolium Hexafluorophosphate	50.0	0.60	0.88			
Water	63.1	1.00	1.09	1.17	0.18	
Methanol	55.8	0.77	0.60	0.93	0.62	
Acetonitrile	51.9	0.65	0.80	0.35	0.38	
	191.7	0.00	0.00	0.00	0.00	

Table 1. Solvent strength determined by solvatochromism for representative room temperature ionic liquids and traditional organic solvents (Poole & Poole, 2010; Poole, 2004).

compared systems. As can be seen in Fig.1, the amine-containing compounds showed higher affinity to ionic liquid whereas acidic compounds to 1-octanol phase. This result is in consistent with the solvation model proposed by Abraham et al. (Abraham et al., 2003) indicating that BMIM PF<sub>6</sub> has a greater affinity for electron lone pair interactions.

More data for liquid–ionic liquid partition coefficients of different organic compounds were described for the biphasic systems containing alkyl ammonioum ionic liquids: ethylammonium nitrate, n-propylammonium nitrate, or di-n-propylammonium thiocyanate and hexane, toluene, octan-1-ol, or dichloromethane (Poole, 2007; Shetty et al., 1987; Shetty et al., 1990) or aqua biphasic systems formed by 1-butylammonium-3-methylimidazolium hexafluorophosphate and water or heptane (Berthod & Carda-Broch, 2003; Khachatryn et al., 2005; Carda-Broch et al., 2003) or the 1-octyl-3-methylimidazolium hexafluorophosphate–water biphasic system (Liu et al., 2004).

314



◆COOH and/or OH X NH2 △ others

Fig. 1. Ionic liquid/water distribution coefficients compared to the octanol/water values (log scale). Crosses: amino-aromatic compounds, open triangles: neutral compounds or compounds with both acidic and basic substituents, filled-diamond: acidic and/or phenolic compounds (http://www.mariecurie.org/annals/volume3/berthod.pdf).

IL additives have been also applied as a mobile phase modifiers in RP-HPLC systems used for determination of the chromatographic lipophilicity parameters log  $k_w$  of ionized forms of basic drugs (Marszałł & Kaliszan, 2007). The correlation of log  $k_w$  versus the reference lipophilicity parameters log  $P_{o/w}$  was evidently better when ionic liquid EMIM BF<sub>4</sub> was added to the mobile phase at very small concentration (1.5%).

To determine the lipophilicity of ionic liquids, different stationary phases have been tested such as Supelcosil LC-8-DB, Symmetry C8, ACE 5 C18, Symmetry C18 with aqueous acetonitrile buffered at pH 3.55 mobile phases (Molikova et al., 2010a). In this study the log  $k_w$  parameters were correlated with log *P* calculated by the HyperChem software. Good correlations were found for homologous alkylimidazolium cations analyzed by RP HPLC especially in the case of the Symmetry C8 column (R<sup>2</sup> = 0.9966).

## 3. Liquid-liquid extraction systems

## 3.1 Aqueous biphasic systems based on ionic liquid

It has been recently demonstrated that hydrophilic ionic liquids induce formation of aqueous biphasic systems (ABS) or aqueous two-phase systems (ATPS) in the presence of inorganic salts with water-structuring properties (Gutowski et al., 2003; Shehong et. al., 2005). According to Flory (Flory, 1953) the ATPS in classical mixtures consisting of two aqueous solution of polymers or a polymer and salt, are formed when enthalpy of interaction between the polymer molecules is bigger than the loss in entropy. It appears that the addition of cosmotropic salt to an aqueous solution of a hydrophilic ionic liquid also causes a salting out effect leading to liquid-liquid demixing and finally to the formation of two water-rich immiscible phases where upper phase contains ionic liquid and lower one concentrated salt. Abraham et al. proved that ATPS could be regarded as novel liquid

partitioning systems. (Abraham et al., 2003). Considering that, stability, activity and enantioselectivity of enzymes have all been enhanced in aqueous solution of ionic liquids (Dreyer & Kragl, 2008; Dreyer and Kragl, 2009) and water-rich phases protect biomolecules against denaturation. ATPS have been used mainly in biotechnology for the separation of biomolecules, such as cells, organelles, membrane fractions and proteins (Walter & Johansson, 1994; Albertsson, 1986; Rito-Palomares, 2004; Gunduz & Tolga, 2004; Roobol-Boza et al., 2004; Agasøster, 1998). This method appears to be an attractive alternative to conventional extraction methods such as liquid-liquid extraction and solid-phase extraction, to simultaneously carry out isolation, purification and enrichment of biomolecules (Rito-Palomares, 2004; Gunduz & Tolga, 2004; Roobol-Boza et al., 2004). Apart from proteins like bovine serum albumin, lysozyme, trypsin, myoglobin (Pei et al., 2009, Du et al., 2007; Dreyer & Kragl, 2008; Dreyer and Kragl, 2009) ATPS have been used for the recovery of small organic and inorganic molecules such as metal ions, radiochemicals, dyes, drug molecules (Huddleston et al., 1999; Willauer et al., 2002; Zhu et al., 2001; Bridges & Rogers, 2008). Short chain alcohols (Gutowski et al., 2003), phenol (Chen et al., 2009), testosterone and epitestosterone (He et al., 2005), penicillin G (Liu et al., 2006), opium alkaloids (Li et al., 2005a), L-tryptophan (Neves et al., 2009; Ventura et al., 2009; Louros et al., 2010), antibiotics (Dominguez-Perez et al., 2010), caffeine and nicotine (Freire et al., 2010) have been analysed as partitioning solutes so far.

Biphasic liquid systems could find special applications in countercurrent chromatography (CCC) where both the mobile and stationary phase are immiscible liquids. Berthod and coworkers used biphasic liquid system consisting of water-acetonitrile-BMIM  $PF_6$  for determination of the distribution constants of different organic compounds (Berthod & Carda-Broch, 2004).

#### 3.1.1 ATPS driving forces

Most water-soluble room temperature ionic liquids could be thought of as chaotropic salts. That is why after addition of water-structuring salts (kosmotropic salts) they are salted out and aqueous biphasic systems are formed (Bridges et al., 2007; Zafarani-Moattar & Hamzehzadeh, 2009; Neves et al., 2009; Deng et al., 2007; Pei et al., 2007). Classification of salts is based on the Hofmeister series ordered from kosmotropic to chaotropic accordingly to the ability of salt to protein precipitation. Alternatively to ionic reagents appropriate sugars such as fructose and sucrose could be used as kosmotropic agents known also as water-structuring additives. The Hofmeister series was established in 1888 (Hofmeister, 1888).

Kosmotropic ions<br/>citrate 3- > sulfate2- > phosphate2- > F- > Cl- > Br- > I- > NO\_3- > ClO\_4-Strongly hydrated<br/> $N(CH_3)_4^+ > NH_4^+ > Cs^+ > Rb^+ > K^+ > Na^+ > H^+ > Ca^{2+} > Mg^{2+} > Al^{3+}$ weakly hydrated<br/>strongly hydrated

Originally it was stated that the influence of ions on macromolecules properties was connected with structuring or breaking of bulk water structure. However recent studies have demonstrated that either direct ion-macromolecule interactions or interactions with water molecules in the first hydration shell of the macromolecules govern the Hofmeister effect as well as phase separation in ATP systems (Zhang & Cremer, 2006). Thus, in ATPS

systems based on ionic liquid the competition between the ionic liquid and inorganic salt for water molecules appears to be the main driving force responsible for phase separation. It can be confirmed by the thermodynamic approach utilizing the Gibbs free energy of hydration  $\Delta G_{hyd}$ . Kosmotropic ions with a large negative  $\Delta G_{hyd}$  possess the higher affinity for water; in this way forcing the flow of water far away from the ionic liquid decreasing its solubility (Bridges et al., 2007). Typically the following inorganic salts have been used as kosmotropes: ammonium, potassium and sodium of phosphates, sulfates, carbonates or citrates whereas ionic liquids chosen for ATPS formation are mainly hydrophilic 1,3dialkylimidazolium-based water soluble salts.

To characterize the obtained biphasic systems, the phase diagrams determined by the cloudpoint titration are usually constructed. The binodal has been described by an empirical model developed by Merchuk and coworkers (Merchuk et al., 1998). The mathematical representation of the curves fitted the best to experimental data was the following:

$$Y = M_1 \exp[(M_2 X^{0.5}) + (M_3 X^3)]$$
(2)

Bridges and coworkers (Bridges et al., 2007) studied the BMIM Cl-K<sub>3</sub>PO<sub>4</sub> phase diagram. As can be seen in Fig.2 the binodal separates the monophasic region from the two phase region which is located above the binodal. The tie line length measures the relative divergence in two phases. According to Merchuk (Merchuk et al., 1998) the phase ratio can be derived from the inverse lever rule. Composition of biphasic systems at any point of tie line could be determined by the intersecting points of appropriate tie line with the binodal curve.

Some papers described (Li et al., 2005a; Shehong et al., 2005) different salts which were also tested for the formation of ATPS with BMIM Cl (Fig.3). It appeared that ATPS can be formed only by adding appropriate amount of alkali or alkaline salts, such as KOH, NaOH, K<sub>3</sub> PO<sub>4</sub>, K<sub>2</sub> HPO<sub>4</sub>, K<sub>2</sub> CO<sub>3</sub> or Na<sub>2</sub> HPO<sub>4</sub> whereas acidic or neutral salts, such as KH<sub>2</sub> PO<sub>4</sub>, (NH<sub>4</sub>)<sub>2</sub> SO<sub>4</sub>, NaCl or KCl did not create biphasic system. The abilities of the salts for phase separation can be ordered as follows:

## $K_2 CO_3 \approx K_3 PO_4 \approx K_2 HPO_4 > KOH$

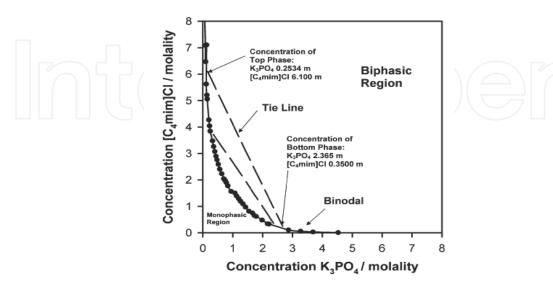


Fig. 2. The phase diagram for  $[C_4 \text{ mim}]Cl-K_3PO_4$  illustrating the bimodal (-) and the tie lines (--). (Bridges et al., 2007).

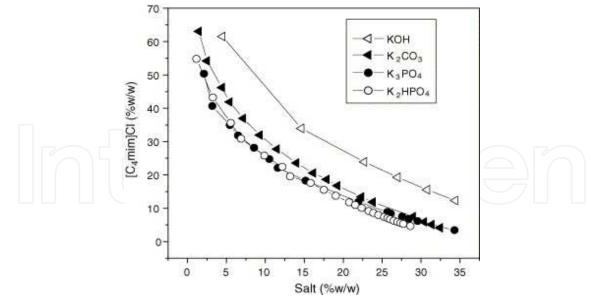


Fig. 3. Phase diagrams for the  $[C_4 \text{ mim}]Cl/salt/water systems at 22 °C.$  In the region above the binodial curve, the system is separated into two phases, below the binodial curve; the system is a homogeneous phase (Shehong et al., 2005).

Several other papers have been also dealing with phase diagrams of IL-based ABS (Pei et al., 2007; Zafarani-Moattar & Hamzehzadeh, 2007; Bridges et al., 2007; Visak et al., 2007; Najdanovic-Visak et al., 2007; Wu et al., 2008a,b,c; Zhang et al., 2007,2008). Research regarding the use of IL-based ATPS has been mostly focused on the influence of inorganic salts using first of all imidazolium-based ILs. Bridges et al (Bridges et al., 2007) determined the ability of different ionic liquids chlorides to ATPS formation using the strongest kosmotropic salt K<sub>3</sub>PO<sub>4</sub> (Fig.4). An overall chaotropic order of the studied salts can be arranged as follows:  $P_{4444}Cl > N_{444}Cl >> [C_4py]Cl >> [C_4 mmim]Cl\approx [C_4 mim]Cl$ . This order reflects the increased chaotropicity of ionic liquids due to the differences in the cation structure. Fig.4 shows small, but still visible, quantitative differences in the binodal curves for the phosphonium-based ILs. The ability of the ILs for phase separation can be described by the following order:  $[P_{4444}]Br > [P_{i(444)4}][Tos] > [P_{4441}][MeSO_4].$ 

In turn Louros (Louros et al., 2010) studied phosphonium-based ILs which are more effective in promoting ATPS in comparison to the imidazolium-based IL with similar anions (Fig.5).

#### 3.1.2 The recovery of proteins and amino acids

The partitioning behavior of proteins in IL-based ATPS is not clear. Some authors state that the salting-out effect and the electrostatic interactions are responsible for protein extraction into the IL-containing phase (Dreyer & Kragl, 2008). This model is based on published data illustrating the visible influence of the surface charge of the proteins and their molecular weight on the partitioning in ATPS systems. It appears that only bigger proteins with the negative charges on the surface possess higher affinity to upper IL-rich phase. Interactions between negatively charged amino acid residues and the cation of the IL were identified as the main driving forces for the extractions. In contrast to the above idea, another study elaborated on by Pei (Pei et al., 2009) points out hydrophobic interactions as a dominating factor in extraction process. The authors based their conclusion on thermodynamic calculations indicating that, the extraction is controlled by entropy changes, similarly to hydrophobic interactions. Determined T $\Delta$ S values were always greater than the  $\Delta$ H at each

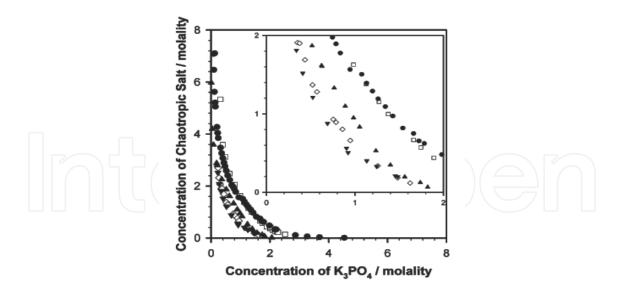


Fig. 4. Phase diagrams of  $K_3 PO_4$ , with (•)[C<sub>4</sub> mim]Cl,(□)[C<sub>4</sub> mmim]Cl,(▲)[C<sub>4</sub> py]Cl,(◊)N<sub>4444</sub> Cl, and( $\nabla$ )P<sub>4444</sub> Cl. (Bridges et al., 2007).

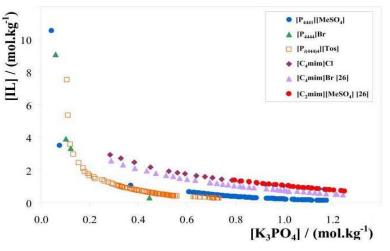


Fig. 5. Phase diagrams for the phosphonium-based ILs and  $[C_4mim]Cl$  ternary systems composed by IL +  $K_3PO_4$  +  $H_2O$  at 298 K. (Louros et al., 2010).

case of ATPS systems containing ionic liquids differing in hydrophobicity of cation:  $[C_4mim]Br, [C_6mim]Br, [C_8mim]Br$ .

A series of dinitrophenylated amino-acids was studied in biphasic systems based on 1decyl-3-methylimidazolium tetrafluoroborate and 1-hexyl-3-methylimidazolium tetrafluoroborate at slightly basic conditions fixed at 7.4 using sodium phosphate buffer (Rodriguez et al., 2007). Authors observed that amino-acids distribute preferentially to the ionic liquid phase according to the length of their chain.

#### 3.1.3 The recovery of antibiotics, hormones and alkaloids

IL-based ATPS systems have been used for recovery of antibiotics especially the ones produced in fed-batch fermentation process by microorganisms. Lui (Lui et al., 2005, Lui et al., 2006) elaborated on methods of penicillin G extraction from fermentation media with an ATPS based on BMIM BF<sub>4</sub> and BMIM CL and NaH<sub>2</sub>PO<sub>4</sub> as an inorganic salt. Improvement of the yield of extraction has been achieved with increasing phosphate concentration in the lower

phase and increasing ionic liquid concentration in the upper phase. The maximum extraction yield of above 90% has been reached with 40%kosmotropic salt and 20% of BMIM Cl. In turn Yangyang and coworkers (Yangyang et al., 2009) used BMIM PF<sub>6</sub> simply to support antibiotic extraction by conventional ATPS system containing an imidazolium-terminated polyethylene glycol allowing efficient (96%) extraction of penicillin G. A second biphasic system based on IL and adjusted to slightly basic pH can recover I-PEG which is further extracted into slightly acidic water phase at third step. This method enables recycling not only of the imidazolium-terminated polymer but also of the added ionic liquid.

Despite of the great extractive potential of IL-based ATPS systems for fundamental biomolecules, most studies have been dealing with phase diagrams. Since the ionic liquid containing phase is compatible with liquid chromatography and UV detection, IL-based ATPS appear to be suitable for real samples investigation. As partitioning solutes only a few alkaloids have been analyzed so far (Freire et al., 2010; Li et al., 2005). Lui and coworkers (Lui et al., 2005) demonstrated aqueous two-phase systems (ATPS) based on an ionic liquid, 1-butyl-3-methylimidazolium chloride BMIM Cl/K<sub>2</sub>HPO<sub>4</sub> in combination with highperformance liquid chromatography (HPLC) for analysis of the major opium alkaloids: codeine and papaverine in Pericarpium papaveris (Fig.6). The recoveries of codeine and papaverine were 90.0-100.2% and 99.3-102.0%, respectively. More recently Freire (Freire et al., 2010) reported strong ability of a series of IL-based ATPS for extraction of caffeine and nicotine in a single-step procedure. The authors focused on testing the concentration of inorganic salts and the usefulness of several ionic liquids differing in the anion and the cation in the aqueous phase and more complex matrixes such as human urine. The results showed that the extraction of both alkaloids significantly improved in human urine samples in comparison to simpler aqueous phases. Authors concluded that the presence of a biological matrix containing additionally neutral salt NaCl and urea with chaotropic properties favored the alkaloid partitioning for the IL phase.

Li studied BMIM Cl-K<sub>2</sub>HPO<sub>4</sub> (Li et al., 2005) ATPS system for extraction of two alkaloids - morphine and papaverine used as abused drugs. The maximum extraction efficiency which was about 96% for papaverine and 65% for morphine was obtained for a system consisting of 3% IL and 40% of K<sub>2</sub>HPO<sub>4</sub> within the temperature range from 15 to 65°C.

Because the ion exchange between salt and IL can complicate separation procedure, the use of sugars (a, b, c Wu et al. 2008) and aminoacids (Zhang et al., 2007; Dominiguez-Perez et al., 2010) has been suggested to form IL-based ATPS. Perez evaluated the capability of imidazolium-based ILs (BMIM) differing in the type of anion (triflate, dicyanamide, tetrafluoroborate) and amino acids proline and lysine to promote ATPS. The suitability of the proposed ATPS was further checked according to their potential for the extraction of caffeine and antibiotic ciprofloxacin in two forms differing in solubility in water. On the basis of ternary phase diagrams for the examined systems ability of the aminoacids to form ATPS could be expressed as the distance between the origin and the binodal curves. It appeared that more soluble lysine leads to a more pronounced salting-out effect. In turn the hydrogen-bond basicity of the anion composing the IL ( $[BF_4-] > [CF_3 SO_3-] > [N(CN)_2-]$ ) decides about the ability of  $[C_4 \min]$ -based ILs for aqueous phase separation.

Aqueous two-phase systems (ATPS) based on hydrophilic ionic liquid 1-butyl-3methylimidazolium chloride and  $K_2$ HPO<sub>4</sub>, coupled with RP-HPLC were proposed for analysis of testosterone (T) and epitestosterone (ET) in human urine (He et al., 2005). The method has been reached satisfactory extraction efficiencies 80–90% and detection limits of 1 ng/mL and linear ranges of 10–500 ng/mL for both compounds (Fig.7).

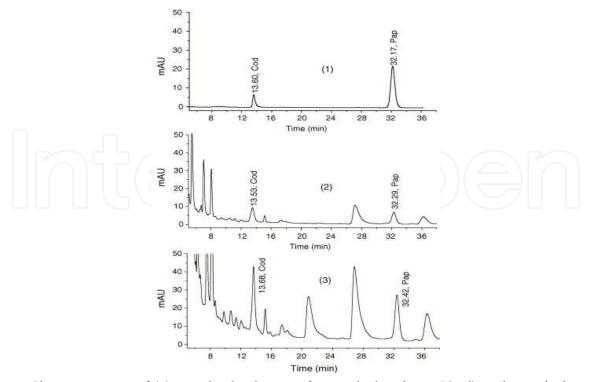


Fig. 6. Chromatogram of (1) standard solution of 10  $\mu$ g/ml codeine (Cod) and 4  $\mu$ g/ml papaverine (Pap); (2) methanol LLE of Pericarpium papaveris sample; (3) ATPS extraction of Pericarpium papaveris sample (Li et al., 2005).

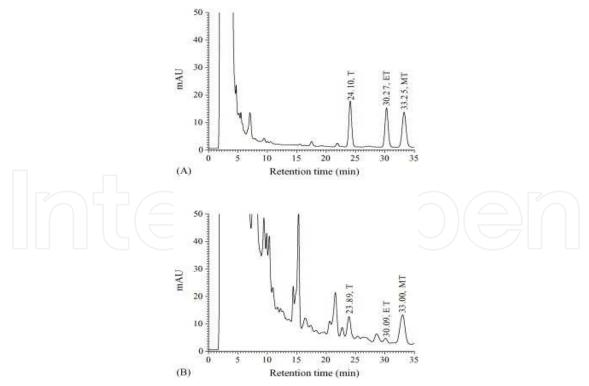


Fig. 7. HPLC chromatograms with UV detection of: (A) SFUS spiked with standard (300.0 ng/mL) and I.S. (333.3 ng/mL); (B) a human urine sample added with I.S. (333.3 ng/mL). Column: Zorbax SB-C<sub>18</sub>. Mobile phase: 39/61% (v/v), acetonitrile-water. Flow rate: 1.0 mL/min. UV detection at 245 nm. (He et al., 2005).

## 3.2 Liquid-liquid extraction by hydrophobic ionic liquids

Pure ILs with hydrophobic properties can replace organic solvents in liquid-liquid extraction. Examples of different extraction systems are presented in Table 2. It should be emphasised that the extractability of acids (Matsumoto et al., 2004) and amino acids (Smirnova et al., 2004) could be enhanced by the addition of different extractants such as trin-butylphosphate or crown ether respectively to the ionic liquid phase. If analytes exist in ionic form, the extraction occurs by an ion-exchange mechanism involving transfer of appropriate ions to maintain electroneutrality. In this case, stronger hydrogen-bonding interactions will generate tetrafluoroborates owing to the stronger effective charge in comparison to hexafluorophosphates (Fan et al., 2008), taking into account extraction of phenols. In turn increasing the hydrophobicity of the cation provided decreases the extraction efficiency. Ionic liquids are also good extractants of neutral compounds (benzene derivatives) from water (McFarlane et al., 2005). The partition coefficients obtained in ILwater system correlate with that ones determined by classical shake-flask method in noctanol-water extraction. Addition of n-octanol to ionic liquid phase can significantly improve extraction of carboxylic acids. Besides imidazolium ionic liquids also ionic liquids with quaternary ammonium cations, such as tetrahexylammonium dihexylsulfosuccinate and trioctylmethylammonium salicylate could be successfully applied to extraction of neutral compounds. Egorov (Egorov et al., 2008) showed that the novel RTILs are a more efficient solvent for extraction of phenols and amines than commonly applied for this purpose imidazolium based ILs: HMImTf<sub>2</sub>N and DMImTf<sub>2</sub>N.

Compounds extracted into ionic liquid phase can be recovered by back extraction enabling phase-forming compounds recycling. Such multi-steps extraction procedures have been applied in biotechnology using the ILs in large-scale processes.

Hydrophobic ILs have been considered as a solvent for biocatalytic reactions. It was shown that the reaction of 2-octanone reduction to 2-octanol catalysed by alcohol dehydrogenase is faster when IL BMIM (CF<sub>3</sub>SO<sub>2</sub>)<sub>2</sub>N is present in comparison to organic solvent applied so far (Eckstein et al., 2004). Additional beneficial effects of ILs is reduction of the toxicity towards the cell and possibility of their application in whole-cell biocatalysis (Weuster-Botz, 2007; Pfruender et al., 2004). This advantageous effect comes from excellent solvent properties of ILs extracting either products or reaction substrates.

RTLs are being considered for selective extraction either in macro or micro scale. The isolation of target compounds from chemical process systems for instance alcohols from fermentation liquors (Chapeaux et al., 2008; Swatloski et al., 2002; Najdanovic-Visak et al., 2002), aromatic compounds from petroleum products (Arce et al., 2007a,b; Arce et al., 2009; Arce et al., 2008), aromatic sulfur-containing compounds (Mochizuki & Sugawara, 2008; Alonso et al., 2007; Eßer et al., 2004) from diesel-fuel represent the use of ILs in large-scale processes.

In turn liquid-phase microextraction techniques such as dispersive, single-drop, hollowfiber based liquid-phase microextractions and solid-phase with liquid film represent miniaturized systems also utilizing ionic liquids as the extraction solvents. The low solubility, the low vapor pressure, high viscosity of ILs allow the use of long extraction time and eliminate evaporation losses. Using 1-hexyl-3-methylimidazolium tetrafluoroborate in temperature-controlled dispersive liquid-phase microextraction pyrethroid pesticides (Zhou et al., 2008) were isolated from aqueous solution. Headspace liquid-phase microextraction using 1-octyl-3-methylimidazolium hexafluorophosphate was applied for extraction of halomethanes, alkyl aromatic compounds (Aguilera-Herrador et al. 2008a,b, 2009), and chlorophenols (Peng et al., 2007). 1-Butyl-3-methylimidazolium hexafluorophosphate enabled the separation of chlorobenzenes and chloroanilines (Vidal et al., 2007). Amphetamine and methamphetamine were extracted from urine by the use of solid-phase microextraction employing an immobilized liquid film of 1-ethoxyethyl-3-methylimidazolium bis(trifluoromethylsulfonyl)imide on a silicone matrix (He et al., 2009).

## 4. Determination of ionic liquids

Taking into account widespread application of ionic liquids in the chemical industry, they should also be considered as analytes determined in different matrices, solid or liquids coming from environment. Several techniques such as capillary electrophoresis (Qin et al., 2002; Markuszewski et al., 2004), isotachophoresis (Kosobucki & Buszewski, 2008), high performance liquid chromatography (Stepnowski et al., 2003; Ruiz-Angel & Berthod, 2006; Buszewski et al., 2006; Kowalska & Buszewski, 2006), ion chromatography (Stuff, 1991; Isildak & Covington, 1993; Markowska & Stepnowski, 2008, Molikowa et al., 2010) (Fig.8) have been applied for determination of ILs.

Cations and anions derived from ionic liquids can be analyzed separately or simultaneously. In the first case, two different analytical methods should be applied. Separation of ILs cations can be analyzed on a cation exchange column (Stuff et al., 1991; Molikowa et al., 2010) whereas halides anion by the use of anion exchanger also by ion chromatography (Hao et al., 2008).

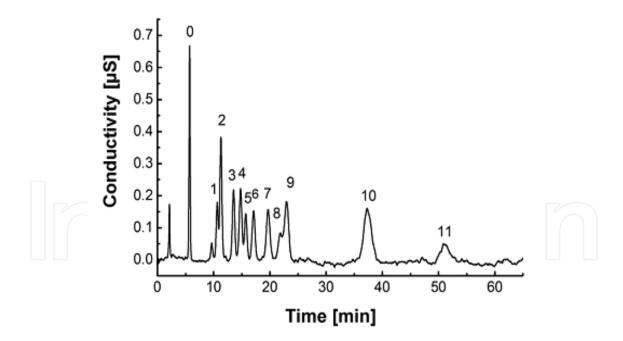


Fig. 8. Chromatogram of separation of ionic liquid cations mixture with isocratic elution for mobile phase consisting of 30% v/v of acetonitrile and: 70% v/v of 5mM MSA (methanesulfonic acid). Key:0–unknown compound,1–EEIM,2–PMIM,3–BMIM,4–BEIM,5–MBPy,6 – AMIM, 7 – BzMIM, 8 – EBzMIM, 9 – HMPy, 10 – HMIM, 11 – OMIM. The cations of IL were analyzed on a Dionex IonPac CS15 column (250mm x 8.5mm) (Molikowa et al., 2010).

Extracted compounds	onic liquid environme		Ionic liquid environmen		t Ref.	
acetic,glycolic, propionic,lactic, butyric, pyruvic	The hexafluorophosphates o f1-butyl-,1- hexyl- 1-octyl-3-methylimidazolium containing tris-n-butylphosphate	water	Matsumoto et al., 2004			
phenols	1-butyl-3-methylimidazolium hexafluorophosphate	Aqueous solution adjusted to pH <pk<sub>a</pk<sub>	Khachatryan et al.,2005			
phenol, tyrosol, p- hydroxybenzoic acid	1-alkyl-3-methylimidazolium hexafluorophosphates and tetrafluoroborates	Aqueous solution	Vidal et al., 2004			
phenol, bisphenol A, pentachlorophenol, 4-octylphenol, 4-nonylphenol	1-methyl-3-alkyl imidazolium hexafluorophosphate 1-methy-3-alkylimidazolium tetrafluoroborate	Aqueous solution pH<7	Fan et al., 2008			
amino acids: arginine, glycine, tryptophan, leucine, alanine, lysine, valine	1-butyl-3-methylimidazolium hexafluorophosphate containing the crown ether dicyclohexano-18-crown-6	Aqueous solution at pH 1.5-4.0	Smirnova et al., 2004			
amino acids (valine, leucine, tyrosine, phenylalanine, and tryptophan)	1-butyl-3-methylimidazolium hexafluorophosphate, 1-hexyl-3- methylimidazolium hexafluorophosphate and tetrafluoroborate, and 1-octyl-3- methylimmidazolium tetrafluoroborate	Dependence on pH of aqueous solution	Wang et al.,			
amoxicillin and ampicillin	1-octyl-3-methylimidazolium tetrafluoroborate	aqueous solution pH = 8	Soto et al., 2005			
azo dyes (naphthalene sulfonic acids)	N -butyl-N -methylpyrrolidinium bis(trifluoromethylsulfonyl)imide	aqueous solution	Vijayaraghavan et al., 2006			
toluene, cyclohexanone, nonan-1-ol, acetic acid and hexanoic acid	(1-alkyl-3-methylimidazolium bis(trifluoromethylsulfonyl)imide, hexafluorophosphate, trihexyl-tetradecyl phosphonium bis(trifluoromethylsulfonyl) imide, dodecylbenzene sulfonate, trihexyl-tetradecyl phosphonium methanesulfonate	water at various pH, temperature, sodium chloride concentration	McFarlane et al., 2005			
phenols and amines	tetrahexyl ammonium dihexylsulfosuccinate, trioctylmethyl ammonium salicylate	aqueous solution	Egorov et al., 2008.			
organic compounds	di-n -propylammonium thiocyanate	hexane	Shetty et al., 1990			

Table 2. Examples of different liquid-liquid extraction systems based on ILs.

324

However, the most common method of ILs cations determination appears to be high performance liquid chromatography in reversed-phase mode (Ruiz-Angel & Berthod, 2006; Ruiz-Angel & Berthod, 2008; Stepnowski et al., 2003). Using C-18 bonded phase with organicaqueous mobile phase, selectivity of separation especially for more polar cations is rather poor. Distorted and even split peaks may appear in the chromatogram depending on the nature and concentration of the injected ILs (Ruiz-Angel & Berthod, 2008). Significant improvement of peak shape and reproducibility of retention factors could be achieved by addition of appropriate acidic buffer, small amount of acid or significant amounts of a salt containing a chaotropic anion to the mobile phase. To separate the mixture of ionic liquids differing with the hydrophobicity of cations, gradient separation is required. Stepnowski and coworkers proposed very efficient chromatographic system with electrospray ionization mass detection for separation of selected 1-alkyl and 1-aryl-3-methylimidazolium-based RTIL cations (Stepnowski et al., 2003). The results obtained on C<sub>8</sub> MetaSil Basic column (Fig.8) were more efficient than that ones performed on C18 column and organic aqueous mobile phase with addition of different salts proposed by Ruiz-Angel and Berthod (Ruiz-Angel & Berthod, 2006). The key matter in determination of ionic liquids appears to be simultaneous analysis of the cations and anions of ILs. This approach involves the use of a mixed bed cation and anion exchange material or cation and anion exchange columns connected in tandem. Markowska & Stepnowski proposed the tandem of columns consisting of silica-based strong anion exchange packing (Phenosphere SAX with quaternary ammonium groups) and strong cation exchange packing (Luna SCX, with sulfonic groups) for simultaneous separation of ionic liquid components in one run followed by conductometric detection (Markowska & Stepnowski, 2008). Separation of a mixture of ionic liquids is presented in Fig.10. The limits of detection (LOD) values obtained by the use of this method were in the range from 0.008 to 0.050 mM; which were similar to the minimum detectable levels determined in the case of capillary electrophoresis ranging from 0.2 to 1.9 mg/L (Soga & Ross, 1999).

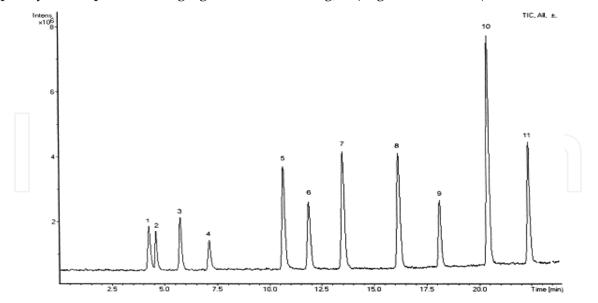


Fig. 9. Gradient separation of the test mixture. Column RP C<sub>8</sub> MetaSil Basic 250×4.6 mm I.D. 5  $\mu$ m (Varian). Mobile phase A, acetonitrile; B, water (1% acetic acid/20 m M ammonium acetate) 0 min. 10% B, 10 min. 20% B, 25 min. 50% B.1-EEIM Br, 2- PMIM Br, 3- PEIM Br, 4- BMIM Cl, 5- BZMIM BF<sub>4</sub>, 6-AMIM Cl, 7- EBZMIM Cl, 8- pMBZMIM Cl, 9-HMIM Cl, 10- HEIM Cl, 11- HpMIM Cl. (Stepnowski et al., 2003).

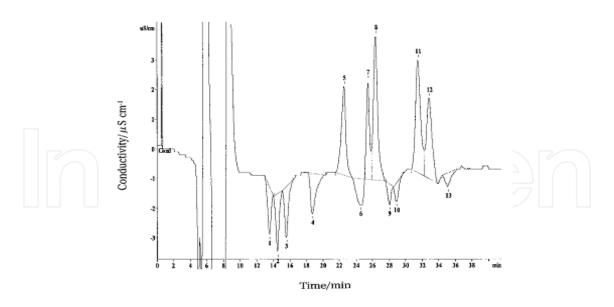


Fig. 10. Separation of a mixture of ionic liquid cations and anions (concentration 0.5 mM each) with use of tandem ion exchange columns. 1, DMIM; 2, NMIM; 3, OMIM; 4, HMIM; 5, Tf<sub>2</sub>N-; 6, AMIM; 7, PF<sub>6</sub>-; 8, BF<sub>4</sub>-; 11, Br- ; 12, Cl- ; 13, BMIM; signals 9,10 unidentified. Conductivity detection. Mobile phase: 5 mM potassium hydrogen phthalate/15 mM phthalic acid, 45% (v/v) acetonitrile pH 3.05. Absolute conductivity of mobile phase, 476  $\mu$ S/cm; flow rate, 1 mL/min; injection volume, 100  $\mu$ L. Columns in the order: strong anion exchange Phenosphere SAX, strong cation exchange Luna SCX. (Markowska & Stepnowski, 2008).

## 5. Application of ionic liquids in Liquid chromatography

#### 5.1 Mobile phase modification with ILs

The application of ionic liquids in liquid chromatography has been restricted to mobile phase modification at low percent levels. This limitation is connected with, first of all, high viscosities which are higher than typical chromatographic solvents and secondly with low UV transparency. As mobile phase additives ILs could be advantageous, coating residual hydroxyl groups on the silica surface, modifying the stationary phase or acting as ionpairing agents. Owing to these additives improvement of peak symmetry, efficiency and separation selectivity could be achieved. Suppression of deleterious silanol effects as a result of incomplete silanization of silica based packings have been described and compared to typical suppressor such as alkylamines used in the past for this purpose (Kaliszan et al., 2004; Marszałł et al., 2006a; Marszałł et al., 2005; Ruiz-Angel et al., 2006). It was found that ionic liquids of the imidazolium tetrafluoroborate class, added to mobile phases at concentrations of 0.5-1.5% (v/v), blocked free silanols exceeding the standard mobile phase additives, like triethylamine, dimethyloctylamine and ammonia either in thin-layer chromatographic separations or high-performance liquid chromatography of strongly basic drugs. To evaluate the silanol-suppresing potency of ILs the dual retention model based on Nahum and Horvàth equation has been applied (Marszałł et al., 2006a):

$$\frac{[A]}{k_0 - k} = \frac{1}{k_2 K_A} + \frac{[A]}{k_2}$$
(3)

where  $k_0$  is the retention factor obtained in the absence of silanol suppressor and k is the retention factor obtained at a certain concentration of silanol suppressor [A]. It was apparent that higher the binding constants  $K_A$  were obtained for bromide and chloride derivatives than for tetrafluoroborate and sulfate whereas OMIM Br reduced silanol effect at the lowest concentration.

The ILs additives also significantly improve the asymmetry factor leading to higher column efficiencies especially for basic solutes (Martin-Calero et al., 2009; Tang et al., 2006; Xiao et al., 2004; He et al., 2003; Zhang et al., 2003; Jiang et al., 2008; Flieger & Czajkowska-Żelazko, 2011a,b,c; Flieger, 2009). It is obvious that dual nature of ionic liquids is responsible for observed effects. Whereas the ionic liquid cations undergo absorption onto the C-18 chain interacting with residual silanols, ILs anion depending on its position in the Hofmeister series acts as an ion-pairing or ion-exchanging agents.

Fig.11 shows the peak profile of pindolol analyzed by mobile phase without any ionic liquid additives and with addition of 10 mM BMIM Cl and 10 mM BMIM  $PF_6$ 

Addition of BMIM Cl as mobile phase modifier provides a decrease of peak tailing and increase of efficiency in connection to retention decrease. Lack of ion-pairing properties of chloride anion and adsorption of ionic liquid cation on the surface provokes repulsion forces between protonated analytes and charged surface responsible for all advantageous effect. Addition of even 10 mM of BMIM  $PF_6$  led to almost two-fold retention time increase as a result of ion-pair creation between chaotropic anion of added IL and protonated basic analyte involving worseness of efficiency and peak symmetry (Flieger & Czajkowska-Żelazko, 2011b).

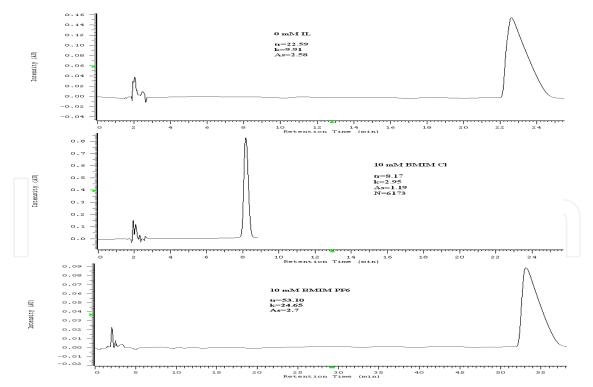


Fig. 11. Peak profile of pindolol obtained on Zorbax SB-Phenyl by the use of 10% ACN / 20 mM phosphate buffer pH = 2.9 mobile phase without any ionic liquid additives (0 mM ILs) and with addition of 10 mM BMIM Cl and 10 mM BMIM PF<sub>6</sub>.(Flieger & Czajkowska-Żelazko, 2011b).

## 5.2 Stationary phases modification with ILs

Recently, ILs covalently bound to silica matrices have been described as stationary phases for liquid chromatography. Imidazolium-based ILs were applied for synthesis of anion exchange stationary phases by Qiu and coworkers (Qiu et al, 2006a,b) enabling to separate inorganic and organic anions. In turn Sun and coworkers using the same modifier synthesized stationary phase attaching IL (1-butyl-3-heptylimidazolium bromide) to silica matrix through an alkyl tether receiving column with properties similar to conventional phenyl stationary phase (Sun et al., 2005). Wang (Wang et al., 2006) modified the surface of 3 μm diameter silica particles with the following derivatives: 1-methyl-3-(trimethoxysilylpropyl) imidazolium bromide and 1-butyl-3-(trimethoxysilylpropyl) imidazolium bromide. It was confirmed by thermogravimetric analysis (TGA) and <sup>13</sup>C and <sup>29</sup>Si NMR spectroscopies that the ionic liquid moiety was predominantly attached to the silica surface through two siloxane bonds. The obtained columns were used for aromatic carboxylic acids separation under HPLC conditions (Fig.12). The major factors contributing to the retention of analytes on these types of columns appear to be ion-exchange process and the hydrophobic interactions.

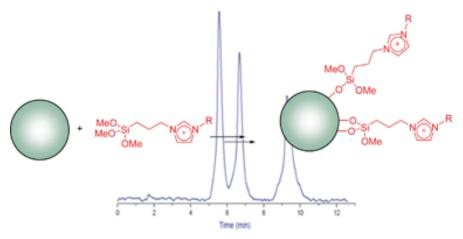


Fig. 12. Chromatogram of amixture of acids eluted using 5 mM phosphate at pH 4.2 in an MPIM-modified silica particle packed column, using UV detection at a wavelength of 214nm. Flow rate is 200 mL/ min. Peaks, from left to right: 3-(p-hydroxyphenyl) propionic acid (10mM), p-hydroxyphenylacetic acid (10mM), and benzoic acid (10mM) (Wang et al., 2006).

## 6. Application of ILs in capillary electrophoresis

Thanks to their good electrical conductivity, tunable viscosity and solubility, ILs could be applied as additives to electrolytes either aqueous or nonaqueous and as coating reagents of the capillary walls. The most popular approach appears to be application of ILs as running electrolytes. In this case the separation mechanism is complex and covers interactions of free IL ions with analytes in bulk solution and simultaneously dynamically coating the capillaries affecting an electroosmotic flow (EOF) and alleviating the wall adsorption usually occurring during separation of basic proteins by CE.

#### 6.1 Modification the capillary wall with ILs

Ionic liquid (IL) could be covalently bonded onto the silica capillary surface affecting the electroosmotic flow due to the positive charges of the bonded ILs cation. Qin and Li (Qin &

328

Li 2002) determined sildenafil and its metabolite in human serum by capillary zone electrophoresis-mass spectrometry analysis using covalently bonded PMIM Cl to a silica capillary. Scheme representation of the IL coating procedure is presented on Fig.13. The adsorption of the analytes onto the bare capillary wall was eliminated by the IL coating and the drugs were baseline-separated within 14 min with detection limits of 14 and 17 ng/mL for sildenafil and metabolite respectively.

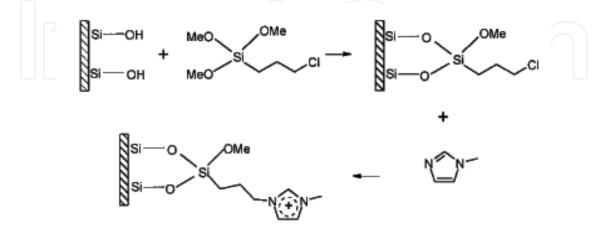


Fig. 13. Scheme representation of the IL coating procedure (Qin & Li, 2002).

#### 6.2 ILs addition to the electrolyte

Use of ILs as background electrolytes in aqueous and non-aqueous electrophoresis is common practice. This approach has been applied for the separation of a variety of organic analytes (Table 3). The separation mechanism covers influence of either cation or anion of IL, however the resolving power is closely related to IL cation. The dynamic coating of the capillary wall by positively charged entire could reverse the electroosmotic flow and improve separations. The association between free ionic additives and ionized analytes could not be neglected. ILs were also used as additives in micellar electrokinetic chromatography (MEKC). Different ILs have been tested as modifiers in this chromatographic technique by Mwongela and coworkers (Mwongela et al., 2003) but only BMIM BF<sub>4</sub> could improve peak efficiency and resolution of tested mixtures of ketones, phenols and enantiomers of binaphtyl derivatives. ILs can be used not only as additives but also as surfactants. This approach requires appropriate length of the alkyl tail of the IL cation enabling micelles formation in aqueous media (Borissowa et al., 2008). The practical utilization of long-chain ( $C_{12}$  and  $C_{14}$ ) alkylimidazolium ionic liquids as a new type of surfactant in MEKC was used to separate neutral analytes-methylresorcinol isomers and benzene derivatives. Newly synthesized chiral ILs as surfactants in MEKC have been described in literature (Rizvi & Shamsi, 2006). Chiral separation of two acidic analytes,  $(\pm)$ - $\alpha$ bromophenylacetic acid and (±)-2-(2-chlorophenoxy)propanoic acid (±)-(2-PPA) was achieved with both monomers and polymers of undecenoxycarbonyl-L-pryrrolidinol bromide and undecenoxycarbonyl-L-leucinol bromide at 25 mM surfactant concentration at pH 7.50. Authors claim that interaction of the acidic analytes with the cationic headgroup of chiral selectors contribute to observed the chiral recognition. Addition of chiral ILs could also improve enatioseparation using another chiral selector (Francois et al., 2007; Tran & Mejac, 2008). Two new chiral ILs (ethyl- and phenylcholine of bis(trifluoromethylsulfonyl) imide acting synergistically with classical cyclodextrins as chiral selectors, improved the enantioselectivity for 2-arylpropionic acids.

Ionic liquids added to the running electrolyte	Analyzed compounds	References	
alkylammonium salts	Water-insoluble dyes	Vaher et al., 2000	
tetramethylammonium tetrafluoroborate, 1-alkyl-3-methylimidazolium based ILs	Polyphenols in grape seed extracts	Yanes et al., 2000 Yanes et al., 2001	
1-alkyl-3-methylimidazolium(BMIM OMIM)based ionic liquids with different anions: [PF <sub>6</sub> ] <sup>-</sup> , [CH <sub>3</sub> COO] <sup>-</sup> . [CF <sub>3</sub> COO] <sup>-</sup> , [(CF <sub>3</sub> SO <sub>2</sub> ) <sub>2</sub> N] <sup>-</sup>	Carboxylic acids and phenols: p-ethylphenol, p- cresol,phenol, hydroquinone , resorcinol, pyrocatechol ,p-chloro- glycinol, pyrogallol,1,3- dihydroxynaphthalene.	Vaher et al., 2002 a,b	
1-ethyl-3-methylimidazolium chloride (EMIM Cl) and the hexafluorophosphate salt (EMIM PF <sub>6</sub> )	Chlorophenoxy and benzoic acid herbicides	Yu et al., 2005	
1-ethyl-3-methylimidazolium tetrafluoroborate tetraethylammonium tetrafluoroborate	Monohalogenated phenols	Cabovska et al.,2003	
dimethyldinonylammonium bromide	Carboxylates as copper complexes	Laamanen et al., 2005	
1-alkyl-3-methylimidazolium based ionic liquids	Nicotinic, isonicotinic, picolinic acids	Marszałł et al., 2006 b	
1-ethyl-3-methylimidazolium ,1-butyl-3- methylimidazolium, 1-pentyl-3- methylimidazolium, 1-heptyl-3- methylimidazolium tetrafluoroborates, 1- ethyl-3-methylimidazolium hexafluorophospha, 1-ethyl-3- methylimidazolium sulfate	Basic proteins: lysozyme, cytochrome c, trypsinogen, α-chymotrypsinogen A	Jiang et al., 2003	
1-butyl-3-methylimizolium	Anthraquinone extracts	Qi et al., 2004	
propane-1,3- bis(tripropylphosphonium)fluoride	Small organic anions	Krizek et al., 2009	
1-ethyl-3-methylimidazoium, 1-butyl-3- methylimidazoium tetrafluoroborates, 1-butyl-3-methylimidazoium hexafluorophosphate	Flavone derivatives	Qi et al., 2006	

Table 3. Use of ILs as background electrolytes.

## 7. Conclusion

The use of ILs in separation techniques has often been found to provide advantageous effects such as higher separation selectivity and efficiency of the systems. Recently developed ILs offer greater separation potential also for enantiomeric compounds. Special attention has been devoted to application of ILs as matrixes in matrix-assisted laser desorption ionization mass spectrometric analysis (MALDI-MS). Armstrong (Armstrong et al., 2001) was the first who noticed that low volatile ILs with good solvent properties could be suitable as liquid MALDI plates. To detect various types of molecules with good sensitivity and a wide detection range, new generation of ILs matrixes has been developed. It appeared that the cation of ILs used for this purpose should have  $pk_a > 11$  and proton affinity higher than 930 kJ mol<sup>-1</sup> (Crank & Armstrong, 2009). Quantification of large biomolecules such as proteins (Tholey et al., 2006) and synthetic polymers (Berthod et al., 2009) as well as low molecular weight compounds such as amino acids, sugars and vitamins (Zabet-Moghaddam et al., 2004) using ILs matrixes is a very promising approach of the last years. Additionally, considering environmental friendly properties of ILs, their separation applications will be further extensively explored.

## 8. References

- Abraham, M.H., Zissimos, A.M., Huddleston, J.C., Willauer, H.D., Rogers, R.D.& Acree, W.E. (2003). Some Novel Liquid Partitioning Systems:<sup>⊥</sup> Water–Ionic Liquids and Aqueous Biphasic Systems. *Ind. Eng. Chem. Res.*, Vol. 42 (No.3):413-418.
- Agasoster,T.(1998).Aqueous two-phase partitioning sample preparation prior to liquid chromatography of hydrophilic drugs in blood. *J Chromatogr B Biomed Sci Appl* Vol. 716 (No.1–2):293–298.
- Aguilera-Herrador, E., Lucena, R., Cardena, S. & Valcarcel, M. (2009). Ionic liquid-based single drop microextraction and room-temperature gas chromatography for on-site ion mobility spectrometric analysis. *J. Chromatogr. A* Vol. 1216 (No.29):5580-5587.
- Aguilera-Herrador, E., Lucena, R., Cardenas, S. & Valcarcel, M. (2008a). Ionic liquid-based single-drop microextraction/gas chromatographic/mass spectrometric determination of benzene, toluene, ethylbenzene and xylene isomers in waters, *J. Chromatogr. A* Vol. 1201 (No.1):106-111.
- Aguilera-Herrador, E., Lucena, R., Cardenas, S. & Valcarcel, M., (2008b). Determination of trihalomethanes in waters by ionic liquid-based single drop microextraction/gas chromatographic/mass spectrometry, *J. Chromatogr. A* Vol. 1209 (No.1-2):76-82.
- Albertsson, P.-Å. (1986). Partition of Cell Particles and Macromoleciles, third ed., Wiley, New York. p. 23
- Alonso, L. & Arce, A., Francisco, M., Rodriguez, O., Soto, A. (2007). Gasoline desulfurization using extraction with [C<sub>8</sub>mim][BF<sub>4</sub>] ionic liquid, *AIChE J.* Vol. 53 (No.12):3108-3115.
- Anderson, J.L. & Armstrong, D.W. (2003). High-stability ionic liquids. A new class of stationary phases for gas chromatography, *Anal.Chem.* Vol. 75 (No. 19): 4851-4858.
- Arce, A., Earle, M., Rodriguez, H. & Seddon, K.R. (2007). Separation of aromatic hydrocarbons from alkanes using the ionic liquid 1-ethyl-3methylimidazoliumbis{(trifluoromethyl) sulfonyl}amide, *Green Chem.* Vol. 9 (No.1):70-74.

- Arce, A., Earle, M.J., Rodriguez, H. & Seddon, K.R. (2007). Separation of Benzene and Hexane by Solvent Extraction with 1-Alkyl-3-methylimidazolium Bis{(trifluoromethyl)sulfonyl}amide Ionic Liquids: Effect of the Alkyl-Substituent Length, J. Phys. Chem. B Vol. 111 (No.18):4732-4736.
- Arce, A., Earle, M.J., Rodriguez, H., Seddon, K.R. & Soto, A. (2008). 1-Ethyl-3-methylimidazolium bis{(trifluoromethyl)sulfonyl}amide as solvent for the separation of aromatic and aliphatic hydrocarbons by liquid extraction extension to C<sub>7</sub>- and C<sub>8</sub>-fractions. *Green Chem.*, Volume: 10 (No.12):1294-1301.
- Arce, A., Earle, M.J., Rodriguez, H., Seddon, K.R. & Soto, A. (2009). Bis{(trifluoromethyl)sulfonyl}amide ionic liquids as solvents for the extraction of aromatic hydrocarbons from their mixtures with alkanes: effect of the nature of the cation, *Green Chem.* Vol. 11 (No.3):365-372.
- Armstrong, D.W., He, L. & Liu, Y.S.(1999). Examination of ionic liquids and their interactions with molecules, when used as stationary phase in gas chromatography, *Anal.Chem.* Vol. 71 (No. 17): 3873-3876.
- Armstrong, D.W., Zhang, Li-K., He, L. & Gross, M.L. (2001). Ionic Liquids as Matrixes for Matrix-Assisted Laser Desorption/Ionization Mass Spectrometry, Anal. Chem. Vol.73 (No.15): 3679–3686.
- Barber, D.W., Phillips, C.S.G., Tusa G. F. & Verdin, A. (1959). The chromatography of gases and vapours. Part VI. Use of the stearates of bivalent manganese, cobalt, nickel, copper, and zinc as column liquids in gas chromatography, J. Chem. Soc.18-24.
- Berthod, A. & Carda-Broch, S. (2004). Use of the ionic liquid 1-butyl-3-methylimidazolium hexafluorophosphate in countercurrent chromatography, *Anal. Bioanal. Chem.*, Vol.380 (No.1):168-177.
- Berthod, A. & Carda-Broch, S.http://www.mariecurie.org/annals/volume3/berthod.pdf
- Berthod, A. & Carda-Broch, S. (2003). A New Class of Solvents for CCC: The Room Temperature Ionic Liquids *,J. Liq. Chromatogr. Rel. Technol.*, Vol. 26 (No.9-10):1493-1508.
- Berthod, A., He, L. & Armstrong, D,W. (2001). Ionic liquids as stationary phases solvents for methylated cyclodextrines in gas chromatography, *Chromatographia* Vol. 53 (No.1-2): 63-68.
- Berthod, A., Ruiz-Angel, M.J. & Carda-Broch, S. (2008). Ionic liquids in separation techniques, *J.Chromatogr. A* Vol. 1184 (No. 1-2): 6-18.
- Berthod, A., Crank, J.A., Rundlett, K.I. & Armstrong, D.W.(2009). Second-generation ionic liquid matrix-assisted laser desorption/ionization matrix for effective mass spectrometric analysis of biodegradable polymers, *Rapid Commun. Mass Spectrom*.Vol.23 (No.21):3409-3422.
- Borissova, M., Palk, K. & Koel, M. (2008). Micellar electrophoresis using ionic liquids J. *Chromatogr. A* Vol. 1183 (No.1-2):192-195.
- Bridges, N.J.& Rogers, R.D. (2008). Can kosmotropic salt/chaotropic ionic liquid (salt/salt aqueous biphasic systems) be used to remove pertechnetate from complex salt waste, *Separation Science and Technology* Vol.43 (No.5): 1083-1090.

- Bridges, N.J., Gutowski, K.E. & Rogers, R.D. (2007). Investigation of aqueous biphasic systems formed from solutions of chaotropic salts with kosmotropic salts (salt-salt ABS), *Green Chem.* Vol. 9 (No.2): 177-183.
- Buszewski, B. & Studzińska, S. (2008). A review of ionic liquids in chromatographic and electromigration techniques, *Chromatographia* Vol. 68 (No. 1-2): 1-10.
- Buszewski,B., Kowalska,S. & Stepnowski,P. (2006). Influence of stationary phase properties on th separation of ionic liquid cations by RP-HPLC, *J.Sep.Sci.* Vol. 29 (No.8): 1116– 1125.
- Cabovska, B., Kreishman, G.P., Wassell, D.F. & Stalcup, A.M. (2003). Capillary electrophoretic and nuclear magnetic resonance studies of interactions between halophenols and ionic liquid or tetraalkylammonium cations, *J Chromatogr A* Vol.1007 (No.1-2):179–187.
- Carda-Broch, S., Berthod, A. & Armstrong, D.W. (2003). Solvent properties of the 1-butyl-3methylimidazolium hexafluorophosphate ionic liquid, *Anal. Bioanal. Chem.* Vol. 375 (No.2):191-199.
- Chapeaux, A., Sinomi, L.D., Runan, T.S., Stadherr, M.A. & Brennecke, J. (2008). Extraction of alcohols from water with 1-hexyl-3-methylimidazolium bis(trifluoromethylsulfonyl)imide, *Green Chem*. Vol. 10 (No.12):1301-1306.
- Chen, Y., Wang, Y., Cheng, Q., Liuand, X. & Zhang, S. (2009). Carbohydrates-tailored phase tunable systems composed of ionic liquids and water, *J.Chem. Thermodyn.* Vol.41 (No.9):1056–1059.
- Crank, J.A. & Armstrong, D.W. (2009).Towards a Second Generation of Ionic Liquid Matrices (ILMs) for MALDI-MS of Peptides, Proteins, and Carbohydrates, *J.Am.Soc.Mass Spectrom.* Vol.20 (No.10):1790-1800.
- Deng, Y., Chen, J. & Zhang, D.(2007). Phase Diagram Data for Several Salt + Salt Aqueous Biphasic Systems at 298.15 K, J. Chem. Eng. Data Vol. 52 (No.4): 1332-1335.
- Dimroth, K.; Reichardt, C.; Siepmann, T. & Bohlmann, F. (1963). Überpyridinium-N-phenolbetaine und ihre verwendung zur charakterisierung der polarität von lösungsmitteln. *Justus Liebigs Ann.Chem*. Vol. 661:1-37.
- Domínguez-Pérez, M., Tomé,L.I.N., Freire, M.G., Marrucho, I.M., Cabeza, O. & Coutinho, J.A.P. (2010). (Extraction of biomolecules using) aqueous biphasic systems formed by ionic liquids and aminoacids, *Separation and Purification Technol*. Vol.72 (No.1):85-91.
- Dreyer, S., Salim, P. & Kragl, U. (2009). Driving forces of protein partitioning in an ionic liquid-based aqueous two-phase system. *Biochem. Eng.J.* 46 (No.2):176-185.
- Dreyer, S. & Kragl, U. (2008). Ionic liquids for aqueouis two-phase extraction and stabilization of enzymes. *Biotechnol. Bioeng*. 99 (6): 1416-1424.
- Du, Z., Yuand, Y.-L. &, Wang, J.-H. (2007). Extraction of proteins from biological fluids by use of an ionic liquid/aqueous two-phase system, *Chem.–Eur.J.* Vol.13 (No.7):2130– 2137.
- Eckstein, M., Liese, A. & Kragl, U. (2004). Use of an ionic liquid in a two-phase system to improve an alcohol dehydrogenase catalysed reduction, *Chem.Commun.* Vol.40 (No.9): 1084-1085.

- Egorov, V.M., Smirnova, S.V. & Pletnev, I.V. (2008). Highly efficient extraction of phenols and aromatic amines into novel ionic liquids incorporating quaternary ammonium cation, *Sep. Purif. Technol.* Vol. 63 (No.3):710-715.
- Eβer, J., Wassercheid, P. & Jess, A. (2004). Deep desulfurization of oil refinery streams by extraction with ionic liquids, *Green Chem*.Vol. 6 (No.7):316-323.
- Fan, J., Fan, Y., Pei, Y., Wu, K., Wang, J. & Fan, M.(2008). Solvent extraction of selected endocrine-disrupting phenols using ionic liquids, *Sep. Purif. Technol.* Vol. 61 (No.3):324-331.
- Fletcher, K.A., Storey, I. A., Hendricks A. E., Pandey, S. & Pandey, S. (2001). Behavior of the solvatochromic probes Reichardt's dye, pyrene, dansylamide, Nile Red and 1pyrenecarbaldehyde within the room-temperature ionic liquid bmimPF<sub>6</sub>, *Green Chemistry* Vol. 3 (No.5):210–215.
- Flieger, J. & Czajkowska-Żelazko, A. (2011a). Ionic liquids in reversed-phase highperformance liquid chromatography of phenolic acids on different stationary phases, *Analytical Letters* in press
- Flieger, J.& Czajkowska-Żelazko, A. (2011b). Ionic liquids as mobile phase additives in reversed phase high performance liquid, *J.Liquid Chromatogr. Rel. Technol.* In press.
- Flieger, J. & Czajkowska-Żelazko, A. (2011c).Comparison of chaotropic salt and ionic liquid as mobile phase additives in reversed-phase high-performance liquid chromatography of biogenic amines. *J.Sep.Sci.* in press
- Flieger, J. (2006). The effect of chaotropic mobile phase additives on the separation of selected alkaloids in reversed-phase high-performance liquid chromatography, J. Chromatogr. A Vol. 1113 (No. 1-2): 37-44.
- Flieger, J. (2009). Effect of ionic liquids as mobile phase additives on chromatographic parameters of neuroleptic drugs in reversed-phase high-performance liquid chromatography, *Anal..Lett.* Vol. 42 (No. 11): 1632–1649.
- Flory, P.J. (1953). Principles of polymer chemistry, ISBN 9780801401343.
- Francois, Y., Varenne, A., Juillerat, E., Villemin, D. & Gareil, P. (2007). Evaluation of chiral ionic liquids as additives to cyclodextrins for enantiomeric separations by capillary electrophoresis, J. Chromatogr. A Vol. 1155 (No.2):134-141.
- Freire, M.G., Neves, C.M.S.S, Marrucho, I.M. & Lopes, J.N.C. (2010). High-performance extraction of alkaloids using aqueous two-phase systems with ionic liquids, *GreenChemistry* Vol.12 (No.10): 1715-1718.
- Gunduz, U. & Tolga, A. (2004). Optimization of bovine serum albumin sorption and recovery by hydrogels, *J. Chromatogr. B* Vol.807 (No.1): 13-16.
- Gutowski, K.E., Broker, G.A., Willauer, H.D., Huddleston, J.G., Swatloski, R.P., Holbreyand, J.D. & Rogers, R.D. (2003). Controlling the Aqueous Miscibility of Ionic Liquids: Aqueous Biphasic Systems of Water-Miscible Ionic Liquids and Water-Structuring Salts for Recycle, Metathesis, and Separations, J.Am.Chem.Soc. Vol.125 (No.22):6632– 6633.
- Han, D.,& Row, K.H. (2010). Recent Applications of Ionic Liquids in Separation Technology, *Molecules* Vol. 15 (No.4): 2405-2426.
- Hao,F.; Haddad, P.R. & Ruther, T. (2008). IC determination of halide impurities in ionic liquids, *Chromatographia* Vol.67 (No.5-6): 495–498.

- He, C., Li,S., Liu,H., Li,K., Liu, F. (2005). Extraction of testosterone and epitestosterone in human urine using aqueous two-phase systems of ionic liquid and salt, *J.Chromatogr.A* Vol.1082 (No.2): 143-149.
- He, L., Zhang, W., Zhao, L., Liu, X. & Jiang, S. (2003). Effect of 1-alkyl-3-methylimidazoliumbased ionic liquids as the eluent on the separation of ephedrines by liquid chromatography. J.Chromatogr. A 1007 (No.1-2): 39-45.
- He, Y., Pohl, J., Engel, R., Rothman, L. & Thomas, M. (2009). Preparation of ionic liquid based solid-phase microextraction fiber and its application to forensic determination of methamphetamine and amphetamine in human urine, J. Chromatogr. A Vol. 1216 (No.24):4824-4830.
- Hofmeister, F. (1888). Zur Lehre von der Wirkung der Salze Dritte Mittheilung, Arch. Exp. Pathol. Pharmakol., XXV, (No.1):1-30.
- Huddleston, J.G., Willauer, H.D., Griffinand, S.T. & Rogers, R.D. (1999). Aqueous Polymeric Solutions as Environmentally Benign Liquid/Liquid Extraction Media, *Ind.Eng.Chem.Res.* Vol.38 (No.7):2523–2539.
- Isildak, I. & Covington, A.K. (1993). Ion-selective electrode potentiometric detection in ionchromatography, *Electroanalysis* Vol.5 (No.9-10): 815-824.
- Jiang, Q., Qiu, H., Wang, X., Liu, X. & Zhang, S. (2008). Effect of ionic liquids as additives on the separation of bases and amino acids in HPLC. *J.Liquid Chromatogr. Rel.Technol.* 31 (No.10); 1448-1457.
- Jiang, T.F., Gu, Y.L., Liang, B., Li, J.B., Shi, Y.P. & Ou, Q.Y. (2003). Dynamically coating the capillary with 1-alkyl-3-methylimidazolium-based ionic liquids for separation of basic proteins by capillary electrophoresis, *Anal Chim Acta* Vol. 479 (No.2):249–254.
- Kaliszan, R., Marszałł, M.P., Markuszewski, M.J., Bączek, T. & Pernak, J.(2004) Suppression of deleterious effects of free silanols in liquid chromatography by imidazolium tetrafluoroborate ionic liquids. *J.Chromatogr. A* 1030 (No.1-2): 263-271.
- Khachatryn, K.S., Smirnova, S.V., Torocheshnikova, I.L., Shvedene, N.V., Formanovsky, N.V. & Pletnev, I.V.(2005). Solvent extraction and extraction-voltammetric determination of phenols using room temperature ionic liquid, *Anal. Bioanal. Chem.* Vol. 381 (No.2):464-470.
- Kosobucki, P. & Buszewski, B. (2008). Isotachophoretic separation of selected imidazolium ionic liquids, *Talanta* Vol. 74 (No.5): 1670–1674.
- Kowalska,S. & Buszewski,B. (2006). Effect of stationary phase polarity on the retention of ionic liquid cations in reversed phase liquid chromatography. J.Sep.Sci. Vol. 29 (No.17): 2625–2634.
- Krizek, T., Breitbach, Z.S., Armstrong, D.W., Tesarova, E. & Coufal, P. (2009). Separation of inorganic and small organic anions by CE using phosphonium based mono and dicationic reagents, *Electrophoresis*, Vol. 30 (No.22):3955-3963.
- Laamanen, P-L., Busi, S., Lahtinen, M. & Matilainen, R. (2005). A new ionic liquid dimethyldinonylammonium bromide as a flow modifier for the simultaneous determination of eight carboxylates by capillary electrophoresis, J Chromatogr A Vol.1095 (No.1-2):164–171.

- Li, S., He, C., Liu, H., Liand, K. & Liu, F. (2005a). Ionic liquid-based aqueous two-phase system, a sample pretreatment procedure prior to high-performance liquid chromatography of opium alkaloids, *J.Chromatogr. B* Vol.826 (No.1-2):58–62.
- Li, S.H., He, C.Y., Liu, H.W., Li K.A. & Liu, F. (2005b). Ionic liquid-salt aqueous two-phase system, a novel system for the extraction of abused drugs, *Chinese Chemical Letters* Vol.16 (No.8): 1074-1076.
- Liu, J.-F., Chi, Y.G., Peng, J.-F., Jiang, G.-B. & Jonsson, J.A. (2004). Ionic Liquids/Water Distribution Ratios of Some Polycyclic Aromatic Hydrocarbons, J. Chem. Eng. Data Vol. 49 (No.5):1422-1424.
- Liu, Q., Jiang, Y., Li, W., Hu, X., Xia, H., Liu, H. & Yang, P. (2006). Partitioning Behavior of Penicillin G in Aqueous Two Phase System Formed by Ionic Liquids and Phosphate, *Sep.Sci. Technol.* Vol.41 (No.12):2849–2858.
- Louros, C.L.S., Cláudio, A.F.M., Neves, C.M.S.S., Freire, M.G., Marrucho, I.M., Pauly, J. & Coutinho, J.A.P. (2010). Extraction of Biomolecules Using Phosphonium-Based Ionic Liquids + K<sub>3</sub>PO<sub>4</sub> Aqueous Biphasic Systems, *Int J Mol Sci.* Vol. 11(No.4): 1777–1791.
- Lui, Q., Xuesheng, H., Wang, Y., Yan, P., Xia, H. & Yu, J. (2005). Extraction og penicillin G by aqueous two-phase system of [BMIM] BF<sub>4</sub>/NaH<sub>2</sub>PO<sub>4</sub>, *Chin. Sci. Bull.* Vol.50 (No.15): 1582-1585.
- Lui, Q., Yu, J., Li, W.L., Hu, X.S., Xia, H.S., Liu, H.Z. & Yang, P. (2006). Partitioning behavior of penicillin G in aqueous two phase system formed by ionic liquids and phosphate, *Sep.Sci. Technol.* Vol. 41 (No.12): 2849-2858.
- Markowska, A. & Stepnowski, P. (2008). Simultaneous determination of ionic liquid cations and anions using ion chromatography with tandem ion exchange columns: a preliminary assessment, *Analytical Sciences*, 24 (No.10):1359-1361.
- Markuszewski, M.; Stepnowski, P. & Marszałł, M.P. (2004). Capillary electrophoretic separation of cationic constituents of imidazolium ionic liquids, *Electrophoresis* Vol. 25 (No.20): 3450–3454.
- Marszałł, M.P.& Kaliszan, R., (2007). Application of ionic liquids In liquid chromatography, *Critical Reviews in Analytical Chemistry* Vol. 37 (No.14): 127-140.
- Marszałł, M.P., Bączek, T. & Kalszan, R. (2006a). Evaluation of the silanol-suppressing potency of ionic liquids. *J.Sep.Sci.* Vol.29 (No.8): 1138-1145.
- Marszałł, M.P., Markuszewski, M.J. & Kaliszan, R. (2006b). Separation of nicotinic acid and its structural isomers using 1-ethyl-3-methylimidazolium ionic liquid as a buffer additive by capillary electrophoresis, *J Pharm Biomed Anal* Vol.41 (No.1):329–332.
- Marszałł, M.P., Bączek, T. & Kaliszan, R. (2005). Reduction of silanophilic interactions In liquid chromatography with the use of ionic liquids. *Anal.Chim.Acta* Vol.547 (No.2): 172-178.
- Martin-Calero, A., Pino, V., Ayala, J.H., Gonzalez, V. & Alfonso, A.M. (2009). Ionic liquids as mobile phase additives in high-performance liquid chromatography with electrochemical detection: Application to the determination of heterocyclic aromatic amines in meat-based infant foods. *Talanta* Vol.79 (No.3): 590-597.
- Matsumoto, M., Mochiduki, K., Fukunishi, K. & Kondo, K. (2004). Extraction of organic acids using imidazolium-based ionic liquids and their toxicity to Lactobacillus rhamnosus, *Sep. Purif. Technol.* Vol.40 (No.1):97-101.

- McFarlane, J., Ridenour, W.B., Luo, H., Hunt, R.D., DePaoli, D.W. & Ren, R.X. (2005). Room Temperature Ionic Liquids for Separating Organics from Produced Water *,Sep. Sci. Technol.* Vol.40 (No.6):1245-1265.
- Merchuk, J.C., Andrews, B.A. & Asenjo, J.A. (1998). Aqueous two-phase systems for protein separation: Studies on phase inversion, *J.Chromatogr.B Biomed.Appl.* Vol.711 (No.1-2):285-293.
- Mochizuki, Y. & Sugawara, K. (2008). Removal of Organic Sulfur from Hydrocarbon Resources Using Ionic Liquids, *Energy Fuels* Vol. 22 (No.5):3303-3307.
- Molíková, M., Markuszewski, M.J., Kaliszan, R. & Jandera, P. (2010a). Chromatographic behaviour of ionic liquid cations in view of quantitative structure-retention relationship, *J.Chromatogr. A* Vol.1217 (No.8): 1305-1312.
- Molikovaa, M., Studzinska,S., Kosobucki,P., Jandera,P. & Buszewski,B. (2010b). Determination of imidazolium and pyridinium ionic liquid cations by ion chromatography, *J.Liquid Chromatography and Related Technologies* Vol. 33 (No.2): 225-238.
- Mwongela, S.M., Numan, A., Gill, N.L., Agbaria, R.A. & Warner, I.M. (2003). Separation of Achiral and Chiral Analytes Using Polymeric Surfactants with Ionic Liquids as Modifiers in Micellar Electrokinetic Chromatography, *Anal. Chem.*Vol. 75 (No.22):6089-6096.
- Najdanovic-Visak, V., Canongia Lopes, J.N., Visak, Z.P., Trindade, J. & Rebelo, L.P.N. (2007).Salting-out in Aqueous Solutions of Ionic Liquids and K<sub>3</sub>PO<sub>4</sub>: Aqueous Biphasic Systems and Salt Precipitation, Int. J. Mol. Sci. Vol.8 (No.8):736–748.
- Najdanovic-Visak, V., Esperanca, J.M.S.S., Rechelo, L.P.N., Nunes da Ponte, M., Guedes, J.R., Seddon, K.R. & Szydlowski, J. (2002).Phase behaviour of room temperature ionic liquid solutions: an unusually large co-solvent effect in (water + ethanol), *Phys. Chem.* Vol. 4 (No.10): 1701-1703.
- Neves, C.M.S.S., Ventura, S.P.M., Freire, M.G., Marrucho, I.M. & Coutinho, A.P. (2009). Evaluation of Cation Influence on the Formation and Extraction Capability of Ionic-Liquid-Based Aqueous Biphasic Systems, *J.Phys.Chem.B* Vol.113 (No.15):5194– 5199.
- Pei, Y., Wang, J., Liu, L., Wu, K. & Zhao, Y. (2007).Liquid–Liquid Equilibria of Aqueous Biphasic Systems Containing Selected Imidazolium Ionic Liquids and Salts. J. Chem. Eng. Data Vol. 52 (No.5): 2026-2031.
- Pei, Y., Wang, J., Wu, K., Xuan, X. & Lu, X. (2009). Ionic liquid-based aqueous two-phase extraction of selected proteins, *Sep.Purif.Technol*. Vol.64 (No.3):288–295.
- Peng, J.-F., Liu, J.-F., Hu, X.-L. & Jiang, G.-B. (2007). Direct determination of chlorophenols in environmental water samples by hollow fiber supported ionic liquid membrane extraction coupled with high-performance liquid chromatography *J. Chromatogr. A* Vol. 1139 (No.2): 165-170.
- Pfruender, H., Amidjojo, M., Kragl, U. & Weuster-Botz, D. (2004). Efficient whole-cell biotransformation in a biphasic ionic liquid/water system, *Angew.Chem.Int.Ed.* Vol.43 (No.34):4529-4531.
- Poole, C. F. & Poole, S. K. (2010). Extraction of organic compounds with room temperature ionic liquids, *J.Chromatogr. A* 1217 (No.16): 2268-2286.

- Poole, C.F. (2004). Chromatographic and spectroscopic methods for the determination of solvent properties of room temperature ionic liquids, J. Chromatogr. A Vol. 1037 (No.1-2):49-82.
- Poole, C.F. (2007). Applications of ionic liquids in extraction, chromatography, and electrophoresis, *Adv. Chromatogr.* Vol. 45:89-124.
- Qi, S., Cui, S., Chen, X. & Hu, Z. (2004). Rapid and sensitive determination of anthraquinones in Chinese herb using 1-butyl-3-methylimidazolium-based ionic liquid with beta.-cyclodextrin as modifier in capillary zone electrophoresis, *J Chromatogr A* Vol 1059 (No.1-2):191–198.
- Qi, S., Li, Y., Deng, Y., Chen, Y., Chen, X. & Hu, Z. (2006) Simultaneous determination of bioactive flavone derivatives in Chinese herb extraction by capillary electrophoresis used different electrolyte systems—Borate and ionic liquids, J. Chromatogr. A Vol. 1109 (No.2):300-306.
- Qin, W. & Li, S.F.Y. (2002). An ionic liquid coating for determination of sildenafil and UK-103,320 in human serum by capillary zone electrophoresis-ion trap mass spectrometry, *Electrophoresis*, Vol. 23 (No.24):4110-4116.
- Qin,W.; Wei,H. & Li,S.F.Y. (2002). Separation of ionic liquid cations and related imidazole derivatives by α-cyclodextrin modified capillary zone electrophoresis, *Analyst* Vol.127 (No.4):490–493.
- Qiu, H., Jiang, S. & Liu, X. (2006a). N-Methylimidazolium anion-exchange stationary phase for high-performance liquid chromatography, J. Chromatogr. A Vol.1103 (No.2):265-270.
- Qiu, H., Jiang, S., Liu, X. & Zhao, L. (2006b).Novel imidazolium stationary phase for highperformance liquid chromatography, *J. Chromatogr. A* Vol. 1116 (No.1-2):46-50.
- Rito-Palomares, M. (2004). Practical application of aqueous two-phase partition to process development for the recovery of biological products, *J. Chromatogr. B* Vol. 807 (No.1): 3-11.
- Rizvi, S.A.A. & Shamsi, S.A. (2006).Synthesis, Characterization, and Application of Chiral Ionic Liquids and Their Polymers in Micellar Electrokinetic Chromatography, *Anal. Chem.* Vol. 78 (No.19):7061-7069.
- Rodriguez, O., Madeira, P.P. & Macedo, E.A. (2007). Amino-acid recovery using ionic liquids: Partitioning in water+ionic liquid systems. Proceedings of European Congress of Chemical Engineering (ECCE-6) Copenhagen, 16-20 September 2007.
- Roobol-Boza, M., Dolby, V., Doverskog, M., Barrefelt, A., Lindqvist, F., Oppermann, U.C., Van Alstine, K.K. & Tjerneld, F., (2004). Membrane protein isolation by in situ solubilization, partitioning and affinity adsorption in aqueous two-phase systems: Purification of the human type 1 11β-hydroxysteroid dehydrogenase, *J. Chromatogr. A* Vol. 1043 (No.2):217-223.
- Ruiz-Angel M.J., Carda-Broch, S. & Berthod, A (2006). Ionic liquids versus triethylamine as mobile phase additives in the analysis of β-blockers. *J.Chromatogr. A* 1119 (No.1-2): 202-208.

- Ruiz-Angel, M.J. & Berthod, A. (2008). Reversed-phase liquid chromatography analysis of alkyl-imidazolium ionic liquids: II. Effects of different added salts and stationary phase influence, *J.Chromatogr. A* Vol.1189 (No.1-2): 476-482.
- Ruiz-Angel, M.J. & Berthod, A. (2006). Reversed-phase liquid chromatography analysis of alkyl-imidazolium ionic liquids, *J.Chromatogr.A* Vol. 1113 (No.1-2): 101–108.
- Shehong, L., Chiyang, H., Huwei, L., Kean, L. & Feng, L. (2005). Ionic liquid-based aqueous two-phase system, a sample pretreatment procedure prior to high-performance liquid chromatography of opium alkaloids. *J.Chromatogr.* 826 (1-2): 58-62.
- Shetty, P.H., Poole, S.K. & Poole, C.F. (1990). Applications of ethylammonium and propylammonium nitrate solvents in liquid-liquid extraction and chromatography, *Anal. Chim. Acta* Vol. 236:51-62.
- Shetty, P.H., Youngberg, P.J., Kersten, B.R. & Poole, C.F. (1987). Solvent properties of liquid organic salts used as mobile phases in microcolumn reversed-phase liquid chromatography, *J. Chromatogr.A* Vol.411:61-79.
- Smirnova, S.V., Torocheshnikova, I.I., Formanovsky, A.A. & Pletnev, I.V. (2004). Solvent extraction of amino acids into a room temperature ionic liquid with dicyclohexano-18-crown-6, Anal. Bioanal. Chem. Vol. 378 (No.5):1369-1375.
- Soga, T. & Ross, G.A. (1999). Simultaneous determination of inorganic anions, organic acids and metal cations by capillary electrophoresis , J. Chromatogr., A Vol. 834 (No.1-2): 65-71.
- Soto, A., Arce, A. & Khoshkbarchi, M.K. (2005). Partitioning of antibiotics in a two-liquid phase system formed by water and a room temperature ionic liquid, *Sep. Purif. Technol.*, Vol. 44 (No.3):242-246.
- Stepnowski,P.; Muller,A.; Behrend,P.; Ranke,J. ;Hoffmann,J. & Jastorff,B. (2003). Reverse phase liquid chromatographic method for the determination of selected room temperature ionic liquids cations, J.Chromatogr.A Vol. 993(No.1-2) 173–178.
- Stuff,J.R. (1991).Separation of cations in buffered 1-methyl-3-ethylimidazolium chloridealuminum chloride ionic liquids by ion chromatography, *J.Chromatogr.A* Vol. 547: 484–487.
- Sun, Y., Cabovska, B., Evans, C.E., Ridgway, T.H. & Stalcup, A.M. (2005). Retention characteristics of a new butylimidazolium-based stationary phase, *Anal. Bioanal. Chem.* Vol. 382 (No.3):728-734.
- Sun,P., Armstrong, D.W. (2010). Ionic liquids in analytical chemistry, *Anal.Chim.Acta* Vol.661 (No. 1): 1-16.
- Swatloski, R.P., Visser, A.E., Reichert, W.M., Broker, G.A., Farina, L.M., Holbrey, J.D. & Rogers, R.D. (2002). On the solubilization of water with ethanol in hydrophobic hexafluorophosphate ionic liquids, *Green Chem.* Vol. 4 (No.2):81-87.
- Tang,F., Tao, L., Luo, X., Ding, L., Guo, M., Nie, Li. & Yao, S. (2006). Determination of octopamine, synephrine, and tyramine in Citrus herbs by ionic liquid improved 'green' chromatography. J.Chromatogr. A 1125 (No.2): 182-188.
- Tholey, A, Zabet-Mghaddam, M. & Heinzle, E. (2006). Quantification of Peptides for the Monitoring of Protease-Catalyzed Reactions by Matrix-Assisted Laser Desorption/Ionization Mass Spectrometry Using Ionic Liquid Matrixes, Anal.Chem. Vol.78 (No.1):291-297.

- Tran, C.D. & Mejac, I. (2008). Chiral ionic liquids for enantioseparation of pharmaceutical products by capillary electrophoresis, *J. Chromatogr. A* Vol. 1204 (No.2):204-209.
- Vaher, M., Koel, M. & Kaljurand, M. (2002a). Ionic liquids as electrolytes for nonaqueous capillary electrophoresis, *Electrophoresis* Vol.23 (No.2)::426–430.
- Vaher, M., Koel, M., Kaljurand, M. (2002b). Application of 1-alkyl-3-methylimidazoliumbased ionic liquids in non-aqueous capillary electrophoresis, *J Chromatogr A* Vol. 979 (No.1-2):27–32.
- Vaher, M., Koel, M. & Kaljurand, M. (2000). Non-aqueous capillary electrophoresis in acetonitrile using ionic-liquid buffer electrolytes, *Chromatographia* Vol.53 (No.1):S302–S306.
- Ventura, S.P.M., Neves, C.M.S.S., Freire, M.G., Marrucho, I.M., Oliveiraand, J. & Coutinho, J.A.P. (2009). Evaluation of Anion Influence on the Formation and Extraction Capacity of Ionic-Liquid-Based Aqueous Biphasic Systems, *J.Phys.Chem.B* Vol.113 (No.27): 9304–9310.
- Vidal, L., Psillakis, E., Domini, C.E., Grane, N. & Marken, F. (2007). An ionic liquid as a solvent for headspace single drop microextraction of chlorobenzenes from water samples, *Anal. Chim. Acta* Vol. 548 (No.1): 189-195.
- Vidal, S.T.M., Correla, M.J.N., Marques, M.M., Ismael, M.R. & Reis, M.T.A. (2004). Studies on the use of ionic liquids as potential extractants of phenolic compounds and metal ions, *Sep. Sci. Technol.*, Vol. 39 (No.9): 2155-2169.
- Vijayaraghavan, R., Vedaraman N., Surianarayanan, M. & MacFarlane, D.R. (2006). Extraction and recovery of azo dyes into an ionic liquid, *Talanta* Vol. 69 (No.5):1059-1062.
- Visak, Z.P., Canongia Lopes, J.N. & Rebelo, L.P.N.(2007). Ionic Liquids in Polyethylene Glycol Aqueous Solutions: Salting-in and Salting-out Effects, Monatsh. Chem. Vol.138:1153–1157.
- Wakai, C., Oleinikova, A., Ott, M. & Weingärtner, H. (2005). How Polar Are Ionic Liquids? Determination of the Static Dielectric Constant of an Imidazolium-based Ionic Liquid by Microwave Dielectric Spectroscopy, J. Phys. Chem. B Vol.109 (No.36):17028–17030
- Walter, H. & Johansson, G., (Ed.) (1994). Methods of Enzymology, Vol. 228 Academic Press, New York
- Wang, Q., Baker, G.A., Baker, S.N. & Colón, L.A. (2006). Surface confined ionic liquid as a stationary phase for HPLC, *Analyst* Vol. 131 (No.9):1000-1005.
- Weuster-Botz, D. (2007). Process intensification of whole-cell biocatalysis with ionic liquids. *Chem.Rec.*Vol. 7:334-340.
- Willauer, H.D., Huddleston, J.G. & Rogers, R.D. (2002). Solute Partitioning in Aqueous Biphasic Systems Composed of Polyethylene Glycol and Salt: The Partitioning of Small Neutral Organic Species, *Ind.Eng.Chem.Res.* Vol.41 (No.7):1892– 1904.
- Wu, B., Zhang, Y. & Wan, g H. (2008a). Phase Behavior for Ternary Systems Composed of Ionic Liquid + Saccharides + Water, J. Phys. Chem. B Vol. 112 (No.20):6426– 6429.

- Wu, B., Zhang, Y., Wang, H. & Yang, L.(2008b). Temperature Dependence of Phase Behavior for Ternary Systems Composed of Ionic Liquid + Sucrose + Water, J. Phys. Chem. B Vol. 112 (No.41): 13163–13165.
- Wu, B., Zhang, Y.M. & Wang, H.P.(2008c). Aqueous Biphasic Systems of Hydrophilic Ionic Liquids + Sucrose for Separation, J. Chem. Eng. Data Vol.53 (No.4):983– 985.
- Xiao, X., Zhao, L., Liu, X. & Jiang, S. (2004). Ionic liquids as additives In high performance liquid chromatography. Analysis of amines and the interaction mechanism of ionic liquids. *Anal.Chim.Acta* 519 (No.2): 207-211.
- Yanes, E.G., Gratz, S.R. & Stalcup, A.M. (2000). Tetraethylammonium tetrafluoroborate: A novel electrolyte with unique role in the capillary electrophoretic separation of polyphenols found in grape seed extracts. *Analyst* Vol 125 (No. 11):1919-1923.
- Yanes, E.G., Gratz, S.R., Baldwin, M.J., Robison, S.E. & Stalcup, A.M. (2001).Capillary electrophoretic application of 1-alkyl-3-methylimidazolium-based ionic liquids, *Anal.Chem.* Vol. 73 (No.15): 3838-3844.
- Yangyang, J., Hansong, X., Jiang, Y., Chen, G. & Huizhou, L. (2009). Hydrophobic ionic liquids-assisted polymer recovery during penicillin extraction in aqueous twophase system, *Chem.Eng. J.* Vol. 147 (No.1):22-26.
- Yu, L., Qin, W. & Li, S.F.Y. (2005). Ionic liquids as additives for separation of benzoic acid and chlorophenoxy acid herbicides by capillary electrophoresis, *Anal Chim Acta* Vol.547 (No.2):165–171.
- Zabet-Moghaddam, M., Heinzle, E. & Tholey, A. (2004). Qualitative and quantitative analysis of low molecular weight compounds by ultraviolet matrix-assisted laser desorption/ionization mass spectrometry using ionic liquid matrice, *Rapid Commun. Mass Spectrom.* Vol 18 (No.2): 141-148.
- Zafarani-Moattar, M.T. & Hamzehzadeh, S. (2009).Phase Diagrams for the Aqueous Two-Phase Ternary System Containing the Ionic Liquid 1-Butyl-3-methylimidazolium Bromide and Tri-potassium Citrate at T = (278.15, 298.15, and 318.15) K, *J. Chem. Eng. Data* Vol. 54 (No.3): 833-841.
- Zafarani-Moattar, M.T. & Hamzehzadeh, S. (2007). Liquid–Liquid Equilibria of Aqueous Two-Phase Systems Containing 1-Butyl-3-methylimidazolium Bromide and Potassium Phosphate or Dipotassium Hydrogen Phosphate at 298.15 K, J. Chem. Eng. Data Vol. 52 (No.5):1686–1692.
- Zhang, W., He, L., Gu, Y., Liu, X. & Jiang, S. (2003). Effect of ionic liquids as mobile phase additives on retention of catecholamines in reversed-phase high-prformance liquid chromatography. *Anal.Lett.* 36 (No.4): 827-838.
- Zhang, Y. & Cremer, P.S. (2006). Interactions between macromolecules and ions: the Hofmeister series, *Current opinion in Chemical Biology* Vol. 10 (No.6): 658-663.
- Zhang, Y., Wang, H. & Yang, L.(2008). Temperature Dependence of Phase Behavior for Ternary Systems Composed of Ionic Liquid + Sucrose + Water, J. Phys. Chem. B Vol.112 (No.41):13163–13165.
- Zhang, Y., Zhang, S., Chen, Y. & Zhang, J.(2007). Aqueous Biphasic Systems Composed of Ionic Liquid and Fructose, Fluid Phase Equilib. Vol.257 (No.2):173–176.

- Zhou, Q., Bai, H., Xie, G. & Xiao, J. (2008). Temperature-controlled ionic liquid dispersive liquid phase micro-extraction, *J. Chromatogr. A* Vol. 1177 (No.1):43-49.
- Zhu, Z., Guan, Y. & .Li, M. (2001). Applications of Aqueous Two-phase Systems in Extraction, *J.Chem.Ind.Eng.* Vol.52:1039–1048.







Applications of Ionic Liquids in Science and Technology Edited by Prof. Scott Handy

ISBN 978-953-307-605-8 Hard cover, 516 pages **Publisher** InTech **Published online** 22, September, 2011 **Published in print edition** September, 2011

This volume, of a two volume set on ionic liquids, focuses on the applications of ionic liquids in a growing range of areas. Throughout the 1990s, it seemed that most of the attention in the area of ionic liquids applications was directed toward their use as solvents for organic and transition-metal-catalyzed reactions. Certainly, this interest continues on to the present date, but the most innovative uses of ionic liquids span a much more diverse field than just synthesis. Some of the main topics of coverage include the application of RTILs in various electronic applications (batteries, capacitors, and light-emitting materials), polymers (synthesis and functionalization), nanomaterials (synthesis and stabilization), and separations. More unusual applications can be noted in the fields of biomass utilization, spectroscopy, optics, lubricants, fuels, and refrigerants. It is hoped that the diversity of this volume will serve as an inspiration for even further advances in the use of RTILs.

#### How to reference

In order to correctly reference this scholarly work, feel free to copy and paste the following:

Jolanta Flieger and Anna Czajkowska-Zelazko (2011). Ionic Liquids in Separation Techniques, Applications of Ionic Liquids in Science and Technology, Prof. Scott Handy (Ed.), ISBN: 978-953-307-605-8, InTech, Available from: http://www.intechopen.com/books/applications-of-ionic-liquids-in-science-and-technology/ionic-liquids-in-separation-techniques



## InTech Europe

University Campus STeP Ri Slavka Krautzeka 83/A 51000 Rijeka, Croatia Phone: +385 (51) 770 447 Fax: +385 (51) 686 166 www.intechopen.com

#### InTech China

Unit 405, Office Block, Hotel Equatorial Shanghai No.65, Yan An Road (West), Shanghai, 200040, China 中国上海市延安西路65号上海国际贵都大饭店办公楼405单元 Phone: +86-21-62489820 Fax: +86-21-62489821 © 2011 The Author(s). Licensee IntechOpen. This chapter is distributed under the terms of the <u>Creative Commons Attribution-NonCommercial-ShareAlike-3.0 License</u>, which permits use, distribution and reproduction for non-commercial purposes, provided the original is properly cited and derivative works building on this content are distributed under the same license.



