Innovative Biological Solutions to Challenges in Sustainable Biofuels Production

Xiaohan Yang^{1,2} et al.*

¹Biosciences Division, Oak Ridge National Laboratory

²BioEnergy Science Center, Oak Ridge National Laboratory, Oak Ridge

USA

1. Introduction

The rising prices, declining supplies, and concerns about environmental safety and energy security associated with the use of fossil fuels are driving the development and use of biofuels (Gonzalez-Garcia et al., 2010; Markevicius et al., 2010; Singh et al., 2010; Sahin, 2011). Biofuels in general can be defined as liquid, gas and solid fuels predominantly produced from biomass (Demirbas, 2008). In this chapter, we will specifically focus on liquid biofuels which have attracted world-wide attention due to their renewability, sustainability, common availability, reduction of greenhouse gas (GHG) emissions, and biodegradability (Demirbas, 2009; Gonzalez-Garcia et al., 2010; Balat, 2011). Currently there are two major types of liquid biofuels, bioalcohol and biodiesel, as alternatives to gasoline and diesel fuel, respectively. Among the various bioalcohols, bioethanol is currently the most widely used and biobutanol has great growth potential in the future due to its significant properties including high energy content, hydrophobicity, blending ability, compatibility with combustion engines, and octane rating (Kumar & Gayen, 2011). To date, liquid biofuels have been mainly produced in the U.S., Brazil and several European countries (Fig. 1A). Furthermore, there is a regional difference in the preference for biofuels types, with bioethanol preferentially produced in the American and Asian countries (e.g., U.S., Brazil, China, and Canada) while biodiesel is preferentially produced in European countries (e.g., Germany, France) (Fig. 1B).

Bioethanol can be produced from three categories of raw materials: simple sugars, starch, and lignocelluloses (Balat, 2011). Biomass feedstock for biodiesel production is under active development worldwide, with rapeseed and sunflower oils predominating in Europe, palm oil in tropical countries, and soybean oil and animal fats in the United States; and development of additional feedstocks such as *Jatropha* oil and algae for biodiesel is also underway (Dyer *et al.*, 2008; Knothe *et al.*, 2009). In particular, microalgal oil is one of the major renewable biofuels with great potential for replacing petroleum-based liquid fuels (Cooper *et al.*, 2010).

^{*} Ting Li¹, David Weston¹, Abhijit Karve¹, Jessy L. Labbe¹, Lee E. Gunter^{1,2}, Poornima Sukumar¹, Anne Borland³, Jin-Gui Chen¹, Stan D. Wullschleger⁴, Timothy J. Tschaplinski^{1,2} and Gerald A. Tuskan^{1,2} ¹Biosciences Division, Oak Ridge National Laboratory, USA

²BioEnergy Science Center, Oak Ridge National Laboratory, Oak Ridge, USA

³Newcastle Institute for Research on Sustainability, Newcastle University, Newcastle Upon Tyne, UK

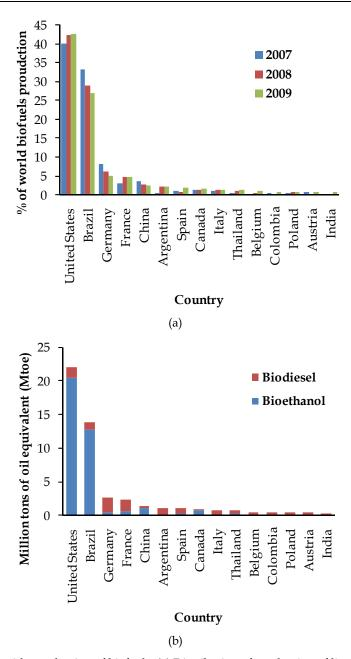


Fig. 1. World-wide production of biofuels. (a) Distribution of production of liquid biofuels (i.e., bioethanol and biodiesel) in the years 2007 – 2009, and (b) production of bioethanol and biodiesel in the year 2009. Drawn from data obtained from http://www.plateforme-biocarburants.ch

Although biofuels have advantages over fossil fuels, the use of biomass does not automatically imply that its production, conversion, and utilization are sustainable given the potential conflict between land use for food versus fuel (Markevicius *et al.*, 2010; Payne, 2010). In this chapter, we will first describe the challenges in the sustainable production of liquid biofuels and then discuss the novel biological approaches for solving these challenges.

2. Challenges in sustainable biofuel production

Currently sustainable biofuel production faces several major challenges: 1) Biofuel versus food competition, 2) limited biomass production, 3) recalcitrance of biomass for biofuel production, and 4) less-than-ideal physical properties of biofuels. We will discuss each of these challenges below.

2.1 Biofuel versus food competition

Biofuel crops are generally planted on agricultural land and most of the current bioenergy crops are also used as food or animal feed. Such dual-use crops include barley, maize, rice, rye, sorghum, wheat, cassava, potato, sugar beet, sugarcane, rapeseed, and soybean (Gerbens-Leenes et al., 2009; Sahin, 2011). To date, almost all bioethanol has been produced from food sources such as grain or sugarcane (Mussatto et al., 2010; Somerville et al., 2010) and expanding biofuel production from such feedstocks is likely to exacerbate food insecurity and political instability (Payne, 2010). If terrestrial biofuels are to replace ~90 EJ (= 90x1018 J) mineral oil-derived transport fuels, large areas of good agricultural land will be required: about 5x108 ha in the case of biofuels from sugarcane or oil palm and at least 1.8-3.6x109 ha in the case of ethanol from wheat, corn, or sugar beet, an area that is equivalent to the current worldwide cropland (~1.8x109 ha) (Reijnders, 2009). Moreover, bioenergy crops will potentially compete with food crops for inputs such as water and nutrients. Agriculture accounts for ~70% of all the world's freshwater withdrawals (Rosegrant et al., 2009) and a decline in water availability is already a major constraint on agricultural productivity and global food security (de Fraiture et al., 2008). Thus, sustainable production of biofuel feedstocks requires the use of land that is not required or is not suitable for food production (Marko et al., 2009; Reijnders, 2009; Fritsche et al., 2010). Development of new capabilities for biomass production on marginal or abandoned land with minimized water and nitrogen supply would be the best strategy to avoid the biofuel versus food competition. We will discuss several specific approaches to implement this strategy, such as introduction of new crops (see Section 3.1) and transgenic crops (see Section 3.2) that have high water use efficiency (WUE) and nitrogen use efficiency (NUE).

2.2 Limited supply of biomass for biofuel production

A major constraint on bioethanol production is the availability of biomass feedstock (Balat, 2011). Currently biofuel production accounts only for a small portion (~2%) of the 1,200 billion liters of annual gasoline consumption worldwide (de Fraiture *et al.*, 2008) and the contribution of biodiesel to global transportation fuel consumption is only 0.14% (Courchesne *et al.*, 2009). Assuming that 50% of the energy content of the feedstock can be recovered as liquid biofuels, the potential of global woody biomass is predicted to produce 73.8 million tonnes (3.1 EJ) of liquid biofuels in the year 2020, accounting for only 2.6% of the

global forecasted transportation fuel consumption (117 EJ) (Asikainen, 2010). The production of biofuels from lignocellulose is limited by the amount of plant biomass, as demonstrated by the estimation that lignocellulosic biomass harvested from all switchgrass, hybrid poplar, corn stover, and wheat straw in the United States could produce 10.31 billion gallons of ethanol or 8.27 billion gallons of butanol, which could replace 6.97 or 7.55 billion gallons of gasoline, respectively, leaving a significant gap from the target of 21 billion gallons of biofuels per year (Swana et al., 2011). The major economic factor affecting the input costs of biodiesel production is the feedstock, which is about 75-80% of the total operating cost (Demirbas, 2010). Likewise, the biggest challenge for meeting current and future targets in biodiesel production is the limited supply of feedstocks, which necessitates an increase in the efficiency of plant oil production (Durrett et al., 2008; Li et al., 2010). Limitations in biomass quantity may be attributed to environmental and biochemical constraints on net photosynthetic productivity (Schaub & Vetter, 2008). We will discuss specific approaches for increasing biomass supply for biofuel production, such as the selection of feedstocks for biomass production on marginal land (see Section 3.1), genetic improvement in biofuel yield (see Sections 3.2), and utilization of beneficial microorganisms to increase the yield of bioenergy crops (see Sections 3.4).

2.3 Recalcitrance of biomass for biofuel production

Developing non-food, "next-generation" feedstocks such as lignocellulosic biomass has the potential to meet most of the global transportation fuel needs without impacting negatively on food security (Abramson et al., 2010). A major bottleneck for conversion of lignocellulosic biomass to simple sugars (saccharification), to be subsequently converted microorganisms into ethanol or other products, is the recalcitrance to enzymatic saccharification (Chen & Dixon, 2007; Lionetti et al., 2010). Recalcitrance is mainly due to the heterogeneity and molecular structure of lignocellulose where cellulose is arranged into a network of tight, inter-chain hydrogen bonds that form a crystalline core of microfibrils, embedded in a matrix of hemicellulosic polysaccharides that are covalently linked to lignin, a highly complex aromatic polymer (Vega-Sanchez & Ronald, 2010). Lignin contributes to biomass recalcitrance and consequently increases the costs associated with conversion (Simmons et al., 2010; Vega-Sanchez & Ronald, 2010). Lignins are complex aromatic biopolymers, consisting of (mainly) syringyl (S), guaiacyl (G), and p-hydroxyphenyl (H) units (Simmons et al., 2010). Variations in lignin content and its S-G monomer composition is directly associated with the yield of fermentable sugars (Lee & Voit, 2010). Pectin that embeds the cellulose-hemicellulose network affects the exposure of cellulose to enzymes and consequently the process of saccharification (Lionetti et al., 2010). The lack of efficient biocatalysts and microorganisms to convert lignocellulosic raw materials into liquid fuels is a further bottleneck for sustainable adoption of next-generation feedstocks (Liu & Khosla, 2010). We will discuss several approaches to address the biomass recalcitrance issue, including genetic modification of cell walls (see Section 3.2) and engineering of microorganisms for biomass conversion (see Section 3.3).

2.4 Less-than-ideal physical properties of biofuels

The physical properties of current liquid biofuels including bioalcohol and biodiesel are less-than-ideal for applications in transportation. Although bioethanol currently dominates the biofuel market, some of its inherent physical properties, such as low energy content and

incompatibility with existing fuel distribution and storage infrastructure, limit its economic use (Peralta-Yahya & Keasling, 2010). Biobutanol is a viable alternative to bioethanol because it has a higher energy content and lower solubility in water, can be transported through existing pipelines, and can be used to supplement both gasoline and diesel fuels (Fortman et al., 2008). However, biobutanol has its own shortcomings: it is produced at a lower titer, is much more toxic than ethanol, and requires more energy than ethanol for distillation-based purification from fermentation broth, due to its high boiling-point (Fortman et al., 2008). For example, the energy yield of n-butanol is about half that of ethanol from corn or switchgrass using current acetone-butanol-ethanol (ABE) technology and the low yield increases n-butanol's life-cycle greenhouse gas emission for the same amount of lower heating value (LHV) compared to ethanol (Pfromm et al., 2010). Also, the net energy (6.53 M]/L) generated during corn-to-biobutanol conversion is greater than that (0.40 M]/L) of the corn-derived bioethanol (Swana et al., 2011). Although biodiesel obtained from some oil crops, such as Calophyllum inophyllum, Azadirachta indica, Terminalia catappa, Madhuca indica, Pongamia pinnata, and Jatropha curcas oils meet current biodiesel standards in both the European Union (EN 14214) and the United States (ASTM D 6751 02), none of the current biodiesel products can be considered to be the "ideal" alternative that matches all of the key fuel properties that ensure the best diesel engine performance (Pinzi et al., 2009). Plant oils are mostly composed of long-chain (C16 and C18) fatty acids (FAs) such as palmitate (16:0), stearate (18:0), oleate (18:1), linoleate (18:2), and linolenate (18:3), and these FAs differ from each other in terms of acyl chain length and number of double bonds, leading to different physical properties (Durrett et al., 2008). One of the major problems associated with biodiesel properties is the poor flow at low temperatures due to the predominant components of long-chain (C16 and C18) FAs in oil produced from biomass feedstock such as oil seeds and algae (Knothe et al., 2009). For example, the cloud point (i.e., below the cloud point, the formation of crystals clogs the diesel injection) of bio-oil is higher than that of fossil diesel, particularly for oil obtained from some major tropical bioenergy crops such as palm (Abolle et al., 2009a; Abolle et al., 2009b). The presence of saturated methyl esters longer than C12 significantly increases the cloud point, even when blended with conventional diesel fuel (Durrett et al., 2008). Therefore, the current forms of pure biodiesel are not suitable for use in colder climates. We will discuss genetic improvement of biofuel quality as a possible strategy to address the limitations in physical properties of liquid biofuels (see Section 3.2.2).

3. Biological solutions

3.1 Development of new crops for biomass production on marginal lands

To address the two challenges "biofuel versus food competition (Section 2.1)" and "limited supply of biomass for biofuel production (Section 2.2)", it is crucial to find ways to produce biomass on marginal lands that are not useful for food production. For many locations around the world, marginal lands represent a valuable resource that could prove to be a viable option for bioenergy crop production. However, crops will need to be tailored to such water-limited and degraded regions, as current biomass crops (e.g., poplar, sugarcane) are poorly suited for biomass production on such lands without irrigation and proper fertilization. Therefore, land-based biofuel crops with high WUE, drought tolerance, and NUE, as well as aquatic biofuel crops, such as microalgae, have great potential for biofuel production on non-agricultural lands.

3.1.1 Land-based biofuel crops with high WUE and drought tolerance

Several emerging or potential bioenergy crops such as Agave, sweet sorghum, and Jatropha are suitable for production on marginal land because of their high drought tolerance and/or WUE. Succulent species of the genus Agave have been cultivated for centuries as sources of alcohol and fibres from rain-fed semi-arid lands. Certain species have been reported to display annual above ground productivities that are comparable to those of the most wateruse efficient C3 or C4 crops but with only 20% of the water required for cultivation (Borland et al., 1999). Such characteristics have provoked interest in the potential of Agave as a sustainable source of bioenergy feedstock that will not compete with food and fodder production, whilst offering potential for carbon sequestration on marginal and degraded land (Davis et al., 2011). The desirable traits of high productivity and water conservation in Agave can be attributed to the operation of crassulacean acid metabolism (CAM), a specialized mode of photosynthetic CO₂ acquisition (Fig. 2). CAM is expressed on a background of Rubisco-mediated CO₂ fixation via the engagement of nocturnal CO₂ uptake catalysed by phosphoenolpyruvate carboxylase (PEPC) and subsequent day-time decarboxylation processes. In CAM plants like Agave, stomata open at night when evapotranspiration rates are low and atmospheric plus respiratory CO₂ is fixed in the cytosol by PEPC. The 3-C substrate phosphoenolpyruvate (PEP) is formed from the glycolytic breakdown of carbohydrates. The final 4-C product, malic acid, is stored in a large central vacuole. During the day, malate exits the vacuole and is decarboxylated through the single or combined action of three enzymes (depending on plant species): NADP malic enzyme (NADP-ME), NAD-ME, and phosphoenolpyruvate carboxykinase (PEPCK). In addition to the 3-C products PEP or pyruvate, CO_2 is released at a high internal partial pressure (pCO₂). This is accompanied by stomatal closure and transpirational water loss is curtailed. By opening their stomata during the cooler night time, CAM plants lose far less water than they would during the warmer day time, and thus Agave spp. have lower seasonal water requirements than other bioenergy crops such as corn, sugarcane, Miscanthus, and poplar (Somerville et al., 2010). Agave avoids dehydration via structural adaptations such as leaf succulence, and shrinkage of the root cortex (hydraulic isolation) can occur at modest soil deficits with cavitation of the root xylem, curtailing water loss from storage tissues to a drying soil (North et al., 2004). Besides having relatively low requirements for water and nutrients, species such as A. tequilana, A. mapisaga and A. salmiana can provide high yield and high quality biomass for biofuel production. The typically low rates of transpiration in Agave leaves obviate the requirement for a highly lignified xylem and so lignin contents are relatively low (3–15% by dry weight) whilst cellulose content is relatively high (up to 68%) (Davis et al., 2011). Agave biomass can be harvested year-round, producing up to 500 metric tons (green) of biomass per hectare annually (Austin, 2010a; Austin, 2010b). Some Agave cultivars possess higher sugar content than sugarcane in Brazil, higher cellulose content than the fastest-growing Eucalyptus, and more dry biomass than the genetically-modified poplar trees (Austin, 2010b). Therefore, Agave has the potential to become a new bioenergy crop due to its high water use efficiency (3 - 6 fold higher than C4 or C3 plants, respectively) (Borland et al., 2009), drought tolerance, high yield, and high quality of biomass. One major limitation in the development of Agave into an important biomass feedstock is that there is essentially no genomics-based knowledge to inform improvement strategies for bioenergy purposes. Recently, we initiated an Agave genomics project at Oak Ridge National Laboratory (USA) to obtain a genomic and biochemical-based understanding of CAM in Agave necessary for its consideration as a biofuel feedstock. Several other Agave

transcriptome sequencing projects have been initiated in the United Kingdom (J Hartwell, personal communication) and Mexico (Simpson *et al.*, 2011).

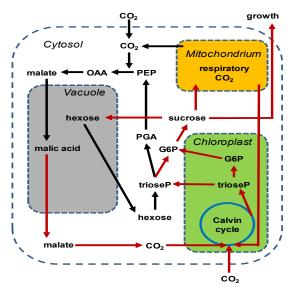


Fig. 2. The CAM pathway. G6P, glucose 6-phosphate; PEP, phosphoenolpyruvate; OAA, oxaloacetate. Red and black arrows represent light-and dark-period reactions, respectively. Adapted from Holtum et al. (2005), Borland et al. (2009), and Wild et al. (2010).

Sweet sorghum is a potential feedstock for bioalcohol production, with advantages in hot and dry climatic conditions over alternatives, such as sugarcane or maize (Raghuwanshi & Birch, 2010) because it has higher tolerance to salt and drought compared to sugarcane and corn that are currently used for biofuel production. Moreover, the high carbohydrate content of sweet sorghum stalk is similar to sugarcane, but its water and fertilizer requirements are much lower than sugarcane (Almodares & Hadi, 2009).

Jatropha (*J. curcas* L.) has gained much attention for biodiesel production in tropical and sub-tropical countries because of its hardiness, ease of propagation, drought tolerance, high oil content, rapid growth, adaptation to wide agro-climatic conditions, and multiple uses of the plant as a whole (Divakara *et al.*, 2010). Jatropha, known commonly as physic nut, is native or naturalized to parts of Asia, Africa and Central/South America, and has been identified as a multipurpose species with many attributes that give it considerable potential as a biodiesel crop in different parts of the world (Gubitz *et al.*, 1999). It has been shown that the seed kernel of this member of the Euphorbiaceae or spurge family contains 40-60% (w/w) oil deemed unsuitable for cooking due to the presence of toxic esters (Shah *et al.*, 2004). The seed oil of Jatropha was used as a diesel fuel substitute during World War II (Agarwal, 2007), and in more recent years the unmodified Jatropha oil and blends with diesel fuel (Banerji *et al.*, 1985; Jones & Miller, 1991) and transesterified oil esters were tested as an alternative fuel for Thailand (Takeda, 1982; Ishii & Takeuchi, 1987). Despite the growing interest in Jatropha as a biofuel feedstock, it lacks improved germplasm and, until recently, active breeding programs had been lacking. Major germplasm collections for

Jatropha are now found in India (Kaushik *et al.*, 2007; Sunil *et al.*, 2008), Africa, and the Philippines. Information on genetic diversity in Jatropha is still limited since most studies have concentrated on accessions from India where the shrub was brought by the Portuguese. Due to its relatively small genome (2C value of 0.85 pg, in the same size range as that of rice) (Carvalho *et al.*, 2008), Jatropha could become a model woody crop for biodiesel production. Genetic and genomic resources for this emerging biofuels crop are becoming available including a transformation system (Li *et al.*, 2008), a 100x coverage of the *J. curcas* genome sequence (http://www.lifetechnologies.com/news-gallery/press-releases/2010/life-techologies-ad-sg-biofuels-complete-sequece-of-jatropha-geo.html), and a growing library of expressed sequence tags (ESTs) from developing and germinating Jatropha seeds (Costa *et al.*, 2010).

3.1.2 Land-based biofuel crops with high nitrogen use efficiency

Nitrogen use efficiency (NUE) is dependent on many factors including soil nitrogen (N) availability, uptake and assimilation, and carbon-nitrogen flux, and is one of the major limiting factors in increasing crop productivity (Pathak et al., 2008; Raghuram et al., 2008). Although NUE can be calculated in a number of ways (Good et al., 2004), a simple yet useful metric is yield per unit of available N in the soil (Kant et al., 2011). Kant and colleagues (2011) suggest that plant N use can be divided into two general stages. The first stage is characterized by N uptake, assimilation into organic compounds (e.g., amino acids), and storage. All of these processes contribute to biomass accumulation. The second stage represents the proportion of N that is allocated to the final yield product (e.g., grain, fruit, and biomass). Relative to traditional agronomic crops, both stages must be considered when assessing next generation bioenergy feedstocks (e.g., lignocellulosic crops). For example, the current land use strategy is to relegate bioenergy crops to marginal lands thereby lessening competition with food crops for limiting arable soils. This would have a direct impact on available N and subsequent plant N uptake and assimilation. In regard to the second stage, lignocellulosic bioenergy crops are often perennial with a biomass yield component. By contrast, traditional agronomic crops are often annual with yield components consisting of grain or fruit. Therefore, allocation within a life-cycle context will be an important component and target for NUE improvement of bioenergy feedstocks. Here, we will discuss NUE in the context of next generation bioenergy crops with a focus on N uptake and assimilation, allocation in a life-cycle and growth habit context, and the interaction of N uptake and allocation driven by genetic controls on root architecture.

3.1.2.1 Nitrogen uptake and assimilation

Stage one of the above NUE model is driven by N uptake and assimilation. In agricultural soils, the predominant form of N is nitrate and to a lesser extent ammonium (Crawford & Forde, 2002). Both high- and low-affinity transporters mediate nitrate uptake and transport. In *Arabidopsis*, for example, there are three main classes of nitrate transporters represented by over 67 genes (Kant *et al.*, 2011). After entering the cell, nitrate is reduced to nitrite by nitrate reductase, and nitrite is further reduced to ammonium in plastids by nitrite reductase (Crawford & Forde, 2002). Ammonium is then assimilated into amino acids through the GOGAT (glutamine synthetase/glutamate synthase) cycle. A number of studies have attempted to increase NUE through the expression of genes associated with N uptake and assimilation. For example, Fraisier et al. (2000) constitutively expressed a high-affinity transporter in *Nicotiana*. Although nitrate influx was enhanced, there was no phenotypic

difference or measurable change in NUE. Similar results were obtained with genetic approaches to alter the expression of nitrate and nitrite reductase N assimilation genes. In these studies, enzyme abundance was increased but complex regulatory feedbacks resulted in no detectable phenotypic improvement (Good *et al.*, 2004). There has been some success with the overexpression of glutamine synthetase, where a 30% increase in kernel number was reported (Hirel *et al.*, 2006). However, no successful commercial lines have been developed using this approach (Kant *et al.*, 2011), which highlights the challenge in transferring laboratory results to field-based applications.

Given that the predominant form of N is nitrate in agriculture soils, we often overlook the potential for organic N source (e.g., amino acids, peptides, etc.) to contribute to overall plant nutritional status. To date, all plant species tested have the ability to acquire amino acids (Lipson & Nasholm, 2001; Nasholm et al., 2009). This includes species that interact with all major mycorrhizal types and non-mycorrhizal types as well. Numerous studies suggest that organic N is an important mineral substrate in the arctic, boreal, temperate, Mediterranean shrubland, and alpine ecosystems (Nasholm et al., 2009). Our understanding of the mechanism by which organic N enters plant cells and is assimilated is quite limited relative to uptake of nitrate and ammonium. There are numerous amino acid transporters belonging to multiple families (Rentsch et al., 2007), yet few have been functionally characterized. Only a handful of studies have investigated how acquired amino acids are assimilated into the N pathway (Schmidt & Stewart, 1999; Thornton & Robinson, 2005; Persson et al., 2006). Based on their results, it appears that amino acids are more likely to be transaminated rather than deaminated and are able to move into shoots. Mycorrhizal associations are known to facilitate proteolysis of soil nitrogenous compounds and enhance the uptake of organic N to plant hosts (see Section 3.4). For sustainable production of bioenergy feedstocks on marginal lands, strategies for increasing NUE through improvement of organic uptake and assimilation should be considered. Possible strategies include a greater understanding and thus modification of the organic N assimilation pathway, and directed plant-microbe interactions (see Section 3.4).

3.1.2.2 Carbon allocation and NUE in annual versus perennial crops

A key challenge for the production of next generation bioenergy feedstocks is increasing yields while maintaining sustainability. As mentioned previously, the existing agricultural concept of NUE relates N uptake to yield (Moll et al., 1982), generally in terms of grain production, and thus has severe limitations in comparing annual to perennial crops. In ecological studies, NUE is associated with whole-plant physiology, the assimilation of N, and other nutrients that are necessary for carbon fixation into sugars and carbon allocation into tissues forming stems, leaves and roots. For bioenergy crops, an assessment of the growth habit and life cycle of the crop is necessary in order to compare NUE of seed or oil crops to lignocellulosic energy. In addition, it is clear that NUE should be calculated from harvestable rather than total biomass (Weih et al., 2011). In general, NUE for bioenergy crops is not well studied or characterized, and most studies do not address integration of processes. Whereas annuals depend more on acquired nutrients for growth (Chapin et al., 1990), perennial crops have an advantage with traits such as rapid spring regrowth from existing carbon reserves and generally higher NUE (Jorgensen & Schelde, 2001). Lignocellulosic crops such as poplar, willow, Eucalyptus, and Miscanthus have higher NUE than traditional annual cereal crops in part due to differences in harvest time or multiple year rotations which allow higher rates of translocation of N to storage organs like stems

and roots (Jorgensen & Schelde, 2001). Ecological studies suggest that NUE is the product of mean retention time (MRT), defined as the length of time a unit of N is present in a population, which is representative of N carryover from annual to perennial plant parts (Berendse & Aerts, 1987; Aerts & Chapin, 2000; Weih et al., 2011). Thus, perennials may compensate for lower N acquisition capabilities by having higher N retention due to a lower total biomass turnover rate (Aerts & Chapin, 2000). A high NUE does not necessarily indicate that the system as a whole is more efficient (Jorgensen & Schelde, 2001). One of the criticisms leveled at bioenergy crops is an increased use of N fertilizers derived from fossil fuels and associated greenhouse gas (GHG) emissions (Scharlemann & Laurance, 2008; Erisman et al., 2010). Most of the major industrialized areas of the world, including the United States, European Union, and China have proposed increasing sustainable energy sources through the development of bioenergy crops. However, there have been few discussions over the environmental impacts of changes in the N cycle as a result of increasing biomass production. Thus, improvements in NUE of bioenergy crops will be crucial for mitigation of GHG associated with the production of biofuels (Erisman et al., 2010). NUE of perennial biofuel crops can be improved through a combination of optimizing soil, fertilizer and water interactions, as well as through improvement in traits associated with the physiology of N uptake and assimilation. Development of higher yield bioenergy crops with increased NUE and decreased or neutral soil and atmospheric N losses is critical in order to create a sustainable source of energy for increasing world energy consumption (Erisman et al., 2010).

3.1.2.3 Root architecture

Plants rely on roots and their dynamic architecture for water and nutrient uptake from soil. It is a dilemma, especially under nutrient restricted conditions, for plants to allocate their limited N resources to root growth for foraging of additional nutrients or to shoot development and reproductive structures. Therefore, it is important to understand the changes associated with root growth and development regulated by nutrients especially in the context of nitrogen. Roots have been shown to absorb various forms of N including inorganic nitrate ions and ammonium ions, and organic amino acids, with the help of membrane localized transporters (Nasholm et al., 2009; Masclaux-Daubresse et al., 2010). Nitrogen availability in soil can modify root architecture dynamically. Moreover, the type of N available can also influence root growth (Walch-Liu & Forde, 2008). High nitrate concentrations can reduce primary and lateral root growth, while low nitrate content can enhance outgrowth of laterals (Walch-Liu et al., 2006). Additionally, lateral root development was reduced in Arabidopsis plants grown in high sucrose to nitrate ratio (Malamy & Ryan, 2001). Even though high accumulation of nitrates can cause a decrease in root elongation, localized nitrate supply can induce the elongation of lateral roots. In Arabidopsis, within species variation was observed in root growth responses as an adaptive mechanism to N availability (Walch-Liu & Forde, 2008). The influence of N content on root growth has been attributed to NRT2.1, a nitrate transporter, although contradicting reports suggest that this protein could act positively or negatively in regulating lateral root growth (Kant et al., 2011). A recent study has revealed a role for the nitrate transporter NRT1.1 in modulating lateral root development under variable nitrate availabilities. This is accomplished by functioning as a plant hormone (auxin) transporter and by regulating auxin accumulation that is necessary for primordia development (Krouk et al., 2010). There are co-localized QTLs for root architectural traits and N uptake traits (Coque et al., 2008).

More studies are needed to dissect the complex interactions between N content regulation, root architectural modifications, and the genetic control of these structural and functional traits associated with nutrient acquisition.

N allocation is a key component related to growth, development, and yield in plants. The N management of plants varies across growth stages. In the early stage, developing shoots and roots act as a sink for N, with assimilated N being used for production of proteins required for structure as well as other regulatory functions (Hirel et al., 2007). At a later stage, roots and shoots serve as a source for N for developing reproductive and storage organs. N remobilization from senescing tissues to young and developing tissues occur at both stages of growth and reproduction (Masclaux-Daubresse et al., 2010). Additional cycling of N can occur through assimilatory and photorespiratory fluxes throughout the life cycle of plants (Hirel et al., 2007). Under high nutrient conditions and at later stages of plant development, root to shoot ratio is low (Garnett et al., 2009). In soils where leaching loss of nutrients are high, a root system with dynamic growth is relevant in N uptake, rather than having high root/shoot ratio (Garnett et al., 2009). Under low N conditions, there is a negative relation between root number and yield, possibly due to competition for limiting resources between shoot and root (Hirel et al., 2007). There is variation among species in the involvement of root architecture for N uptake before and after flowering. In some species such as maize, grain yield was correlated to root architecture when grown under low and high levels of N (Garnett et al., 2009). Additional regulation comes at the level of nitrate transport components during different stages of root and shoot development, which would directly regulate adaptive responses to various environmental conditions. Root growth and architecture, thus, are important in understanding N uptake efficiency under various soil conditions.

Improving NUE by altering root growth is an important aspect to maximize plant growth and yield. Various aspects of root architecture such as root length, density of lateral roots, age of roots, and root hairs can affect N uptake depending on environmental conditions and N availability. Additionally, mycorrhizal and arbuscular microbial associations in plants have also been shown to enhance N uptake (Hawkins et al., 2000; Parniske, 2008). The duration of N uptake is also relevant. Continuance of N uptake through flowering and early grain development was associated with increased NUE in maize (Worku et al., 2007). Deeper root systems are advantageous in soils where N resources diffuse deep down into the soil profile. Not only the total length, but the root length per volume (root length density) positively correlates with increased NUE, depending on the soil type and species of plants (Garnett et al., 2009). This is due to an increase in root surface area to acquire nutrients from soil, especially in acquiring ammonium ions that are less mobile in soils. However, this is not applicable in soils that have high nutrient content and/or have low leaching, as N levels are saturating and increased surface area due to root hairs is not beneficial (Garnett et al., 2009). A modeling study looking at the relation between N availability and root architecture has shown that the dependence on root morphology in N uptake occurs at low N concentration. Addition of root hairs to the model further reduced the limit of root morphology dependent N concentrations. Moreover, increasing root diameter had no effect on assimilation of nitrate and ammonium ions in the model (Robinson & Rorison, 1983). Within a root system, uptake rates of nitrate ions differ between young and older roots. The older roots could continue to uptake N, even though the rate of uptake might go down, possibly helping improve NUE (Garnett et al., 2009). In an inbred maize line, greater N acquisition was associated with a more responsive root system to low N, a larger and longer

root system, and a greater root/shoot ratio (Liu *et al.*, 2009). Proteolytic enzymes from root exudates can help in degrading proteins, which then can be taken up by plants (Garnett *et al.*, 2009). In parallel, certain factors could negatively affect NUE. Efflux of nitrate and ammonium ions from roots can decrease the net uptake, thereby reducing NUE. In addition, the down-regulation of high affinity N transporters when N is not limited reduces net uptake of N. Environmental factors, such as low light levels and low temperature, limit the net uptake of N (Glass, 2003). Understanding root traits that improve NUE could be used to select plants using breeding or genetic modification techniques for enhanced N utilization capacities.

3.1.3 Aquatic biofuel crops

Biofuels derived from aquatic microbial oxygenic photoautotrophs (AMOPs) including cyanobacteria, algae, and diatoms offer a number of environmental and economic benefits over terrestrial biofuel feedstocks. AMOPs are inherently more efficient solar collectors than terrestrial plants, use less or no land, can be converted to liquid fuels using simpler technologies than those required to break down cellulose, and offer secondary uses that fossil fuels do not provide (Dismukes et al., 2008). Algae in particular have great potential for the renewable production of several bioenergy carriers such as starches for bioalcohols and lipids for biodiesel (Beer et al., 2009). Compared with terrestrial biofuel feedstocks, algae have higher photosynthetic efficiencies for conversion of solar energy into fuels, higher productivities, use of otherwise nonproductive land, reuse and recovery of waste nutrients, less water consumption, use of saline or brackish waters, year-round production, daily harvesting, and reuse of CO2 from power-plant flue gas or similar sources (Schenk et al., 2008; Beer et al., 2009; Brune et al., 2009; Gouveia & Oliveira, 2009; Posten & Schaub, 2009). The oil yield from microalgae (20,000 to 80,000 liters per acre per year) is 7-31 times greater than the next best terrestrial crop, palm oil (Demirbas & Demirbas, 2011). Among the various microalgae (e.g., Chlorella vulgaris, Spirulina maxima, Nannochloropsis sp., Neochloris oleoabundans, Scenedesmus obliquus and Dunaliella tertiolecta) recently tested, Neochloris oleoabundans (fresh water microalga) and Nannochloropsis sp. (marine microalga) are suitable for biofuel production due to their high oil content (29.0% and 28.7%, respectively), with a substantial increase (50%) in oil quantity when grown under low nitrogen (Gouveia & Oliveira, 2009). The high productivity of algae suggests that much of the US transportation fuel needs could be met by algal biofuels at a production cost competitive with the cost of petroleum seen during the early part of 2008 (Pienkos & Darzins, 2009). One major limitation is that the current practice used to cultivate, harvest, and process algae for biofuels production is too expensive to make algal biofuel cost-competitive with fossil fuels (van Beilen, 2010).

Cyanobacteria are excellent organisms for biofuel production for a number of reasons: their genomes are relatively easy to manipulate; they are efficient at converting solar energy into biofuels; and they can be grown on non-arable land using photobioreactors (Rittmann, 2008; Liu & Curtiss, 2009; Kumar et al., 2011). An attractive feature of cyanobacteria as a candidate for biofuel-producing microbial systems is that they incorporate the favorable characteristics of both plants and prokaryotics. Unlike the generally utilized biofuel-producing microbes (e.g., Escherichia coli, Zymomonas mobilis, Saccharomyces cerevisiae, etc.) that have been exploited to make biofuels from glucose produced from polysaccharides through fermentation (Lu, 2010), cyanobacteria can absorb solar energy and fix carbon dioxide (thereby contributing to C sequestration) and are more efficient in converting solar energy and carbon dioxide into

useable substrates for biofuels as compared to terrestrial plants. Cyanobacterial cultures can have better water conservation than terrestrial plant feedstocks, and many cyanobacterial strains are tolerant of marine, brackish, or industrial waste waters, and might effectively utilize water resources that are not suitable for terrestrial crops (Ducat *et al.*, 2011). In general, compared to plants and eukaryotic microalgae, cyanobacteria are more amenable to genetic manipulation for installing biofuel-producing chemical pathways, as demonstrated by the successful reconstruction of metabolic network in *Synechocystis* sp. PCC 6803 (Knoop *et al.*, 2010; Lu, 2010). Cyanobacterial species have been engineered for the production of biofuels (e.g., alcohols, alkanes and hydrogen) (Ducat *et al.*, 2011) and have been tested as a feedstock for biodiesel production by simultaneous extraction and conversion of total lipids (Wahlen *et al.*, 2011). One limitation for biofuel production is that there is inadequate knowledge of cyanobacterial biology and genetic tools in cyanobacteria are less developed in comparison to traditional bioindustrial workhorse organisms, such as *E. coli* and yeast (Ducat *et al.*, 2011).

3.2 Genetic improvement of current bioenergy crops

For sustainable bioenergy production, the crop should be high yielding, fast growing, have low lignin content, and require relatively low energy inputs for its growth and harvest on nonprime agricultural land (Waclawovsky *et al.*, 2010). Genetic engineering can be used to improve bioenergy crops in various aspects such as reducing biomass recalcitrance, enhancing water and nitrogen use efficiency, increasing biofuel yield, and modifying properties of biodiesel. Efficient transformation systems are now available for some biofuel feedstock crops, such as *Camelina sativa* (Lu & Kang, 2008), *J. curcas* (Li *et al.*, 2008; Kumar *et al.*, 2010; Pan *et al.*, 2010), *Panicum virgatum* (Xi *et al.*, 2009), and *Populus* (Song *et al.*, 2006; Cseke *et al.*, 2007; Yang *et al.*, 2009; Yevtushenko & Misra, 2010), making genetic engineering feasible in these crops. Also, genetic diversity in natural or breeding populations has been exploited to develop superior lines for biofuel production. The successful examples of genetic improvement of bioenergy crops are listed in Table 1.

3.2.1 Genetic improvement of biofuel yield

Genes involved in cell wall biogenesis and organization are promising targets for genetic manipulation to overcome the biomass recalcitrance that limits biofuel yields from second generation feedstocks (Yang et al., 2011; Ye et al., 2011). Lignin is one of the most important factors determining cell wall recalcitrance (Simmons et al., 2010; Vanholme et al., 2010). Genetic reduction of lignin content could effectively overcome cell wall recalcitrance to bioconversion, as demonstrated in transgenic alfalfa with down-regulated lignin biosynthetic genes, such as cinnamate 4-hydroxylase (C4H), hydroxycinnamoyl CoA:shikimate hydroxycinnamoyl transferase (HCT), coumaroyl shikimate 3-hydroxylase (C3H), caffeic acid 3-O-methyltransferase (COMT), cinnamoyl CoA reductase (CCR) and cinnamyl alcohol dehydrogenase (CAD) (Chen & Dixon, 2007; Jackson et al., 2008). Switchgrass (Panicum virgatum L.) is a leading dedicated bioenergy feedstock in the United States and down-regulation of the switchgrass COMT gene decreases lignin content modestly, reduces the syringyl:guaiacyl lignin monomer ratio, and consequently increases the ethanol yield by up to 38%, using conventional biomass fermentation processes (Fu et al., 2011). Genetic engineering of biofuel crops with transcription factors involved in the regulation of the phenylpropanoid pathway is another efficient approach to modify lignin biosynthesis. For example, the maize (Zea mays) R2R3-MYB factor ZmMYB31 downregulates several genes involved in the synthesis of monolignols and transgenic Arabidopsis plants over-expressing ZmMYB31 show a significantly reduced lignin content with unaltered polymer composition, and consequently increased cell wall degradability of the transgenic plants (Fornale *et al.*, 2010). An alternative approach to address the lignin issue is to replace monolignols with compounds containing easily cleavable chemical linkages, such as ester and amide bonds, avoiding the undesirable developmental and structural phenotypes associated with the down-regulation of lignin biosynthetic enzymes in transgenic plants (Vega-Sanchez & Ronald, 2010). Inclusion of monolignol substitutes, such as feruloylquinic acid, methyl caffeate, or caffeoylquinic acid with normal monolignols could considerably suppress lignin formation and substantially improve cell wall hydrolysis and fermentation (Grabber *et al.*, 2010).

Besides lignin, hemicellulose (including xylan, glucuronoxylan, arabinoxylan, glucomannan, and xyloglucan) also contributes to plant cell wall recalcitrance (Vega-Sanchez & Ronald, 2010). It has been demonstrated that modification of hemicellulose could help overcome biomass recalcitrance. For example, loosening hemicellulose by over-expressing xyloglucanase and xylanase in transgenic poplar accelerates the enzymatic degradation of cellulose in wood (Kaida et al., 2009), and lowering hemicellulose in transgenic poplar by PoGT47C, a glycosyltransferase gene involved in glucuronoxylan under-expressing biosynthesis, reduced the recalcitrance of wood to cellulase digestion (Lee et al., 2009). As one of the most abundant polysaccharides on Earth, xylan will provide more than one third of the sugars for lignocellulosic biofuel production when using grass or hardwood feedstocks. Genetic mutations can be generated to remove branches from xylan and consequently simplify lignocellulosic biomass, requiring fewer enzymes for complete hydrolysis (Mortimer et al., 2010). Another possible approach for improving saccharification of plant biomass is to modify pectin in the cell wall. For example, reduction of de-methylesterified homogalacturonan (HGA) in both Arabidopsis and tobacco plants through the expression of a fungal polygalacturonase (PG) or an inhibitor of pectin methylesterase (PMEI) increased the efficiency of enzymatic saccharification (Lionetti et al., 2010).

Biodiesel is produced by the transesterification of triacylglycerol (TAG) to generate fatty acid methyl esters (FAMEs) (Vega-Sanchez & Ronald, 2010). Biodiesel yield can be improved by genetic manipulation of key genes in the TAG biosynthesis pathway. The final and the only committed step in the biosynthesis of TAG is catalyzed by diacylglycerol acyltransferase (DGAT) enzymes. DGAT is a target for genetic manipulation for enhancing TAG production. For example, expressing a codon-optimized version of a DGAT gene from the soil fungus Umbelopsis ramanniana in soybean resulted in 1.5% (by weight) increase in seed oil (Lardizabal et al., 2008). Furthermore, transcription factors that regulate the biosynthetic pathways at the transcriptional level can be utilized for increasing lipid production. For example, two soybean Dof-type transcription factor genes, GmDof4 and GmDof11, enhance lipid content in the seeds of transgenic Arabidopsis seeds, indicating that GmDof genes may augment the lipid content of soybean seeds by up-regulating genes that are associated with the biosynthesis of fatty acids (Wang et al., 2007). On the other hand, glycerol-3-phosphate supply limits oil accumulation in developing seeds and over-expression of a yeast gene encoding cytosolic glycerol-3-phosphate dehydrogenase (GPD1) under the control of a seed-specific promoter resulted in 40% increase in seed oil content in oil-seed rape (Brassica napus) (Vigeolas et al., 2007). Although TAG is mainly produced in the seeds of oil crop species, plants can also accumulate small amounts of TAG in the vegetative tissues such as leaves, and leaf TAG levels in the model plant Arabidopsis can be increased by up to 20 fold by blocking fatty acid breakdown (Slocombe et al., 2009), expanding the scope of biomass feedstock for biodiesel production. This new route to

biodiesel production is further demonstrated by the fact that transferring of an *Arabidopsis DGAT* gene into tobacco resulted in up to a 20-fold increase in TAG accumulation in tobacco leaves (Andrianov *et al.*, 2010). The full potential of *J. curcas* for biodiesel production is limited by the lack of high yielding varieties with high oil content, and recent research has been conducted to explore existing diversity for yield and oil content by direct selection, hybridization, and creation of diversity by mutation and biotechnological interventions (Divakara *et al.*, 2010).

Directing photosynthetic carbon partitioning from starch to TAG synthesis may represent a more effective strategy than direct manipulation of the lipid synthesis pathway to increase biodiesel production. For example, inactivation of ADP-glucose pyrophosphorylase in a *Chlamydomonas* starchless mutant led to a 10-fold increase in TAG (Li *et al.*, 2010). The model green alga *Chlamydomonas reinhardtii* accumulates triacylglycerols and forms lipid droplets during nitrogen deprivation, and suppression of the expression of the green algal specific major lipid droplet protein (MLDP) gene using an RNA interference approach led to increased lipid droplet size, but no change in TAG content or metabolism (Moellering & Benning, 2010). Oil harvesting is a major factor limiting the final yield of biodiesel generated from aquatic biomass. To address the harvesting problem in biodiesel production from liquid culture of algae and cyanobacteria, a controllable inducing lysis system, based on integration of bacteriophage-derived lysis genes, into the *Synechocystis* sp. PCC 6803 genome downstream of a nickel-inducible signal transduction system, can be utilized to facilitate extracting lipids for biofuel production and consequently eliminate the need for mechanical or chemical cell breakage and facilitate recovery of biofuel from cyanobacteria (Liu & Curtiss, 2009).

3.2.2 Genetic improvement of biofuel quality

As mentioned in Section 2.4, the physical properties of biofuels need to be improved to match the quality of fossil fuels. A lot of research efforts have been devoted to improve the quality of biodiesel. The polyunsaturated fatty acids linoleic acid (18:2) and alpha-linolenic acid (18:3) are major factors affecting the quality of plant oils for biofuels (Lu et al., 2009). Two approaches can be used to address the issue of biodiesel quality. The first approach is to reduce the levels of both saturated and polyunsaturated fatty acids while increasing the amount of monounsaturated fatty acids, such as oleate (C18:1) or palmitoleate (C16:1) (Durrett et al., 2008; Pinzi et al., 2009; Vega-Sanchez & Ronald, 2010). For example, simultaneous down-regulation of two embryo-specific genes in soybean, Delta-12 fatty acid desaturase FAD2-1 gene and the FatB gene encoding a palmitoyl-thioesterase, increased oleic acid levels to greater than 85% compared with less than 18% in wild-type, and lowered saturated fatty acids levels to less than 6% (Buhr et al., 2002). Phosphatidylcholine:diacylglycerol cholinephosphotransferase (PDCT), encoded by the Arabidopsis ROD1 gene, is an enzyme for the transfer of 18:1 into the membrane lipid phosphatidylcholine (PC) for desaturation and also for the reverse transfer of 18:2 and 18:3 into the TAG synthesis pathway; and mutation in ROD1 reduced 18:2 and 18:3 accumulation in seed TAG by 40% (Lu et al., 2009). The second approach is to produce biodiesel comprising medium-chain (C8 and C10) FAs. Currently, Cuphea is the only plant source found to produce high levels of medium-chain (C8 and C10) FAs (Fig. 3); and the properties of Cupea methyl esters (CuME) meet or exceed the current industrial standard of biodiesel (e.g., CuME displayed a cloud point of -9 to -10°C and a pour point in the range of -21 to -22°C) (Knothe et al., 2009). Understanding the molecular mechanism underlying the accumulation of medium-chain FAs in Cuphea and transferring this mechanism to other biomass feedstocks would have great potential for improving biodiesel quality.

Species	Gene	Biofuel type	References
Arabidopsis thaliana (Arabidopsis)	fungal polygalacturonase (PG)	Bioalcohol	(Lionetti et al., 2010)
Arabidopsis thaliana (Arabidopsis)	maize R2R3-MYB factor ZmMYB31	Bioalcohol	(Fornale et al., 2010)
Medicago sativa (Alfalfa)	cinnamate 4-hydroxylase (C4H)	Bioalcohol	(Chen & Dixon, 2007)
Medicago sativa (Alfalfa)	hydroxycinnamoyl CoA:shikimate hydroxycinnamoyl transferase (<i>HCT</i>)	Bioalcohol	(Chen & Dixon, 2007)
Medicago sativa (Alfalfa)	coumaroyl shikimate 3- hydroxylase (<i>C3H</i>)	Bioalcohol	(Chen & Dixon, 2007)
Medicago sativa (Alfalfa)	caffeic acid 3-O-methyltransferase (COMT)	Bioalcohol	(Chen & Dixon, 2007)
Medicago sativa (Alfalfa)	cinnamoyl CoA reductase (CCR)	Bioalcohol	(Jackson et al., 2008)
Medicago sativa (Alfalfa)	cinnamyl alcohol dehydrogenase (CAD)	Bioalcohol	(Jackson et al., 2008)
Panicum virgatum (Switchgrass)	caffeic acid O-methyltransferase (COMT)	Bioalcohol	(Fu et al., 2011)
Populus alba x tremula (Poplar)	PoGT47C glycosyltransferase	Bioalcohol	(Lee et al., 2009)
Populus (Poplar)	Xyloglucanase (AaXEG2) from Aspergillus	Bioalcohol	(Kaida et al., 2009)
Populus (Poplar)	xylanase (HvXYL1)	Bioalcohol	(Kaida et al., 2009)
Populus (Poplar)	Cellulase (AtCel1) from Arabidopsis	Bioalcohol	(Kaida et al., 2009)
Zea mays (Corn)	R2R3-MYB factor ZmMYB31	Bioalcohol	(Fornale et al., 2010)
Arabidopsis thaliana (Arabidopsis)	Dof-type transcription factor genes, <i>GmDof4</i> and <i>GmDof11</i> from soybean	Biodiesel	(Wang et al., 2007)
Arabidopsis thaliana (Arabidopsis)	ROD1 gene (mutation)	Biodiesel	(Lu et al., 2009)
Brassica napus (Oil-seed rape)	glycerol-3-phosphate dehydrogenase (<i>GPD1</i>) gene from yeast	Biodiesel	(Vigeolas et al., 2007)
Glycine max (Soybean)	Delta-12 fatty acid desaturase (<i>FAD2-1</i>) and <i>FatB</i> gene encoding a palmitoyl-thioesterase	Biodiesel	(Buhr et al., 2002)
Glycine max (Soybean)	Diacylglycerol acyltransferase (DGAT2A) gene from the soil fungus	Biodiesel	(Lardizabal <i>et al.</i> , 2008)
Nicotiana tabacum (Tobacco)	Diacylglycerol acyltransferase (DGAT) gene from Arabidopsis thaliana	Biodiesel	(Andrianov et al., 2010)
Chlamydomonas	ADP-glucose pyrophosphorylase	Biodiesel	(Li et al., 2010)
Chlamydomonas reinhardtii (green alga)	Major lipid droplet protein (MLDP)	Biodiesel	(Moellering & Benning, 2010)
Synechocystis sp. PCC 6803	Bacteriophage-derived lysis genes	Biodiesel	(Liu & Curtiss, 2009)

Table 1. Improvement of bioenergy crops using transgenic and mutational approaches.

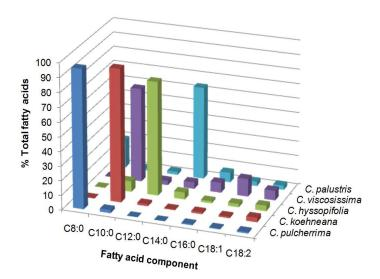


Fig. 3. Variation in fatty acid composition among some *Cuphea* species. Drawn with data from Dehesh (2001) and Knothe et al. (2009).

3.3 Improvement of microorganisms in biomass conversion

3.3.1 Metabolic improvement and genetic engineering of microorganisms for biofuel production

As mentioned in Section 2.3, the lack of efficient microorganisms to convert biomass into liquid fuels is a big challenge in biofuel production using non-food lignocellulosic feedstock which has the potential to meet most of the global transportation fuel needs in a sustainable manner. The desirable traits of microorganisms for biofuel production include high substrate utilization and processing capacities, fast and deregulated pathways for sugar transport, good tolerance to inhibitors and product, and high metabolic fluxes (Alper & Stephanopoulos, 2009). With beneficial traits for biofuel-related applications, some native microorganisms, such as Clostridium acetobutylicum for the ABE process, have become the unambiguous organisms of choice for biofuel production in industry (Inui et al., 2008; Alper & Stephanopoulos, 2009; Roberts et al., 2010). However, since the properties required for industrial processing are very different from the features evolved in the native biomes, the transformation from an innate capacity of environmental isolates into an industrially relevant performance can sometimes be strenuous (Alper & Stephanopoulos, 2009). For instance, the current mainstream process of bioethanol production makes use of the basic yeast S. cerevisiae. This model organism has a proven track record in industrial applications, has superior conversion yields of ethanol from glucose, can tolerate ethanol, and has been the organism of choice for hundreds of years in fermentations to produce wine and other spirits. However, native strains of S. cerevisiae have not been exposed to the high concentrations of sugars, aromatic components, and adverse conditions that typically arise in the industrial conversion of lignocellulose to ethanol (Alper & Stephanopoulos, 2009). The same situation exists in the production of butanol using C. acetobutylicum that converts acetyl-coA into a mixture of butonal, acetone, and ethanol, and has limited tolerance to the

produced solvents (Alper & Stephanopoulos, 2009; Mao et al., 2010). Despite the difficulties in the utilization of these native microorganisms, which are derived from environmental isolates, the innate capacity of these cells to use recalcitrant substrates is immense. With the advent of modern genetic tools and synthetic biology approaches, we are capable of harnessing the commonly used industrial microorganisms (e.g., E. coli and S. cerevisiae) for biofuel production (Alper & Stephanopoulos, 2009; Clomburg & Gonzalez, 2010; Sommer et al., 2010). Global transcription machinery engineering, in which transcription factors are adapted to industrial needs by creating mutant libraries and searching for dominant mutations, has proved successful, being able to enhance cellular traits in E. coli and yeast species (Liu et al., 2010). Recently, Atsumi et al. (2008) cloned the genes involved in an alternative butanol pathway into E. coli, endowing it with the ability to produce reasonable amounts of isobutanol and other alcohols, such as isopropanol. This application, gene transfer along with global transcription machinery engineering, offers the prospect of a desired combination of a high biofuel production and a genetically tractable host. The industrial application of several native and model microorganisms is described as follows.

3.3.2 Industrial application of several representative microorganisms

3.3.2.1 Yeast

As mentioned in the Introduction section, bioethanol is currently the most widely used liquid biofuel, with the global market dominated by Brazil and the United States. The Brazilian system is based on sucrose obtained from sugarcane, which can be converted to bioethanol directly by yeast species without enzymatic pre-treatment, allowing this system to produce an energy surplus estimated at about eightfold (Goldemberg, 2007; Robertson et al., 2008; Argueso et al., 2009). Yeast is a well-established fermenting microorganism in existing commercial-scale ethanol industries. PE-2 is one of the most widely adopted yeast strains for the sugarcane fermentation process, used in about 30% of Brazilian distilleries, generating roughly 10% of the world's bioethanol supply (Argueso et al., 2009). The generation and conversion of fermentable sugars from lignocellulosic materials to ethanol is strongly dependent on the feedstock pretreatment and strain selection (Lau & Dale, 2009). Fermentation of hydrolysates derived from pretreated lignocellulosic biomass is often preceded by washing, nutrient supplementation, and detoxification, which are very costly processes. Recently, a promising technology, known as consolidated bioprocessing (CBP), was developed for biofuel production from lignocellulosic biomass. It involves the use of a single microorganism to convert pretreated lignocellulosic biomass to ethanol by combining cellulase production, cellulose hydrolysis, and sugar fermentation into a single step (Linger et al., 2010; Wen et al., 2010). Although yeast is utilized to ferment sugars derived from cornstarch or sugarcane into ethanol, it cannot ferment the cellodextrins naturally released from lignocellulosic biomass by cellulases and requires multiple enzymes, including βglucosidases, to quantitatively produce fermentable glucose (Sun & Cheng, 2002; Galazka et al., 2010; Chundawat et al., 2011). Several promising yeast strains have been created, such as 424A(LNH-ST) that exhibits excellent co-fermentation of glucose and xylose (Lau & Dale, 2009). Contrary to yeast, cellulolytic fungi such as Neurospora crassa grow well on cellodextrins. Engineering of the N. crassa cellodextrin transport system into S. cerevisiae promotes efficient growth of this yeast on cellodextrins, and the engineered yeast strains

more rapidly convert cellulose to ethanol when compared with yeast lacking this system in simultaneous fermentation experiments (Galazka et al., 2010). An alternative engineering strategy to construct CBP-enabling yeast species is to endow S. cerevisiae with the ability to utilize cellulose by heterologously expressing a functional cellulase system (Wen et al., 2010). Nature has provided two ways of designing such yeast strains: noncomplexed cellulase systems and complexed cellulase systems (i.e., cellulosomes) (Wen et al., 2010; Chundawat et al., 2011). By mimicking the noncomplexed cellulase system, several groups successfully constructed cellulolytic S. cerevisiae strains that directly ferment amorphous cellulose to ethanol, although the titer and yield were relatively low (Fujita et al., 2004; Den Haan et al., 2007; Wen et al., 2010). Compared to the noncomplexed cellulase systems, the cellulosome could provide a "quantum leap" in the development of biofuel technology thanks to its highly ordered structural organization that enables enzyme proximity synergy and enzymesubstrate-microbe complex synergy (Bayer et al., 2007). To date, the trifunctional minicellulosomes have been successfully assembled in vivo in S. cerevisiae, and the resulting recombinant strain could simultaneously hydrolyze and ferment amorphous cellulose to ethanol, providing a relatively convenient engineering platform (Wen et al., 2010).

In the post-genomic era, the availability of rich genomic, proteomic, and metabolomic information provides a solid foundation for yeast strain improvement and engineering. In 1996, the *S. cerevisiae* laboratory strain S288c became the first eukaryote to have its genome completely sequenced (Bayer *et al.*, 2007; Argueso *et al.*, 2009). Since then, other haploid strains from diverse backgrounds have been sequenced (RM11-1a, YJM789, M22, YPS163, and AWRI1631; http://www.broad.mit.edu/), followed by a large-scale effort to determine the genome sequences of many others (Bayer *et al.*, 2007; Wei *et al.*, 2007; Doniger *et al.*, 2008; Argueso *et al.*, 2009). Extensive analyses have been conducted to examine the nucleotide sequence diversity between these strains and the results from these studies provide valuable insights for synthetic biology and artificial biology to create efficient and robust yeast strains.

3.3.2.2 Clostridium

C. thermocellum is a Gram-positive bacterium that is able to ferment cellulose to ethanol, acetic acid, lactic acid, formic acid, hydrogen, and CO2. As mentioned earlier, C. thermocellum is naturally capable of producing butanol. Biobutanol is an attractive fuel as it possesses better energy properties than ethanol, including higher energy content per volume, lower water absorption, and better blending ability. Additionally, C. thermocellum appears to be a cellulose-utilizing specialist (Freier et al., 1988; Demain et al., 2005; Tripathi et al., 2010) and produces cellulosomes, a multienzyme cellulose-solubilizing complex (Bayer et al., 1985; Bayer et al., 2004; Gold & Martin, 2007; Tripathi et al., 2010). Because of the exemplary capacity of C. thermocellum to convert cellulosic biomass without the addition of purified cellulose or hemicellulase enzymes, the CBP platform using C. thermocellum provides a promising means for low-cost production of renewable biofuels. Metabolic engineering is required in order to increase the yield of ethanol or other desired products and decrease the rate of mixed-product fermentations carried out by wild type C. thermocellum. Unfortunately, reliable genetic tractability has been elusive for Clostridium species, in terms of transformation efficiency and screenable genetic marker development (Tripathi et al., 2010). The transformation protocol remains complex and cumbersome in Clostridium species, such as C. acetobutylicum, C. perfringens, C. septicum, and C. thermocellum, and the efficiency does not compare with that of typical model organisms. When it comes to the selectable or screenable phenotypes, comprehensive work has been carried out with genetically tractable model organisms, such as *E. coli*, but not in *Clostridium*. Several studies have been performed to transfer these selectable markers into *Clostridium* species. One prominent system transferred to *Clostridium* involves the genes encoding the enzyme orotidine 5-phosphate decarboxylase (PyrF) (Boeke *et al.*, 1984; Haas *et al.*, 1990; Tripathi *et al.*, 2010). Many more studies are being undertaken to develop more efficient genetic improvement and engineering approaches for *Clostridium* species.

3.3.2.3 Zymomonas mobilis

Gram-negative fermentative bacterium Z. mobilis has been studied for its exceptionally high ethanol production rate and tolerance to the toxicity of the final product and has become a particularly attractive microbial candidate for the CBP platforms (Skotnicki et al., 1983; Linger et al., 2010). Z. mobilis is capable of fermenting sugars at low pH and has a naturally high tolerance to many inhibitory compounds existing in hydrolysates derived from lignocellulosic biomass (Zhang et al., 1995; Linger et al., 2010). Additionally, the native Entner-Doudoroff pathway in Z. mobilis allows it to reach the near-theoretical maximum ethanol yields during fermentation while achieving relatively low biomass formation (Swings & De Ley, 1977; Linger et al., 2010). To establish Z. mobilis as a CBP host, a necessary prerequisite is that Z. mobilis must have high levels of cellulolytic enzyme expression. However, achieving high-level expression of cellulases is not the only hurdle to overcome. It is imperative that these enzymes must be translocated to the extracellular space and contact the lignocellulosic substrate directly (Linger et al., 2010). The most obvious means to achieve this translocation is by harnessing the host's protein secretion apparatus. It has been reported that several Z. mobilis strains natively produce an endogenous activity against carboxymethyl cellulose and that this activity can be detected extracellularly, which can be adapted to secrete cellulolytic enzymes (Linger et al., 2010). All these results suggest that Z. mobilis may be adept at producing cellulases, and as this attribute is essential for an industrial application, Z. mobilis serves as an ideal candidate for CBP. To date, Z. mobilis has shown successful records in CBP and has been successfully engineered to ferment the pentose (C₅) sugars, xylose, and arabinose (Zhang et al., 1995; Deanda et al., 1996; Linger et al., 2010).

3.3.2.4 Trichoderma reesei

T. reesei (syn. Hypocrea jecorina) is a mesophilic soft-rot ascomycete fungus (Mandels & Reese, 1957; Martinez et al., 2008). This biomass-degrading fungus represents a paradigm for the production of bioethanol and a range of key biochemical building blocks, such as aspartic acid, glucaric acid, glutamic acid, glycerol, sorbitol, and hydroxybutyrolactone, because it naturally possesses enzymes that hydrolyze lignocellulosic polysaccharides (Martinez et al., 2008; Alper & Stephanopoulos, 2009). It has enjoyed a long history of safe use in industrial enzyme production and is currently widely used as a source of cellulases and hemicellulases for the hydrolysis of plant cell wall polysaccharides (Nevalainen et al., 1994; Martinez et al., 2008). Although genetic engineering techniques, gene knockout protocols, and DNA-mediated transformation systems have improved the performance of industrial T. reesei strains (Martinez et al., 2008), further studies are needed to expand its extraordinary potential for biofuel production.

3.4 Utilization of beneficial microorganisms to increase the yield of bioenergy crops

All plant-associated microenvironments, especially the rhizosphere, are colonized by the microbes in high abundance (Berg et al., 2005). Soil microorganisms including bacteria and

mycorrhizal fungi promote plant growth either directly by acting as biofertilizers, phytostimulators, rhizoremediators or indirectly as biocontrol agents. The controlled use of microbes has emerged as a promising solution for the sustainable production of agronomically important crops. This is important as the production of bioenergy feedstocks has the potential to place additional burden to already constrained natural resources such as land, water and nutrients. In this section we discuss how the partnerships between plants and their microbial associates can be used to bolster biomass production of bioenergy feedstocks in an environmentally-conscious fashion.

The population density of the bacteria in the plant rhizosphere is high, with estimates ranging from 105-107 CFU g-1 fresh weight of bacteria (Bais et al., 2006). Although rhizobacteria may be neutral or antagonistic to host plant growth and productivity, most (about two thirds) are reputed as beneficial (Furnkranz et al., 2009). This has been demonstrated in several studies with rhizobacteria. For example, different isolates of Methylobactrium have been shown to improve germination, growth and yield of sugarcane (Madhaiyan et al., 2005), and Enterobactor sp. 638 has been shown to have a pronounced influence on growth and development of poplar cuttings in marginal soils (van der Lelie et al., 2009). As described earlier (Section 2.1), one way of avoiding competition between food and bioenergy crops is to modify bioenergy feedstocks for growth on marginal lands. These marginal lands are comprised of soil that lack one or more essential nutrient, are water limited or are contaminated by pollutants such as heavy metals. Plant-associated bacteria can be used for the economic production of biofuels by enabling the cultivation of bioenergy crops on these otherwise unsuitable marginal lands. For example, several greenhouse and field studies have demonstrated the efficiency of non-nodule forming nitrogen fixing bacteria on different host plant species including sugarcane, soybean and rice (Boddey et al., 1995; Mano & Morisaki, 2008; Mishra et al., 2009). In switchgrass, inoculation of the seedlings by a consortium of different rhizosphere microbes increased N-uptake up to 6-fold (Brejda et al., 1998). In poplar and willow, there is a role for endophytes in fixing atmospheric nitrogen (Doty et al., 2009). Several genera of bacteria including Bacillus, Enterobactor, Pseudomonas and Azotobactor have been shown to mineralize or solubilize phosphate in the rhizosphere making it available to the plant (Vassilev et al., 2006 and references therein).

The ability by which plants acclimate and tolerate abiotic stress can be enhanced by their microbial associates. With plant-rhizobacteria interactions, for example, the bacteria produce compounds including phytohormones (e.g., auxin and ethylene), which in turn modulate plant growth and can improve host plant stress tolerance and fitness. The bacteria Azotobactor and Azospirillium were originally thought to improve host plant growth through fixed nitrogen, but additional studies have identified multiple mechanisms including the production of hormones such as Indole-3-acetic acid, Gibberellins, and cytokinins (Okon et al., 1998). Many root associated bacteria are known to produce auxin derivatives (e.g., indole-3-acetic acid) and such bacteria can modify root architecture, which in turn influences water and nutrient uptake (see Section 3.1.2). In poplar, inoculation of rooted cuttings with auxin-producing endophytic bacteria improved growth by up to 60% (Taghavi et al., 2009). Rhizobacteria also modulate ethylene levels in plants either through the auxin they produce or with the activity of bacterial 1-aminocyclopropane-1-carboxylate (ACC) deaminase. Bacteria possessing this enzyme can use ACC as an immediate precursor of ethylene, thereby reducing plant ethylene levels that leads to increased root growth. This is important given that ethylene plays a key role in stress signal transduction pathways. In addition to auxin, ethylene and gibberellin producing bacteria have been isolated from pine (Bent et al., 2001), rapeseed (Noel et al., 1996), lettuce (Noel et al., 1996), and soybean (Garcia de Salamone et al., 2001). Some of these bacteria stimulate plant growth by gibberellin biosynthesis (Gutierrez Manero et al., 2001). Although our current understanding of the role of soil bacteria in improving host plant abiotic stress tolerance is limited, a few studies have shown some promise with bioenergy feedstocks using this approach. One notable example is from Ye et al. (2005), where inoculation of Miscanthus with a consortium of soil bacterial enhanced tolerance to salinity.

Some bioenergy feedstocks such as poplar and willow have been used for remediation of groundwater and soil contaminants such as BTEX (benzene, toluene, ethylbenzene and the xylene isomers), TCE (trichloroethylene), and diesel. In poplar, selective enrichment of the *rhizospheric* and endophytic bacteria has been observed in the presence of the contaminants (Barac *et al.*, 2009). Use of recombinant bacteria modified to contain specific degradation pathways has emerged as a novel tool for growing plants on the contaminated soil (van der Lelie *et al.*, 2009). Inorganic pollutants such as heavy metals induce oxidative stress by enhancing ethylene production which in turn reduces biomass productivity (Arshad *et al.*, 2007). Inoculation of plants with bacteria harboring ACC deaminase can be used to enhance plant growth and improve metal tolerance. However, further experimentation is required to test this possibility.

In addition to their role in plant nutrition and rhizoremediation, management of plantmicrobe interactions can be used in low-cost integrated disease management strategies. Many soil bacteria produce anti-microbial compounds which prevent the growth of harmful soil born fungi. This strategy has shown some promise in bioenergy crops. For instance, in Eucalyptus, a strain of Pseudomonas fulva has been shown to reduce Cylindrocladium candelabrum growth by 33%, which causes mini-cutting rot in Eucalyptus and several other tree species. A study by Fucikovsky et al. (2006) has shown some promise for this approach in controlling bacterial infection of Agave, an emerging bioenergy feedstock plant. In addition to their anti-microbial activity, soil microbes and endophytes have also been used to activate plant defense systems against pathogens and herbivory. This phenomenon known as induced systemic resistance (ISR) is largely dependent on the ethylene and jasmonic acid signaling in the plant (van Loon, 2007). On the microbial side, several compounds secreted by the soil bacteria such as salicylic acid, Acyl homoserine lactones, acetoin, and 2,3-butanediol have been shown to induce ISR (Ryu et al., 2003; Shuhegge et al., 2006; van Loon, 2007). Interestingly, unlike other biocontrol associations ISR does not require an extensive colonization of the host plant (Kamilova et al., 2005). However, due to the complexity of the bacterial communities in the soil, a more comprehensive understanding of their genomes and secretomes is necessary before we further explore the use of soil bacteria as biocontrol agents.

The mycorrhizal symbiosis between soil fungi and plant roots represents the most widespread association between plants and microbes. Mycorrhizal symbioses are prevalent in all major terrestrial biomes (Smith *et al.*, 1997). Currently we face many global challenges to our energy supply (see Section 2), and soil functioning through plant-mycorrhiza interactions could play an important role in helping us address these challenges. Specifically, plant-mycorrhiza interactions may 1) enhance carbon sequestration in terrestrial ecosystems to stabilize the atmospheric CO₂ concentration, 2) increase the production of food and bioenergy crops by increasing nutrient availability, 3) remediate degraded, polluted or desertified soils, and 4) develop sustainable cropping systems aimed

at improving WUE and soil properties to minimize erosion, water pollution, and eutrophication (Schreiner *et al.*, 2003). All of these aspects make plant-mycorrhiza interactions an excellent approach for improving the sustainability of bioenergy feedstock productivity.

Mycorrhizal fungi are an important soil carbon sink and often constitute 20-30% of total soil microbial biomass (Leake et al., 2004). They can reduce soil carbon loss by immobilizing carbon in their mycelium, by extending root lifespan, and by improving carbon sequestration in soil aggregates (Langley et al., 2006; Rillig & Mummey, 2006). Bacteria and fungi play distinct roles because of their inherent stoichiometry, especially of C and N. The average C: N ratio in bacteria is about 4 and in fungi about 10, and fungi generally respire less, resulting in higher carbon use efficiency (CUE) relative to bacteria (Six et al., 2006). Recent studies, however, found considerable overlap in CUE-values of bacteria and fungi that is dependent on a number of factors including species and functional group identity, quantity and quality of substrates, and abiotic factors (Six et al., 2006). Mycorrhizal fungi may have higher CUE than saprophytic fungi and bacteria (Wallander et al., 2003). Furthermore, fungal mycelia are more recalcitrant in soil relative to bacteria. Mycelia are comprised of complex nutrient-poor carbon forms such as chitin and melanin, while bacterial membranes mainly consist of phospholipids that are quickly re-assimilated by soil biota. Although, the mechanisms of microbial contribution to soil organic carbon sequestration are poorly understood in situ, an overall increase in fungal-dominance is typically associated with high organic-matter content and low substrate quality, i.e. high C:N ratio (Bardgett, 2005; van der Heijden et al., 2008). The effect of mycorrhizal fungi on soil carbon sequestration may be highly specific to the combination of plant and symbiont species (Kiers & van der Heijden, 2006) and soil fertility (Allen et al., 2003). These underlying traits need further elucidation, yet it appears that across ecosystems, different types of mycorrhizal fungi prevail and are related to particular plant traits and growth limiting nutrients (Cornelissen et al., 2001; Read & Perez-Moreno, 2003).

So far, mycorrhizal application has shown a substantial increase in the yield properties such as aboveground biomass (Sramek *et al.*, 2000). Although no clear mechanism other than an improvement in the nutritional status has been proposed (Toussaint, 2007), beneficial fungus–plant interactions has shown enhancement in productivity of crops by synthesizing a number of active compounds such as alkaloids, oils, resins, tannins, natural rubber, gums, waxes, dyes, flavors and fragrances, pharmaceuticals, and pesticides (Rai *et al.*, 2001). For example, the suitable selection of host plant–fungus genotype led to an altered accumulation of essential oil levels in arbuscular mycorrhiza-colonized plants of *Mentha arvensis* (Freitas *et al.*, 2004) and sweet basil *Ocimum basilicum L.* (Copetta *et al.*, 2006; Copetta *et al.*, 2007; Toussaint, 2007).

Colonization with mycorrhizal fungi results in improvements in plant fitness and nutrition (Smith *et al.*, 1997). The network of extrametrical hyphae facilitate acquisition and transport of many ions to roots, particularly mobile ions such as P, N, K, S, Ca, and Zn. In addition, mycorrhizal fungi enhance the reabsorption of nutrients lost through root exudation and contribute to the soil fertility (Hamel, 2004; Rillig, 2004). A functional specialization is recognized according to the type of the mycorrhizal fungi, arbuscular mycorrhiza (AM) or ectomycorrhiza (EM). The most important function of AM for plant growth is increasing uptake of P. There has been strong evidence that supports the role of AM mycelia in mineralization and uptake of organic P (Tarafdar & Marschner, 1994; Koide & Kabir, 2000). The rapid linear extension rates and narrow diameters of AM hyphal networks along with

the wall-bound extracellular phosphatase enzymes (Joner et al., 2000) enable the enzymes to reach in soil pores that are otherwise inaccessible due to their small size and distance from the root. It is well established that many EM fungi are active producers of phytase and phosphatase enzymes (Leake & Read, 1997), and some can obtain both P and N from a range of organic sources, including partially decayed tree litter, pollen, and nematodes (Read & Perez-Moreno, 2003). In soil microcosms, between 35% and 40% of the total P content of partially decayed tree litter was removed by colonizing EM mycelium, with the majority of this P being mobilized from organic compounds. In the absence of EM mycelium, moist and non-sterile partially decayed tree litter releases inorganic P slowly (Bending & Read, 1995). It was reported that 15% of P and 12% of N supplied to trees in boreal forest ecosystems may come from EM derived associations (Read & Perez-Moreno, 2003). Furthermore, some EM fungi are toxic to fungal-feeding micro-arthropods such as collembola and significant amounts of N can be obtained by mycorrhizal fungi digesting of dead collembola (Klironomos & Hart, 2001). In addition, mycorrhizal fungi appear to be able to acquire P from a range of inorganic P sources, including some calcium and aluminium phosphates that have extremely low solubility (Yao et al., 2001), but it is not known whether the fungi are directly involved in their solubilization. Uptake of insoluble P sources by AM may be facilitated by P-solubilizing bacteria, and there may be mutualistic interactions between these two groups of organisms (Villegas & Fortin, 2001). EM mycelia have also been shown to obtain P from a range of sparingly soluble mineral sources such as aluminium phosphate (Cumming & Weinstein, 1990), and their production of organic chelators such as citric and oxalic acids, together with hydroxamate siderophores, are implicated in major mineral weathering processes and podsolization (van Breemen et al., 2000). These findings are of importance for biogeochemistry and processes of soil maturation. Besides their roles in P nutrition, both AM and EM fungi play a major role in the uptake of N by plants. Based on the studies of monoxenic fungal cultures, AM mycelium has been shown to have a role in the uptake of ammonium, nitrate, glycine, and glutamine. AM fungi increase decomposition and subsequent capture of inorganic N from complex organic materials such as plant litter (Hodge et al., 2001). These kinds of responses have been considered characteristic of EM but not AM fungi (Leake & Read, 1997). Furthermore, ectomycorrhizal fungi have high-affinity amino acid uptake systems (Wallenda et al., 2000) and highly developed proteolytic capabilities enabling them to directly access macromolecular N (Abuzinadah & Read, 1989). Although use of mycorrhizal fungi for improving crop production has been limited to medicine or food production, studies are ongoing to explore their roles in bioenergy production.

4. Conclusion and perspectives

Declining availability and political instability in the supply of fossil fuels have focused efforts on developing liquid biofuels to meet our ever-increasing energy requirements. However, a huge gap remains between biofuel production and future energy needs, as reflected by the fact that current biomass generated on agricultural lands cannot support sustainable biofuel production, and the physical properties of both bioethanol and biodiesel are less than ideal for application in transportation. In this chapter, we have described four major challenges in sustainable biofuel production and discussed biological innovations for solving these challenges. Currently, biofuels are commercially produced mostly from the so-called first generation bioenergy biomass (e.g., corn and soybean), and worldwide efforts

have been undertaken to realize the potential of next-generation bioenergy crops (e.g., switchgrass, *Populus*, Jatropha, and algae). With the availability of increasing numbers of sequenced plant genomes (http://www.phytozome.net/) across a large evolutionary space, a better understanding of the gene networks regulating the biological pathways relevant to biomass composition, productivity and resource use efficiency will be obtained. Such knowledge can subsequently be exploited to design effective strategies for the genetic improvement of bioenergy crops that will include overcoming the recalcitrance of lignocellulose to enzymatic saccharification.

CAM species such as *Agave* show considerable promise as a biofuel crop for the future due to their high water-use efficiency, tolerance to abiotic stress (e.g., drought and high temperatures), and potential for high biomass production on marginal lands (Borland *et al.*, 2009; Jaradat, 2010; Somerville *et al.*, 2010). Further research is needed to establish the relationship between CAM and nutrient uptake and assimilation in order to further enhance the significance of using *Agave* as a biofuel feedstock. Reported discrepancies on how the water-conserving CAM pathway impacts on the use and allocation of N need to be resolved in order to fully exploit the sustainable farming of *Agave* for biomass by reducing dependence on commercial nutrients, minimising the cost of production and diminishing environmental pollution.

The newly-developed synthetic biology (i.e., the ability to design and chemically synthesize genetic sequences imported into host cells) could expand our capacity to construct and improve pathway performance, enabling diversification of the biofuel-type molecules produced in standard model organisms (Alper & Stephanopoulos, 2009). For producing biofuels identical or similar to petroleum-derived transportation fuels, synthetic approaches have been used to engineer microbes to synthesize biofuels, such as butanol and fatty acidor isoprenoid-based fuels, which are nearly identical to gasoline and diesel (Ghim *et al.*, 2010). Furthermore, the recent introduction of artificial biology, fuelled by the capacity to synthesize large pieces of DNA, has made it possible to construct cellular systems *de novo* (Alper & Stephanopoulos, 2009; Biello & Harmon, 2010; Bornscheuer, 2010; Noskov *et al.*, 2011) and thus has created a new efficient strategy for sustainable production of biofuels with ideal quality and in commercial quantities.

A better understanding of the soil microorganisms and their interactions with the host plants in their ecosystem will ensure an opportunity for the use of bacteria and mycorrhizal fungi to enhance sustainable bioenergy crop production. Thus, in properly managed agricultural systems, microbial symbioses can act as biofertilizer, biocontrol agent, and soil improver, likely being one of the key solutions to the problems associated with sustainable biofuel production. Recent genome sequencing efforts for the plant-associated microbes have been increasing our knowledge about these organisms and the way they interact with the plants (Martin *et al.*, 2008; Taghavi *et al.*, 2009). We still need to find better ways to inoculate and identify suitable vectors for introducing these beneficial microbes in the plant ecosystem. The increasing amount of genomic data and the systems biology studies will help us find the most suitable consortia of microbes for inoculation in the coming years.

5. Acknowledgment

We would like to thank Wellington Muchero for thoughtful and insightful comments on the manuscript. This work was supported by the Laboratory Directed Research and Development Program of Oak Ridge National Laboratory, the BioEnergy Science Center,

and the Genomic Science Program, U.S. Department of Energy, Office of Science, Biological and Environmental Research. The BioEnergy Science Center is a U.S. Department of Energy Bioenergy Research Center supported by the Office of Biological and Environmental Research in the DOE Office of Science. Oak Ridge National Laboratory is managed by UT-Battelle, LLC for the U.S. Department of Energy under Contract Number DE-AC05-00OR22725.

6. References

- Abolle, A.; Kouakou L. & Planche H. (2009a). The viscosity of diesel oil and mixtures with straight vegetable oils: Palm, cabbage palm, cotton, groundnut, copra and sunflower. *Biomass Bioenerg*, Vol.33, No.9, pp. 1116-1121.
- Abolle, A.; Loukou K. & Henri P. (2009b). The density and cloud point of diesel oil mixtures with the straight vegetable oils (SVO): Palm, cabbage palm, cotton, groundnut, copra and sunflower. *Biomass Bioenerg*, Vol.33, No.12, pp. 1653-1659.
- Abramson, M.; Shoseyov O. & Shani Z. (2010). Plant cell wall reconstruction toward improved lignocellulosic production and processability. *Plant Sci*, Vol.178, No.2, pp. 61-72.
- Abuzinadah, R. A. & Read D. J. (1989). The role of proteins in the nitrogen nutrition of ectomycorrhizal plants IV. The utilization of peptides by birch *Betula pendula* Roth. Infected with different mycorrhizal fungi. *New Phytol*, Vol.112, pp. 55-60.
- Aerts, R. & Chapin F. S. (2000). The mineral nutrition of wild plants revisited: A reevaluation of processes and patterns. *Adv Ecol Res*, Vol.30, pp. 1-67.
- Agarwal, A. K. (2007). Biofuels (alcohols and biodiesel) applications as fuels for internal combustion engines. *Prog Energ Combust*, Vol.33, No.3, pp. 233-271.
- Allen, M. F.; Swenson W.; Querejeta J. I.; Egerton-Warburton L. M. & Treseder K. K. (2003). Ecology of mycorrhizae: a conceptual framework for complex interactions among plants and fungi. *Annu Rev Phytopathol*, Vol.41, pp. 271-303.
- Almodares, A. & Hadi M. R. (2009). Production of bioethanol from sweet sorghum: A review. *Afr J Agr Res*, Vol.4, No.9, pp. 772-780.
- Alper, H. & Stephanopoulos G. (2009). Engineering for biofuels: exploiting innate microbial capacity or importing biosynthetic potential? *Nat Rev Microbiol*, Vol.7, No.10, pp. 715-723.
- Andrianov, V.; Borisjuk N.; Pogrebnyak N.; Brinker A.; Dixon J.; Spitsin S.; Flynn J.; Matyszczuk P.; Andryszak K.; Laurelli M. et al. (2010). Tobacco as a production platform for biofuel: overexpression of *Arabidopsis DGAT* and *LEC2* genes increases accumulation and shifts the composition of lipids in green biomass. *Plant Biotechnol J.*, Vol.8, No.3, pp. 277-287.
- Argueso, J. L.; Carazzolle M. F.; Mieczkowski P. A.; Duarte F. M.; Netto O. V. C.; Missawa S. K.; Galzerani F.; Costa G. G. L.; Vidal R. O.; Noronha M. F. et al. (2009). Genome structure of a *Saccharomyces cerevisiae* strain widely used in bioethanol production. *Genome Res*, Vol.19, No.12, pp. 2258-2270.
- Arshad, M.; Saleem M. & Hussain S. (2007). Perspectives of bacterial ACC deaminase in phytoremediation. *Trends Biotechnol*, Vol.25, No.8, pp. 356-362.
- Asikainen, A. (2010). Availability of wood biomass for biorefining. *Cell Chem Technol*, Vol.44, No.4-6, pp. 111-115.

- Atsumi, S.; Cann A. F.; Connor M. R.; Shen C. R.; Smith K. M.; Brynildsen M. P.; Chou K. J. Y.; Hanai T. & Liao J. C. (2008). Metabolic engineering of *Escherichia coli* for 1-butanol production. *Metab Eng*, Vol.10, No.6, pp. 305-311.
- Austin, A. (2010a). Agave shows potential as biofuel feedstock. *Biomass magzine*, Vol.February.
- Austin, A. (2010b). Avant-garde Agave. Biomass magzine, Vol.May.
- Bais, H. P.; Weir T. L.; Perry L. G.; Gilroy S. & Vivanco J. M. (2006). The role of root exudates in rhizosphere interactions with plants and other organisms. *Annual Review of Plant Biology*, Vol.57, No.1, pp. 233-266.
- Balat, M. (2011). Production of bioethanol from lignocellulosic materials via the biochemical pathway: A review. *Energ Convers Manage*, Vol.52, No.2, pp. 858-875.
- Banerji, R.; Chowdhury A. R.; Misra G.; Sudarsanam G.; Verma S. C. & Srivastava G. S. (1985). Jatropha seed oils for energy. *Biomass*, Vol.8, No.4, pp. 277-282.
- Barac, T.; Weyens N.; Oeyen L.; Taghavi S.; van der Lelie D.; Dubin D.; Split M. & Vangronsveld J. (2009). Application of poplar and its associated microorganisms for the in situ remediation of a BTEX contaminated groundwater plume. *Int J Phytoremediation*, Vol.11, pp. 416-424.
- Bardgett, R. D. (2005). *The biology of soil: A community and ecosystem approach.* Oxford University Press, Oxford.
- Bayer, E. A.; Belaich J. P.; Shoham Y. & Lamed R. (2004). The cellulosomes: multienzyme machines for degradation of plant cell wall polysaccharides. *Annu Rev Microbiol*, Vol.58, pp. 521-554.
- Bayer, E. A.; Lamed R. & Himmel M. E. (2007). The potential of cellulases and cellulosomes for cellulosic waste management. *Curr Opin Biotechnol*, Vol.18, No.3, pp. 237-245.
- Bayer, E. A.; Setter E. & Lamed R. (1985). Organization and distribution of the cellulosome in *Clostridium thermocellum*. *J Bacteriol*, Vol.163, No.2, pp. 552-559.
- Beer, L. L.; Boyd E. S.; Peters J. W. & Posewitz M. C. (2009). Engineering algae for biohydrogen and biofuel production. *Curr Opin Biotech*, Vol.20, No.3, pp. 264-271.
- Bending, G. D. & Read D. J. (1995). The structure and function of the vegetative mycelium of ectomycorrhizal plants. V. The foraging behaviour of ectomycorrhizal mycelium and the translocation of nutrients from exploited litter. *New Phytol*, Vol.130, pp. 401-409.
- Bent, E.; Tuzun S.; Chanway C. P. & Enebak S. (2001). Alterations in plant growth and in root hormone levels of lodgepole pines inoculated with rhizobacteria. *Can J Microbiol*, Vol.47, No.9, pp. 793-800.
- Berendse, F. & Aerts R. (1987). Nitrogen use efficiency: a biological meaningful definition? *Functional Ecology*, Vol.1, pp. 293-296.
- Berg, G.; Eberl L. & Hartmann A. (2005). The rhizosphere as a reservoir for opportunistic human pathogenic bacteria. *Environ Microbiol*, Vol.71, pp. 4203-4213.
- Biello, D. & Harmon K. (2010). Tools for Life The ability to make cells with artificial genomes bodes well for basic biology. *Sci Am*, Vol.303, No.2, pp. 17-17.
- Boddey, R.; Oliveira O. C.; Urquiaga S.; Reis V.; Olivares F. L.; Baldani V. & Döbereiner J. (1995). Biological nitrogen fixation associated with sugar cane and rice: contributions and prospects for improvement. *Plant Soil*, Vol.174, No.1, pp. 195-209.

- Boeke, J. D.; LaCroute F. & Fink G. R. (1984). A positive selection for mutants lacking orotidine-5'-phosphate decarboxylase activity in yeast: 5-fluoro-orotic acid resistance. *Mol Gen Genet*, Vol.197, No.2, pp. 345-346.
- Borland, A. M.; Griffiths H.; Hartwell J. & Smith J. A. C. (2009). Exploiting the potential of plants with crassulacean acid metabolism for bioenergy production on marginal lands. *J Exp Bot*, Vol.60, No.10, pp. 2879-2896.
- Borland, A. M.; Hartwell J.; Jenkins G. I.; Wilkins M. B. & Nimmo H. G. (1999). Metabolite control overrides circadian regulation of phosphoenolpyruvate carboxylase kinase and CO₂ fixation in Crassulacean acid metabolism. *Plant Physiol*, Vol.121, No.3, pp. 889-896.
- Bornscheuer, U. T. (2010). The first artificial cell-a revolutionary step in synthetic biology? *Angew Chem Int Edit,* Vol.49, No.31, pp. 5228-5230.
- Brejda, J. J.; Moser L. E. & Vogel K. P. (1998). Evaluation of switchgrass rhizosphere microflora for enhancing seedling yield and nutrient uptake. Agron J, Vol.90, No.6, pp. 753-758.
- Brune, D. E.; Lundquist T. J. & Benemann J. R. (2009). Microalgal biomass for greenhouse gas reductions: Potential for replacement of fossil fuels and animal feeds. *Journal of Environmental Engineering*, Vol.135, No.11, pp. 1136-1144.
- Buhr, T.; Sato S.; Ebrahim F.; Xing A. Q.; Zhou Y.; Mathiesen M.; Schweiger B.; Kinney A.; Staswick P. & Clemente T. (2002). Ribozyme termination of RNA transcripts down-regulate seed fatty acid genes in transgenic soybean. *Plant J*, Vol.30, No.2, pp. 155-163
- Carvalho, C. R.; Clarindo W. R.; Praca M. M.; Araujo F. S. & Carels N. (2008). Genome size, base composition and karyotype of *Jatropha curcas* L., an important biofuel plant. *Plant Sci*, Vol.174, No.6, pp. 613-617.
- Chapin, F. S.; Schulze E. D. & Mooney H. A. (1990). The ecology and economics of storage in plants. *Annu Rev Ecol Syst*, Vol.21, pp. 423-447.
- Chen, F. & Dixon R. A. (2007). Lignin modification improves fermentable sugar yields for biofuel production. *Nat Biotechnol*, Vol.25, No.7, pp. 759-761.
- Chundawat, S. P. S.; Beckham G. T.; Himmel M. E. & Dale B. E. (2011). Deconstruction of lignocellulosic biomass to fuels and chemicals. *Annu Rev Chem Biomol Eng*, Vol.2, pp. 6.1-6.25.
- Clomburg, J. M. & Gonzalez R. (2010). Biofuel production in *Escherichia coli*: the role of metabolic engineering and synthetic biology. *Appl Microbiol Biot*, Vol.86, No.2, pp. 419-434
- Cooper, M. S.; Hardin W. R.; Petersen T. W. & Cattolico R. A. (2010). Visualizing "green oil" in live algal cells. *J Biosci Bioeng*, Vol.109, No.2, pp. 198-201.
- Copetta, A.; Lingua G.; Bardi L.; Masoero G. & Berta G. (2007). Influence of arbuscular mycorrhizal fungi on growth and essential oil composition in *Ocimum basilicum* var. Genovese. *Caryologia*, Vol.60, pp. 106-110.
- Copetta, A.; Lingua G. & Berta G. (2006). Effects of three AM fungi on growth, distribution of glandular hairs, and essential oil production in *Ocimum basilicum* L. var. Genovese. *Mycorrhiza*, Vol.16, pp. 485-494.
- Coque, M.; Martin A.; Veyrieras J. B.; Hirel B. & Gallais A. (2008). Genetic variation for N-remobilization and postsilking N-uptake in a set of maize recombinant inbred lines.

 3. QTL detection and coincidences. *Theor Appl Genet*, Vol.117, No.5, pp. 729-747.

- Cornelissen, J. H. C.; Aerts R.; Cerabolini B.; Werger M. J. A. & van der Heijden M. G. A. (2001). Carbon cycling traits of plant species are linked with mycorrhizal strategy. *Oecologia*, Vol.129, pp. 611-619.
- Costa, G. G. L.; Cardoso K. C.; Del Bem L. E. V.; Lima A. C.; Cunha M. A. S.; de Campos-Leite L.; Vicentini R.; Papes F.; Moreira R. C.; Yunes J. A. et al. (2010). Transcriptome analysis of the oil-rich seed of the bioenergy crop *Jatropha curcas* L. *BMC Genomics*, Vol.11, pp. 462.
- Courchesne, N. M. D.; Parisien A.; Wang B. & Lan C. Q. (2009). Enhancement of lipid production using biochemical, genetic and transcription factor engineering approaches. *J Biotechnol*, Vol.141, No.1-2, pp. 31-41.
- Crawford, N. M. & Forde B. G. (2002). Molecular and developmental biology of inorganic nitrogen nutrition. In *The Arabidopsis book*, (ed. EM Meyerowitz). American Society of Plant Biologists, Rockville, MD.
- Cseke, L. J.; Cseke S. B. & Podila G. K. (2007). High efficiency poplar transformation. *Plant Cell Rep*, Vol.26, No.9, pp. 1529-1538.
- Cumming, J. R. & Weinstein L. H. (1990). Utilization of AlPO4 as a phosphorus source by ectomycorrhizal *Pinus rigida*. *New Phyto*, Vol.116, pp. 99-106.
- Davis, S. C.; Dohleman F. G. & Long S. P. (2011). The global potential for Agave as a biofuel feedstock. *GCB Bioenergy*, Vol.3, No.1, pp. 68-78.
- de Fraiture, C.; Giordano M. & Liao Y. S. (2008). Biofuels and implications for agricultural water use: blue impacts of green energy. *Water Policy*, Vol.10, pp. 67-81.
- Deanda, K.; Zhang M.; Eddy C. & Picataggio S. (1996). Development of an arabinose-fermenting *Zymomonas mobilis* strain by metabolic pathway engineering. *Appl Environ Microbiol*, Vol.62, No.12, pp. 4465-4470.
- Dehesh, K. (2001). How can we genetically engineer oilseed crops to produce high levels of medium-chain fatty acids? *Eur J Lipid Sci Technol*, Vol.103, No.10, pp. 688-697.
- Demain, A. L.; Newcomb M. & Wu J. H. (2005). Cellulase, clostridia, and ethanol. *Microbiol Mol Biol Rev*, Vol.69, No.1, pp. 124-154.
- Demirbas, A. (2008). Biofuels sources, biofuel policy, biofuel economy and global biofuel projections. *Energ Convers Manage*, Vol.49, No.8, pp. 2106-2116.
- Demirbas, A. (2009). Biofuels securing the planet's future energy needs. *Energ Convers Manage*, Vol.50, No.9, pp. 2239-2249.
- Demirbas, A. (2010). Social, economic, environmental and policy aspects of biofuels. *Ener Educ Sci Tech-B*, Vol.2, No.1-2, pp. 75-109.
- Demirbas, A. & Demirbas M. F. (2011). Importance of algae oil as a source of biodiesel. *Energ Convers Manage*, Vol.52, No.1, pp. 163-170.
- Den Haan, R.; Rose S. H.; Lynd L. R. & van Zyl W. H. (2007). Hydrolysis and fermentation of amorphous cellulose by recombinant *Saccharomyces cerevisiae*. *Metab Eng*, Vol.9, No.1, pp. 87-94.
- Dismukes, G. C.; Carrieri D.; Bennette N.; Ananyev G. M. & Posewitz M. C. (2008). Aquatic phototrophs: efficient alternatives to land-based crops for biofuels. *Curr Opin Biotech*, Vol.19, No.3, pp. 235-240.
- Divakara, B. N.; Upadhyaya H. D.; Wani S. P. & Gowda C. L. L. (2010). Biology and genetic improvement of *Jatropha curcas* L.: A review. *Appl Energ*, Vol.87, No.3, pp. 732-742.

- Doniger, S. W.; Kim H. S.; Swain D.; Corcuera D.; Williams M.; Yang S. P. & Fay J. C. (2008). A catalog of neutral and deleterious polymorphism in yeast. *Plos Genetics*, Vol.4, No.8, pp. e1000183.
- Doty, S. L.; Oakley B.; Xin G.; Kang J. W.; Singleton G.; Khan Z.; Vajzovic A. & Staley J. T. (2009). Diazotrophic endophytes of native black cottonwood and willow. *Symbiosis*, Vol.47, No.1, pp. 23-33.
- Ducat, D. C.; Way J. C. & Silver P. A. (2011). Engineering cyanobacteria to generate high-value products. *Trends Biotechnol*, Vol.29, No.2, pp. 95-103.
- Durrett, T. P.; Benning C. & Ohlrogge J. (2008). Plant triacylglycerols as feedstocks for the production of biofuels. *Plant J*, Vol.54, No.4, pp. 593-607.
- Dyer, J. M.; Stymne S.; Green A. G. & Carlsson A. S. (2008). High-value oils from plants. *Plant J*, Vol.54, No.4, pp. 640-655.
- Erisman, J. W.; van Grinsven H.; Leip A.; Mosier A. & Bleeker A. (2010). Nitrogen and biofuels; an overview of the current state of knowledge. *Nutr Cycl Agroecosys*, Vol.86, No.2, pp. 211-223.
- Fornale, S.; Shi X. H.; Chai C. L.; Encina A.; Irar S.; Capellades M.; Fuguet E.; Torres J. L.; Rovira P.; Puigdomenech P. et al. (2010). ZmMYB31 directly represses maize lignin genes and redirects the phenylpropanoid metabolic flux. *Plant J*, Vol.64, No.4, pp. 633-644.
- Fortman, J. L.; Chhabra S.; Mukhopadhyay A.; Chou H.; Lee T. S.; Steen E. & Keasling J. D. (2008). Biofuel alternatives to ethanol: pumping the microbial well. *Trends Biotechnol*, Vol.26, No.7, pp. 375-381.
- Fraisier, V.; Gojon A.; Tillard P. & Daniel-Vedele F. (2000). Constitutive expression of a putative high-affinity nitrate transporter in *Nicotiana plumbaginifolia*: evidence for post-transcriptional regulation by a reduced nitrogen source. *Plant J*, Vol.23, No.4, pp. 489-496.
- Freier, D.; Mothershed C. P. & Wiegel J. (1988). Characterization of *Clostridium thermocellum* JW20. *Appl Environ Microbiol*, Vol.54, No.1, pp. 204-211.
- Freitas, M. S. M.; Martins M. A. & Vieira E. I. J. C. (2004). Yield and quality of essential oils of *Mentha arvensis* in response to inoculation with arbuscular mycorrhizal fungi. *Pesqui Agropecu Bras*, Vol.39, pp. 887-894.
- Fritsche, U. R.; Sims R. E. H. & Monti A. (2010). Direct and indirect land-use competition issues for energy crops and their sustainable production an overview. *Biofuel Bioprod Bior*, Vol.4, No.6, pp. 692-704.
- Fu, C.; Mielenz J. R.; Xiao X.; Ge Y.; Hamilton C. Y.; Rodriguez M., Jr.; Chen F.; Foston M.; Ragauskas A.; Bouton J. et al. (2011). Genetic manipulation of lignin reduces recalcitrance and improves ethanol production from switchgrass. *P Natl Acad Sci USA*, Vol.108, No.9, pp. 3803-3808.
- Fucikovsky, L. (2006). Antagonistic coccus type bacteria killing a coryneform type bacterium, the pathogen of *Agave tequilana*. *Proceedings of the 1st International Symposium on Biological Control of Bacterial Plant Diseases*, pp. 67.
- Fujita, Y.; Ito J.; Ueda M.; Fukuda H. & Kondo A. (2004). Synergistic saccharification, and direct fermentation to ethanol, of amorphous cellulose by use of an engineered yeast strain codisplaying three types of cellulolytic enzyme. *Appl Environ Microbiol*, Vol.70, No.2, pp. 1207-1212.

- Furnkranz, M.; Muller H. & Berg G. (2009). Characterization of plant growth promoting bacteria from crops in Bolivia. *J Plant Dis Protect*, Vol.116, No.4, pp. 149-155.
- Galazka, J. M.; Tian C. G.; Beeson W. T.; Martinez B.; Glass N. L. & Cate J. H. D. (2010). Cellodextrin transport in yeast for improved biofuel production. *Science*, Vol.330, No.6000, pp. 84-86.
- Garcia de Salamone, I. E.; Hynes R. K. & Nelson L. M. (2001). Cytokinin production by plant growth promoting rhizobacteria and selected mutants. *Can J Microbiol*, Vol.47, No.5, pp. 404-411.
- Garnett, T.; Conn V. & Kaiser B. N. (2009). Root based approaches to improving nitrogen use efficiency in plants. *Plant Cell Environ*, Vol.32, No.9, pp. 1272-1283.
- Gerbens-Leenes, W.; Hoekstra A. Y. & van der Meer T. H. (2009). The water footprint of bioenergy. *P Natl Acad Sci USA*, Vol.106, No.25, pp. 10219-10223.
- Ghim, C. M.; Kim T.; Mitchell R. J. & Lee S. K. (2010). Synthetic biology for biofuels: Building designer microbes from the scratch. *Biotechnol Bioproc E*, Vol.15, No.1, pp. 11-21
- Glass, A. D. M. (2003). Nitrogen use efficiency of crop plants: Physiological constraints upon nitrogen absorption. *Crit Rev Plant Sci*, Vol.22, No.5, pp. 453-470.
- Gold, N. D. & Martin V. J. (2007). Global view of the Clostridium thermocellum cellulosome revealed by quantitative proteomic analysis. J Bacteriol, Vol.189, No.19, pp. 6787-6795.
- Goldemberg, J. (2007). Ethanol for a sustainable energy future. *Science*, Vol.315, No.5813, pp. 808-810.
- Gonzalez-Garcia, S.; Moreira M. T. & Feijoo G. (2010). Comparative environmental performance of lignocellulosic ethanol from different feedstocks. *Renew Sust Energ Rev*, Vol.14, No.7, pp. 2077-2085.
- Good, A. G.; Shrawat A. K. & Muench D. G. (2004). Can less yield more? Is reducing nutrient input into the environment compatible with maintaining crop production? *Trends Plant Sci*, Vol.9, No.12, pp. 597-605.
- Gouveia, L. & Oliveira A. C. (2009). Microalgae as a raw material for biofuels production. *J Ind Microbiol Biot*, Vol.36, No.2, pp. 269-274.
- Grabber, J. H.; Schatz P. F.; Kim H.; Lu F. C. & Ralph J. (2010). Identifying new lignin bioengineering targets: 1. Monolignol-substitute impacts on lignin formation and cell wall fermentability. *BMC Plant Biol*, Vol.10, pp. 114.
- Gubitz, G. M.; Mittelbach M. & Trabi M. (1999). Exploitation of the tropical oil seed plant *Jatropha curcas* L. *Bioresource Technol*, Vol.67, No.1, pp. 73-82.
- Gutierrez Manero, F. J.; Ramos Solano B. & Probanza A. (2001). The plant growth promoting rhizobacteria *Bacillus pumilus* and *Bacillus licheniformis* produce high amounts of physiologically active gibberellins. *Physiologia Plantarum*, Vol.111, No.2, pp. 206-211.
- Haas, L. O.; Cregg J. M. & Gleeson M. A. (1990). Development of an integrative DNA transformation system for the yeast *Candida tropicalis*. *Journal of Bacteriology*, Vol.172, No.8, pp. 4571-4577.
- Hamel, C. (2004). Impact of arbuscular mycorrhiza fungi on N and P cycling in the root zone. *Canadian Journal of Soil Science*, Vol.84, No.4, pp. 383-395.

- Hawkins, H. J.; Johansen A. & George E. (2000). Uptake and transport of organic and inorganic nitrogen by arbuscular mycorrhizal fungi. *Plant Soil*, Vol.226, No.2, pp. 275-285.
- Hirel, B.; Le Gouis J.; Ney B. & Gallais A. (2007). The challenge of improving nitrogen use efficiency in crop plants: towards a more central role for genetic variability and quantitative genetics within integrated approaches. J Exp Bot, Vol.58, No.9, pp. 2369-2387.
- Hirel, B.; Martin A.; Lee J.; Kichey T.; Gerentes D.; Zivy M.; Tatout C.; Dubois F.; Balliau T.; Valot B. et al. (2006). Two cytosolic glutamine synthetase isoforms of maize are specifically involved in the control of grain production. *Plant Cell*, Vol.18, No.11, pp. 3252-3274.
- Hodge, A.; Campbell C. D. & Fitter A. H. (2001). An arbuscular mycorrhizal fungus accelerates decomposition and acquires nitrogen directly from organic material. *Nature (Lond)*, Vol.413, pp. 297-299.
- Holtum, J. A. M.; Smith J. A. C. & Neuhaus H. E. (2005). Intracellular transport and pathways of carbon flow in plants with crassulacean acid metabolism. *Funct Plant Biol*, Vol.32, No.5, pp. 429-449.
- Inui, M.; Suda M.; Kimura S.; Yasuda K.; Suzuki H.; Toda H.; Yamamoto S.; Okino S.; Suzuki N. & Yukawa H. (2008). Expression of *Clostridium acetobutylicum* butanol synthetic genes in *Escherichia coli*. *Appl Microbiol Biot*, Vol.77, No.6, pp. 1305-1316.
- Ishii, Y. & Takeuchi R. (1987). Transesterified curcas oil blends for farm diesel engines. *Transactions of the American Society of Agricultural Engineers*, Vol.30, No.3, pp. 605-609.
- Jackson, L. A.; Shadle G. L.; Zhou R.; Nakashima J.; Chen F. & Dixon R. A. (2008). Improving saccharification efficiency of alfalfa stems through modification of the terminal stages of monolignol biosynthesis. *Bioenerg Res*, Vol.1, No.3-4, pp. 180-192.
- Jaradat, A. A. (2010). Genetic resources of energy crops: Biological systems to combat climate change. *Aust J Crop Sci*, Vol.4, No.5, pp. 309-323.
- Joner, E. J.; van Aarle I. M. & Vosátka M. (2000). Phosphatase activity of extra-radical arbuscular mycorrhizal hyphae: a review. *Plant Soil*, Vol.226, pp. 199-210.
- Jones, N. & Miller J. H. (1991). *Jatropha curcas*: A multipurpose species for problematic sites. *Land Resources Series*, Vol.1, pp. 1–12
- Jorgensen, U. & Schelde K. (2001). Energy crop water and nutrient use efficiency. (ed. SRC IEA Bionenergy Task 17), pp. 1-36. International Energy Agency.
- Kaida, R.; Kaku T.; Baba K.; Oyadomari M.; Watanabe T.; Nishida K.; Kanaya T.; Shani Z.; Shoseyov O. & Hayashi T. (2009). Loosening xyloglucan accelerates the enzymatic degradation of cellulose in wood. *Mol Plant*, Vol.2, No.5, pp. 904-909.
- Kamilova, F.; Validov S.; Azarova T.; Mulders I. & Lugtenberg B. (2005). Enrichment for enhanced competitive plant root tip colonizers selects for a new class of biocontrol bacteria. *Environ Microbiol*, Vol.7, pp. 1809-1817.
- Kant, S.; Bi Y. M. & Rothstein S. J. (2011). Understanding plant response to nitrogen limitation for the improvement of crop nitrogen use efficiency. *J Exp Bot*, Vol.62, No.4, pp. 1499-1509.
- Kaushik, N.; Kumar K. & Kumar S. (2007). Potential of *Jatropha curcas* for biofuels. *J Biobased Mater Bio*, Vol.1, No.3, pp. 301-314.

- Kiers, E. T. & van der Heijden M. G. A. (2006). Mutualistic stability in the arbuscular mycorrhizal symbiosis: exploring hypotheses of evolutionary cooperation. *Ecology*, Vol.87, pp. 1627-1636.
- Klironomos, J. N. & Hart M. M. (2001). Animal nitrogen swap for plant carbon. *Nature*, Vol.410, pp. 651-652.
- Knoop, H.; Zilliges Y.; Lockau W. & Steuer R. (2010). The metabolic network of *Synechocystis* sp. PCC 6803: Systemic properties of autotrophic growth. *Plant Physiol*, Vol.154, No.1, pp. 410-422.
- Knothe, G.; Cermak S. C. & Evangelista R. L. (2009). *Cuphea* oil as source of biodiesel with improved fuel properties caused by high content of methyl decanoate. *Energ Fuel*, Vol.23, pp. 1743-1747.
- Koide, R. T. & Kabir Z. (2000). Extraradical hyphae of the mycorrhizal fungus *Glomus intraradices* can hydrolyse organic phosphate. *New PhytoL*, Vol.148, pp. 511-517.
- Krouk, G.; Lacombe B.; Bielach A.; Perrine-Walker F.; Malinska K.; Mounier E.; Hoyerova K.; Tillard P.; Leon S.; Ljung K. et al. (2010). Nitrate-regulated auxin transport by NRT1.1 defines a mechanism for nutrient sensing in plants. *Dev Cell*, Vol.18, No.6, pp. 927-937.
- Kumar, K.; Dasgupta C. N.; Nayak B.; Lindblad P. & Das D. (2011). Development of suitable photobioreactors for CO₂ sequestration addressing global warming using green algae and cyanobacteria. *Bioresource Technol*, Vol.102, No.8, pp. 4945-4953
- Kumar, M. & Gayen K. (2011). Developments in biobutanol production: New insights. *Appl Energ*, Vol.88, No.6, pp. 1999-2012
- Kumar, N.; Anand K. G. V.; Pamidimarri D. V. N. S.; Sarkar T.; Reddy M. P.; Radhakrishnan T.; Kaul T.; Reddy M. K. & Sopori S. K. (2010). Stable genetic transformation of *Jatropha curcas* via *Agrobacterium tumefaciens*-mediated gene transfer using leaf explants. *Ind Crop Prod*, Vol.32, No.1, pp. 41-47.
- Langley, J. A.; Chapman S. K. & Hungate B. A. (2006). Ectomycorrhizal colonization slows root decomposition: the postmortem fungal legacy. *Ecol Lett*, Vol.9, pp. 955-959.
- Lardizabal, K.; Effertz R.; Levering C.; Mai J.; Pedroso M. C.; Jury T.; Aasen E.; Gruys K. & Bennett K. (2008). Expression of *Umbelopsis ramanniana DGAT2A* in seed increases oil in soybean. *Plant Physiol*, Vol.148, No.1, pp. 89-96.
- Lau, M. W. & Dale B. E. (2009). Cellulosic ethanol production from AFEX-treated corn stover using *Saccharomyces cerevisiae* 424A(LNH-ST). *P Natl Acad Sci USA*, Vol.106, No.5, pp. 1368-1373.
- Leake, J.; Johnson D.; Donnelly D.; Muckle G.; Boddy L. & Read D. (2004). Networks of power and influence: the role of mycorrhizal mycelium in controlling plant communities and agroecosystem functioning. *Can J Bot*, Vol.82, pp. 1016-1045.
- Leake, J. R. & Read D. J. (1997). Mycorrhizal fungi in terrestrial habitats. Springer-Verlag, Heidelberg.
- Lee, C. H.; Teng Q.; Huang W. L.; Zhong R. Q. & Ye Z. H. (2009). Down-regulation of PoGT47C expression in poplar results in a reduced glucuronoxylan content and an increased wood digestibility by cellulase. *Plant Cell Physiol*, Vol.50, No.6, pp. 1075-1089.
- Lee, Y. & Voit E. O. (2010). Mathematical modeling of monolignol biosynthesis in *Populus* xylem. *Math Biosci*, Vol.228, No.1, pp. 78-89.

- Li, M. R.; Li H. Q.; Jiang H. W.; Pan X. P. & Wu G. J. (2008). Establishment of an *Agrobacteriuim*-mediated cotyledon disc transformation method for *Jatropha curcas*. *Plant Cell Tiss Org*, Vol.92, No.2, pp. 173-181.
- Li, Y. T.; Han D. X.; Hu G. R.; Dauvillee D.; Sommerfeld M.; Ball S. & Hua Q. (2010). *Chlamydomonas* starchless mutant defective in ADP-glucose pyrophosphorylase hyper-accumulates triacylglycerol. *Metab Eng*, Vol.12, No.4, pp. 387-391.
- Linger, J. G.; Adney W. S. & Darzins A. (2010). Heterologous expression and extracellular secretion of cellulolytic enzymes by *Zymomonas mobilis*. *Appl Environ Microb*, Vol.76, No.19, pp. 6360-6369.
- Lionetti, V.; Francocci F.; Ferrari S.; Volpi C.; Bellincampi D.; Galletti R.; D'Ovidio R.; De Lorenzo G. & Cervone F. (2010). Engineering the cell wall by reducing de-methylesterified homogalacturonan improves saccharification of plant tissues for bioconversion. *P Natl Acad Sci USA*, Vol.107, No.2, pp. 616-621.
- Lipson, D. & Nasholm T. (2001). The unexpected versatility of plants: organic nitrogen use and availability in terrestrial ecosystems. *Oecologia*, Vol.128, No.3, pp. 305-316.
- Liu, H. M.; Yan M.; Lai C. G.; Xu L. & Ouyang P. K. (2010). gTME for improved xylose fermentation of Saccharomyces cerevisiae. Appl Biochem Biotech, Vol.160, No.2, pp. 574-582.
- Liu, J. X.; Chen F. J.; Olokhnuud C.; Glass A. D. M.; Tong Y. P.; Zhang F. S. & Mi G. H. (2009). Root size and nitrogen-uptake activity in two maize (*Zea mays*) inbred lines differing in nitrogen-use efficiency. *Journal of Plant Nutrition and Soil Science*, Vol.172, No.2, pp. 230-236.
- Liu, T. G. & Khosla C. (2010). Genetic engineering of *Escherichia coli* for biofuel production. *Annu Rev Genet*, Vol.44, pp. 53-69.
- Liu, X. Y. & Curtiss R. (2009). Nickel-inducible lysis system in *Synechocystis* sp PCC 6803. *P Natl Acad Sci USA*, Vol.106, No.51, pp. 21550-21554.
- Lu, C. F. & Kang J. L. (2008). Generation of transgenic plants of a potential oilseed crop *Camelina sativa* by *Agrobacterium*-mediated transformation. *Plant Cell Rep*, Vol.27, No.2, pp. 273-278.
- Lu, C. F.; Xin Z. G.; Ren Z. H.; Miquel M. & Browse J. (2009). An enzyme regulating triacylglycerol composition is encoded by the ROD1 gene of Arabidopsis. P Natl Acad Sci USA, Vol.106, No.44, pp. 18837-18842.
- Lu, X. F. (2010). A perspective: Photosynthetic production of fatty acid-based biofuels in genetically engineered cyanobacteria. *Biotechnol Adv*, Vol.28, No.6, pp. 742-746.
- Madhaiyan, M.; Poonguzhali S.; Lee H. S.; Hari K.; Sundaram S. P. & Sa T. M. (2005). Pink-pigmented facultative methylotrophic bacteria accelerate germination, growth and yield of sugarcane clone. *Biology and Fertility of Soils*, Vol.41, No.5, pp. 350-358.
- Malamy, J. E. & Ryan K. S. (2001). Environmental regulation of lateral root initiation in *Arabidopsis. Plant Physiol*, Vol.127, No.3, pp. 899-909.
- Mandels, M. & Reese E. T. (1957). Induction of cellulase in *Trichoderma viride* as influenced by carbon sources and metals. *Journal of Bacteriology*, Vol.73, No.2, pp. 269-278.
- Mano, H. & Morisaki H. (2008). Endophytic bacteria in the rice plant. *Microbes Environ*, Vol.23, No.2, pp. 109-117.
- Mao, S. M.; Luo Y. A. M.; Zhang T. R.; Li J. S.; Bao G. A. H.; Zhu Y.; Chen Z. G.; Zhang Y. P.; Li Y. & Ma Y. H. (2010). Proteome reference map and comparative proteomic analysis between a wild type *Clostridium acetobutylicum* DSM 1731 and its mutant

- with enhanced butanol tolerance and butanol yield. *J Proteome Res,* Vol.9, No.6, pp. 3046-3061.
- Markevicius, A.; Katinas V.; Perednis E. & Tamasauskiene M. (2010). Trends and sustainability criteria of the production and use of liquid biofuels. *Renew Sust Energ Rev*, Vol.14, No.9, pp. 3226-3231.
- Marko, B.; Popp J. & Somogyi A. (2009). Sustainable land use for food, feed and biofuels. *Cereal Res Commun*, Vol.37, pp. 643-646.
- Martin, F.; Aerts A.; Ahren D.; Brun A.; Danchin E. G. J.; Duchaussoy F.; Gibon J.; Kohler A.; Lindquist E.; Pereda V. et al. (2008). The genome of *Laccaria bicolor* provides insights into mycorrhizal symbiosis. *Nature*, Vol.452, No.7183, pp. 88-U87.
- Martinez, D.; Berka R. M.; Henrissat B.; Saloheimo M.; Arvas M.; Baker S. E.; Chapman J.; Chertkov O.; Coutinho P. M.; Cullen D. et al. (2008). Genome sequencing and analysis of the biomass-degrading fungus *Trichoderma reesei* (syn. *Hypocrea jecorina*). *Nat Biotechnol*, Vol.26, No.5, pp. 553-560.
- Masclaux-Daubresse, C.; Daniel-Vedele F.; Dechorgnat J.; Chardon F.; Gaufichon L. & Suzuki A. (2010). Nitrogen uptake, assimilation and remobilization in plants: challenges for sustainable and productive agriculture. *Ann Bot-London*, Vol.105, No.7, pp. 1141-1157.
- Mishra, P.; Mishra S.; Selvakumar G.; Kundu S. & Gupta S. (2009). Enhanced soybean (*Glycine max* L.) plant growth and nodulation by *Bradyrhizobium japonicum-SB1* in presence of *Bacillus thuringiensis-*KR1. *Acta Agriculturae Scandinavica, B,* Vol.59, No.2, pp. 189-196.
- Moellering, E. R. & Benning C. (2010). RNA interference silencing of a major lipid droplet protein affects lipid droplet size in *Chlamydomonas reinhardtii*. *Eukaryot Cell*, Vol.9, No.1, pp. 97-106.
- Moll, R. H.; Kamprath E. J. & Jackson W. A. (1982). Analysis and interpretation of factors which contribute to efficiency of nitrogen-utilization. *Agron J.*, Vol.74, No.3, pp. 562-564.
- Mortimer, J. C.; Miles G. P.; Brown D. M.; Zhang Z. N.; Segura M. P.; Weimar T.; Yu X. L.; Seffen K. A.; Stephens E.; Turner S. R. et al. (2010). Absence of branches from xylan in *Arabidopsis* gux mutants reveals potential for simplification of lignocellulosic biomass. *P Natl Acad Sci USA*, Vol.107, No.40, pp. 17409-17414.
- Mussatto, S. I.; Dragone G.; Guimaraes P. M. R.; Silva J. P. A.; Carneiro L. M.; Roberto I. C.; Vicente A.; Domingues L. & Teixeira J. A. (2010). Technological trends, global market, and challenges of bio-ethanol production. *Biotechnol Adv*, Vol.28, No.6, pp. 817-830.
- Nasholm, T.; Kielland K. & Ganeteg U. (2009). Uptake of organic nitrogen by plants. *New Phytol*, Vol.182, No.1, pp. 31-48.
- Nevalainen, H.; Suominen P. & Taimisto K. (1994). On the safety of *Trichoderma reesei*. *J Biotechnol*, Vol.37, No.3, pp. 193-200.
- Noel, T.; Sheng C.; Yost C.; Pharis R. & Hynes M. (1996). *Rhizobium leguminosarum* as a plant growth-promoting rhizobacterium: direct growth promotion of canola and lettuce. *Can I Microbiol*, Vol.42, No.3, pp. 279-283.
- North, G. B.; Martre P. & Nobel P. S. (2004). Aquaporins account for variations in hydraulic conductance for metabolically active root regions of *Agave deserti* in wet, dry, and rewetted soil. *Plant Cell Environ*, Vol.27, No.2, pp. 219-228.


- Noskov, V. N.; Chuang R. Y.; Gibson D. G.; Leem S. H.; Larionov V. & Kouprina N. (2011). Isolation of circular yeast artificial chromosomes for synthetic biology and functional genomics studies. *Nature Protocols*, Vol.6, No.1, pp. 89-96.
- Okon, Y.; Bloemberg G. V. & Lugtenberg B. J. J. (1998). *Biotechnology of biofertilization and phytostimulation*. Marcel Dekker, Inc., New York.
- Pan, J. L.; Fu Q. T. & Xu Z. F. (2010). *Agrobacterium tumefaciens*-mediated transformation of biofuel plant *Jatropha curcas* using kanamycin selection. *Afr J Biotechnol*, Vol.9, No.39, pp. 6477-6481.
- Parniske, M. (2008). Arbuscular mycorrhiza: the mother of plant root endosymbioses. *Nat Rev Microbiol*, Vol.6, No.10, pp. 763-775.
- Pathak, R. R.; Ahmad A.; Lochab S. & Raghuram N. (2008). Molecular physiology of plant nitrogen use efficiency and biotechnological options for its enhancement. *Curr Sci India*, Vol.94, No.11, pp. 1394-1403.
- Payne, W. A. (2010). Are biofuels antithetic to long-term sustainability of soil and water resources? *Advances in Agronomy*, Vol.105, pp. 1-46.
- Peralta-Yahya, P. P. & Keasling J. D. (2010). Advanced biofuel production in microbes. *Biotechnol J*, Vol.5, No.2, pp. 147-162.
- Persson, J.; Gardestrom P. & Nasholm T. (2006). Uptake, metabolism and distribution of organic and inorganic nitrogen sources by *Pinus sylvestris*. *J Exp Bot*, Vol.57, No.11, pp. 2651-2659.
- Pfromm, P. H.; Amanor-Boadu V.; Nelson R.; Vadlani P. & Madl R. (2010). Bio-butanol vs. bio-ethanol: A technical and economic assessment for corn and switchgrass fermented by yeast or *Clostridium acetobutylicum*. *Biomass Bioenerg*, Vol.34, No.4, pp. 515-524.
- Pienkos, P. T. & Darzins A. (2009). The promise and challenges of microalgal-derived biofuels. *Biofuel Bioprod Bior*, Vol.3, No.4, pp. 431-440.
- Pinzi, S.; Garcia I. L.; Lopez-Gimenez F. J.; de Castro M. D. L.; Dorado G. & Dorado M. P. (2009). The ideal vegetable oil-based biodiesel composition: A review of social, economical and technical implications. *Energ Fuel*, Vol.23, pp. 2325-2341.
- Posten, C. & Schaub G. (2009). Microalgae and terrestrial biomass as source for fuels-A process view. *J Biotechnol*, Vol.142, No.1, pp. 64-69.
- Raghuram, N.; Pathak R. R.; Ahmad A. & Lochab S. (2008). Molecular physiology of plant nitrogen use efficiency and biotechnological options for its enhancement. *Curr Sci India*, Vol.94, No.11, pp. 1394-1403.
- Raghuwanshi, A. & Birch R. G. (2010). Genetic transformation of sweet sorghum. *Plant Cell Rep*, Vol.29, No.9, pp. 997-1005.
- Rai, M.; Acharya D.; Singh A. & Varma A. (2001). Positive growth responses of the medicinal plants *Spilanthes calva* and *Withania somnifera* to inoculation by *Piriformospora indica* in a field trial. *Mycorrhiza*, Vol.11, pp. 123-128.
- Read, D. J. & Perez-Moreno J. (2003). Mycorrhizas and nutrient cycling in ecosystems a journey towards relevance? *New Phytol*, Vol.157, pp. 475-492.
- Reijnders, L. (2009). Microalgal and terrestrial transport biofuels to displace fossil fuels. *Energies*, Vol.2, No.1, pp. 48-56.
- Rentsch, D.; Schmidt S. & Tegeder M. (2007). Transporters for uptake and allocation of organic nitrogen compounds in plants. *Febs Lett*, Vol.581, No.12, pp. 2281-2289.

- Rillig, M. C. (2004). Arbuscular mycorrhizae, glomalin, and soil aggregation. *Can J Soil Sci*, Vol.84, pp. 355-363.
- Rillig, M. C. & Mummey D. L. (2006). Mycorrhizas and soil structure. *New Phyto*, Vol.171, pp. 41-53.
- Rittmann, B. E. (2008). Opportunities for renewable bioenergy using microorganisms. *Biotechnol Bioeng*, Vol.100, No.2, pp. 203-212.
- Roberts, S. B.; Gowen C. M.; Brooks J. P. & Fong S. S. (2010). Genome-scale metabolic analysis of *Clostridium thermocellum* for bioethanol production. *BMC Syst Biol*, Vol.4, pp. 31.
- Robertson, G. P.; Dale V. H.; Doering O. C.; Hamburg S. P.; Melillo J. M.; Wander M. M.; Parton W. J.; Adler P. R.; Barney J. N.; Cruse R. M. et al. (2008). Agriculture. Sustainable biofuels redux. *Science*, Vol.322, No.5898, pp. 49-50.
- Robinson, D. & Rorison I. H. (1983). Relationships between root morphology and nitrogen availability in a recent theoretical-model describing nitrogen uptake from soil. *Plant Cell Environ*, Vol.6, No.8, pp. 641-647.
- Rosegrant, M. W.; Ringler C. & Zhu T. J. (2009). Water for agriculture: maintaining food security under growing scarcity. *Annu Rev Env Resour*, Vol.34, pp. 205-222.
- Ryu, C. M.; Farag M. A.; Hu C. H.; Reddy M. S.; Wei H. X.; Pare P. W. & Kloepper J. W. (2003). Bacterial volatiles promote growth in *Arabidopsis*. *P Natl Acad Sci USA*, Vol.100, No.8, pp. 4927-4932.
- Sahin, Y. (2011). Environmental impacts of biofuels. *Ener Educ Sci Tech-A*, Vol.26, No.2, pp. 129-142.
- Scharlemann, J. P. W. & Laurance W. F. (2008). Environmental science How green are biofuels? *Science*, Vol.319, No.5859, pp. 43-44.
- Schaub, G. & Vetter A. (2008). Biofuels for automobiles An overview. *Chem Eng Technol*, Vol.31, No.5, pp. 721-729.
- Schenk, P. M.; Thomas-Hall S. R.; Stephens E.; Marx U. C.; Mussgnug J. H.; Posten C.; Kruse O. & Hankamer B. (2008). Second generation biofuels: High-efficiency microalgae for biodiesel production. *Bioenerg Res*, Vol.1, No.1, pp. 20-43.
- Schmidt, S. & Stewart G. R. (1999). Glycine metabolism by plant roots and its occurrence in Australian plant communities. *Aust J Plant Physiol*, Vol.26, No.3, pp. 253-264.
- Schreiner, R. P.; Mihara K. L.; McDaniel K. L. & Benthlenfalvay G. J. (2003). Mycorrhizal fungi influence plant and soil functions and interactions. *Plant Soil*, Vol.188, pp. 199-209.
- Shah, S.; Sharma S. & Gupta M. N. (2004). Biodiesel preparation by lipase-catalyzed transesterification of *Jatropha* oil. *Energ Fuel*, Vol.18, No.1, pp. 154-159.
- Shuhegge, R.; Ihring A.; Gantner S.; Bahnweg G.; Knaooe C. & al. e. (2006). Induction of systemic resistance in tomato by N-acyl-L-homoserine lactone-producing rhizosphere bacteria. *Plant Cell Environ*, Vol.29, pp. 909-918.
- Simmons, B. A.; Logue D. & Ralph J. (2010). Advances in modifying lignin for enhanced biofuel production. *Curr Opin Plant Biol*, Vol.13, No.3, pp. 313-320.
- Simpson, J.; Martinez Hernandez A.; Jazmin Abraham Juarez M.; Delgado Sandoval S.; Sanchez Villarreal A. & Cortes R. (2011). Genomic resources and transcriptome mining in *Agave tequilana*. *GCB Bioenergy*, Vol.3, No.1, pp. 25-36.
- Singh, A.; Pant D.; Korres N. E.; Nizami A. S.; Prasad S. & Murphy J. D. (2010). Key issues in life cycle assessment of ethanol production from lignocellulosic biomass: Challenges and perspectives. *Bioresource Technol*, Vol.101, No.13, pp. 5003-5012.

- Six, J.; Frey S. D.; Thiet R. K. & Batten K. M. (2006). Bacterial and fungal contributions to carbon sequestration in agroecosystems. *Soil Sci Soc Am J*, Vol.70, pp. 555-569.
- Skotnicki, M. L.; Warr R. G.; Goodman A. E.; Lee K. J. & Rogers P. L. (1983). High-productivity alcohol fermentations using *Zymomonas mobilis*. *Biochem Soc Symp*, Vol.48, pp. 53-86.
- Slocombe, S. P.; Cornah J.; Pinfield-Wells H.; Soady K.; Zhang Q. Y.; Gilday A.; Dyer J. M. & Graham I. A. (2009). Oil accumulation in leaves directed by modification of fatty acid breakdown and lipid synthesis pathways. *Plant Biotechnol J*, Vol.7, No.7, pp. 694-703.
- Smith, S. E.; Read D. J. & Harley J. L. (1997). *Mycorrhizal symbiosis*. Academic Press, San Diego, Calif.
- Somerville, C.; Youngs H.; Taylor C.; Davis S. C. & Long S. P. (2010). Feedstocks for lignocellulosic biofuels. *Science*, Vol.329, No.5993, pp. 790-792.
- Sommer, M. O. A.; Church G. M. & Dantas G. (2010). A functional metagenomic approach for expanding the synthetic biology toolbox for biomass conversion. *Mol Syst Biol*, Vol.6, pp. 360.
- Song, J. Y.; Lu S. F.; Chen Z. Z.; Lourenco R. & Chiang V. L. (2006). Genetic transformation of *Populus trichocarpa* genotype Nisqually-1: A functional genomic tool for woody plants. *Plant Cell Physiol*, Vol.47, No.11, pp. 1582-1589.
- Sramek, F.; Dubsky M. & Vosa´tka M. (2000). Effect of arbuscular mycorrhizal fungi and *Trichoderma harzianum* on three species of balcony plants. *Plant Prod Sci*, Vol.46, pp. 127-131.
- Sun, Y. & Cheng J. (2002). Hydrolysis of lignocellulosic materials for ethanol production: a review. *Bioresour Technol*, Vol.83, No.1, pp. 1-11.
- Sunil, N.; Varaprasad K. S.; Sivaraj N.; Kumar T. S.; Abraham B. & Prasad R. B. N. (2008). Assessing *Jatropha curcas* L. germplasm *in-situ* A case study. *Biomass Bioenerg*, Vol.32, No.3, pp. 198-202.
- Swana, J.; Yang Y.; Behnam M. & Thompson R. (2011). An analysis of net energy production and feedstock availability for biobutanol and bioethanol. *Bioresource Technol*, Vol.102, No.2, pp. 2112-2117.
- Swings, J. & De Ley J. (1977). The biology of *Zymomonas*. Bacteriol Rev, Vol.41, No.1, pp. 1-46.
- Taghavi, S.; Garafola C.; Monchy S.; Newman L.; Hoffman A.; Weyens N.; Barac T.; Vangronsveld J. & Van Der Lelie D. (2009). Genome survey and characterization of endophytic bacteria exhibiting a beneficial effect on growth and development of poplar trees. *Appl Environ Microb*, Vol.75, No.3, pp. 748.
- Takeda, Y. (1982). Development study on *Jatropha curcas* (Sabu Dum) oil as a substitute for diesel engine oil in Thailand. *J Agr Assoc China*, No.120, pp. 1-8.
- Tarafdar, J. C. & Marschner H. (1994). Phosphatase activity in the rhizosphere and hyphosphere of VA mycorrhizal wheat supplied with inorganic and organic phosphorus. *Soil Biol Biochem*, Vol.26, pp. 387-395.
- Thornton, B. & Robinson D. (2005). Uptake and assimilation of nitrogen from solutions containing multiple N sources. *Plant Cell Environ*, Vol.28, No.6, pp. 813-821.
- Toussaint, J. P. (2007). Investigating physiological changes in the aerial parts of AM plants: what do we know and where should we be heading? *Mycorrhiza*, Vol.17, pp. 349-353.

- Tripathi, S. A.; Olson D. G.; Argyros D. A.; Miller B. B.; Barrett T. F.; Murphy D. M.; McCool J. D.; Warner A. K.; Rajgarhia V. B.; Lynd L. R. et al. (2010). Development of pyrF-based genetic system for targeted gene deletion in *Clostridium thermocellum* and creation of a pta mutant. *Appl Environ Microb*, Vol.76, No.19, pp. 6591-6599.
- van Beilen, J. B. (2010). Why microalgal biofuels won't save the internal combustion machine. *Biofuel Bioprod Bior*, Vol.4, No.1, pp. 41-52.
- van Breemen, N.; Lundström U. S. & Jongmans A. G. (2000). Do plants drive podzolization via rock-eating mycorrhizal fungi? *Geoderma*, Vol.94, pp. 163-171.
- van der Heijden, M. G. A.; Bardgett R. D. & van Straalen N. M. (2008). The unseen majority: soil microbes as drivers of plant diversity and productivity in terrestrial ecosystems. *Ecol Lett*, Vol.11, pp. 296-310.
- van der Lelie, D.; Taghavi S.; Monchy S.; Schwender J.; Miller L.; Ferrieri R.; Rogers A.; Wu X.; Zhu W. & Weyens N. (2009). Poplar and its bacterial endophytes: coexistence and harmony. *Crit Rev Plant Sci*, Vol.28, No.5, pp. 346-358.
- van Loon, L. C. (2007). Plant responses to plant growth-promoting bacteria. Eur J Plant Pathol, Vol.119, pp. 243-254.
- Vanholme, R.; Van Acker R. & Boerjan W. (2010). Potential of *Arabidopsis* systems biology to advance the biofuel field. *Trends Biotechnol*, Vol.28, No.11, pp. 543-547.
- Vassilev, N.; Vassileva M. & Nikolaeva I. (2006). Simultaneous P-solubilizing and biocontrol activity of microorganisms: potentials and future trends. *Appl Microbiol Biot*, Vol.71, No.2, pp. 137-144.
- Vega-Sanchez, M. E. & Ronald P. C. (2010). Genetic and biotechnological approaches for biofuel crop improvement. *Curr Opin Biotech*, Vol.21, No.2, pp. 218-224.
- Vigeolas, H.; Waldeck P.; Zank T. & Geigenberger P. (2007). Increasing seed oil content in oil-seed rape (*Brassica napus* L.) by over-expression of a yeast glycerol-3-phosphate dehydrogenase under the control of a seed-specific promoter. *Plant Biotechnol J*, Vol.5, No.3, pp. 431-441.
- Villegas, J. & Fortin J. A. (2001). Phosphorus solubilization and pH changes as a result of the interactions between soil bacteria and arbuscular mycorrhizal fungi on a medium containing NH4+ as nitrogen source. *Can J Bot*, Vol.79, pp. 865-870.
- Waclawovsky, A. J.; Sato P. M.; Lembke C. G.; Moore P. H. & Souza G. M. (2010). Sugarcane for bioenergy production: an assessment of yield and regulation of sucrose content. *Plant Biotechnol J*, Vol.8, No.3, pp. 263-276.
- Wahlen, B. D.; Willis R. M. & Seefeldt L. C. (2011). Biodiesel production by simultaneous extraction and conversion of total lipids from microalgae, cyanobacteria, and wild mixed-cultures. *Bioresource Technol*, Vol.102, No.3, pp. 2724-2730.
- Walch-Liu, P. & Forde B. G. (2008). Nitrate signalling mediated by the NRT1.1 nitrate transporter antagonises L-glutamate-induced changes in root architecture. *Plant J*, Vol.54, No.5, pp. 820-828.
- Walch-Liu, P.; Ivanov I. I.; Filleur S.; Gan Y. B.; Remans T. & Forde B. G. (2006). Nitrogen regulation of root branching. *Ann Bot-London*, Vol.97, No.5, pp. 875-881.
- Wallander, H.; Mahmood S.; Hagerberg D.; Johansson L. & Pallon J. (2003). Elemental composition of ectomycorrhizal mycelia identified by PCR-RFLP analysis and grown in contact with apatite or wood ash in forest soil. *FEMS Microbiol Ecol*, Vol.44, pp. 57-65.

- Wallenda, T.; Stober C.; Höbom L.; Schinkel H.; George E.; P. H. & Read D. J. (2000). *Nitrogen uptake processes in roots and mycorrhizas*. Springer-Verlag, Heidelberg.
- Wang, H. W.; Zhang B.; Hao Y. J.; Huang J.; Tian A. G.; Liao Y.; Zhang J. S. & Chen S. Y. (2007). The soybean Dof-type transcription factor genes, *GmDof4* and *GmDof11*, enhance lipid content in the seeds of transgenic *Arabidopsis* plants. *Plant J*, Vol.52, No.4, pp. 716-729.
- Wei, W.; McCusker J. H.; Hyman R. W.; Jones T.; Ning Y.; Cao Z.; Gu Z.; Bruno D.; Miranda M.; Nguyen M. et al. (2007). Genome sequencing and comparative analysis of *Saccharomyces cerevisiae* strain YJM789. *P Natl Acad Sci USA*, Vol.104, No.31, pp. 12825-12830.
- Weih, M.; Asplund L. & Bergkvist G. (2011). Assessment of nutrient use in annual and perennial crops: A functional concept for analyzing nitrogen use efficiency. *Plant Soil*, Vol.339, No.1-2, pp. 513-520.
- Wen, F.; Sun J. & Zhao H. M. (2010). Yeast surface display of trifunctional minicellulosomes for simultaneous saccharification and fermentation of cellulose to ethanol. *Appl Environ Microb*, Vol.76, No.4, pp. 1251-1260.
- Wild, B.; Wanek W.; Postl W. & Richter A. (2010). Contribution of carbon fixed by Rubisco and PEPC to phloem export in the Crassulacean acid metabolism plant *Kalanchoe daigremontiana*. *J Exp Bot*, Vol.61, No.5, pp. 1375-1383.
- Worku, M.; Banziger M.; Erley G. S. A.; Friesen D.; Diallo A. O. & Horst W. J. (2007). Nitrogen uptake and utilization in contrasting nitrogen efficient tropical maize hybrids. *Crop Sci*, Vol.47, No.2, pp. 519-528.
- Xi, Y. J.; Fu C. X.; Ge Y. X.; Nandakumar R.; Hisano H.; Bouton J. & Wang Z. Y. (2009). *Agrobacterium*-mediated transformation of switchgrass and inheritance of the transgenes. *Bioenerg Res*, Vol.2, No.4, pp. 275-283.
- Yang, X.; Kalluri U. C.; DiFazio S. P.; Wullschleger S. D.; Tschaplinski T. J.; Cheng Z. M. & Tuskan G. A. (2009). Poplar genomics: State of the science. *Crit Rev Plant Sci*, Vol.28, No.5, pp. 285-308.
- Yang, X.; Ye C.-y.; Bisaria A.; Tuskan G. A. & Kalluri U. C. (2011). Identification of candidate genes in *Populus* cell wall biosynthesis using text-mining, co-expression network and comparative genomics. *Plant Science* (doi:10.1016/j.plantsci.2011.01.020).
- Yao, Q.; Li X.; Feng G. & Christie P. (2001). Mobilization of sparingly soluble inorganic phosphates by the external mycelium of an arbuscular mycorrhizal fungus. *Plant Soil*, Vol.230, pp. 279-285.
- Ye, B.; Saito A. & Minamisawa K. (2005). Effect of inoculation with anaerobic nitrogen fixing consortium on salt tolerance of *Miscanthus sinensis*. *Soil Science & Plant Nutrition*, Vol.51, No.2, pp. 243-249.
- Ye, C.-Y.; Li T.; Tuskan G. A.; Tschaplinski T. J. & Yang X. (2011). Comparative analysis of GT14/GT14-like gene family in *Arabidopsis*, *Oryza*, *Populus*, *Sorghum* and *Vitis*. *Plant Science* (doi:10.1016/j.plantsci.2011.01.021).
- Yevtushenko, D. P. & Misra S. (2010). Efficient *Agrobacterium*-mediated transformation of commercial hybrid poplar *Populus nigra* L. x *P. maximowiczii* A. Henry. *Plant Cell Rep*, Vol.29, No.3, pp. 211-221.
- Zhang, M.; Eddy C.; Deanda K.; Finkelstein M. & Picataggio S. (1995). Metabolic engineering of a pentose metabolism pathway in ethanologenic *Zymomonas mobilis*. *Science*, Vol.267, No.5195, pp. 240-243.



Biofuel Production-Recent Developments and Prospects

Edited by Dr. Marco Aurelio Dos Santos Bernardes

ISBN 978-953-307-478-8
Hard cover, 596 pages
Publisher InTech
Published online 15, September, 2011
Published in print edition September, 2011

This book aspires to be a comprehensive summary of current biofuels issues and thereby contribute to the understanding of this important topic. Readers will find themes including biofuels development efforts, their implications for the food industry, current and future biofuels crops, the successful Brazilian ethanol program, insights of the first, second, third and fourth biofuel generations, advanced biofuel production techniques, related waste treatment, emissions and environmental impacts, water consumption, produced allergens and toxins. Additionally, the biofuel policy discussion is expected to be continuing in the foreseeable future and the reading of the biofuels features dealt with in this book, are recommended for anyone interested in understanding this diverse and developing theme.

How to reference

In order to correctly reference this scholarly work, feel free to copy and paste the following:

Xiaohan Yang, Ting Li, David Weston, Abhijit Karve, Jessy L. Labbe, Lee E. Gunter, Poornima Sukumar, Anne Borland, Jin-Gui Chen, Stan D. Wullschleger, Timothy J. Tschaplinski and Gerald A. Tuskan (2011). Innovative Biological Solutions to Challenges in Sustainable Biofuels Production, Biofuel Production-Recent Developments and Prospects, Dr. Marco Aurelio Dos Santos Bernardes (Ed.), ISBN: 978-953-307-478-8, InTech, Available from: http://www.intechopen.com/books/biofuel-production-recent-developments-and-prospects/innovative-biological-solutions-to-challenges-in-sustainable-biofuels-production

INTECH

open science | open minds

InTech Europe

University Campus STeP Ri Slavka Krautzeka 83/A 51000 Rijeka, Croatia Phone: +385 (51) 770 447

Fax: +385 (51) 686 166 www.intechopen.com

InTech China

Unit 405, Office Block, Hotel Equatorial Shanghai No.65, Yan An Road (West), Shanghai, 200040, China 中国上海市延安西路65号上海国际贵都大饭店办公楼405单元 Phone: +86-21-62489820

Fax: +86-21-62489821

© 2011 The Author(s). Licensee IntechOpen. This chapter is distributed under the terms of the <u>Creative Commons Attribution-NonCommercial-ShareAlike-3.0 License</u>, which permits use, distribution and reproduction for non-commercial purposes, provided the original is properly cited and derivative works building on this content are distributed under the same license.